

Capital Regional Hospital District > 2022 Final Budget Bylaw

Presentation to CRHD Board of Directors

Wednesday March 16, 2022

| | 2022 Final | 2021 Final |
|----------------|------------|------------|
| Requisition | 26.4 | 28.1 |
| Other | 7.5 | 8.0 |
| Total Revenue | \$33.9M | \$36.1M |
| Debt Servicing | 20.8 | 21.3 |
| Capital Grants | 3.0 | 4.3 |
| Other | 10.2 | 10.5 |
| Total Expenses | \$33.9M | \$36.1M |

| H/(L) \$ | H/(L) % | |
|----------|---------|--|
| (1.7) | (6.0) | |
| (0.5) | (6.3) | |
| (\$2.2M) | (6.0%) | |
| (0.5) | (2.3) | |
| (1.3) | (30.2) | |
| (0.3) | (2.9) | |
| (\$2.2M) | (6.0%) | |

Revenue

Reduction in requisition driven by expiring debt obligations, lower MCP surplus and lower transfers to reserves in 2022

Expense

- Debt servicing costs decreased as a result of maturing issuances exceeding new issuances
- Reduced capital grants due to higher NTP distributions in 2021
- Other expenses decrease primarily due to less transfers to reserve; in 2021 the RHFP reserve is the full \$10M CRHD commitment to the program





2022 CRHD Financial Plan Summary – Changes from Provisional

| | 2022 Final | 2022 Provisional |
|----------------|------------|---------------------|
| Requisition | 26.4 | 26.4 |
| Other | 7.5 | 7.4 |
| Total Revenue | \$33.9M | \$33.8M |
| Debt Servicing | 20.8 | 20.8 |
| Capital Grants | 3.0 | 3.0 |
| Other | 10.1 | 10.0 |
| Total Expenses | \$33.9M | \$33.8M |

| H/(L) \$ | H/(L) % |
|----------|---------|
| - | - |
| 0.1 | 1.4 |
| \$0.1M | 0.3% |
| - | - |
| - | - |
| 0.1 | 1.0 |
| \$0.1M | 0.3% |

Revenue

Other revenue increased due to additional reserve funding required for feasibility studies relating to the former Oak Bay Lodge site, partially offset by change in PILT

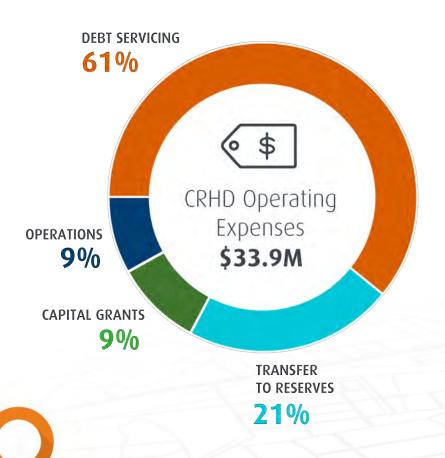
Expense

Increase in other expense is primarily due to revised estimates in feasibility studies for planning and schematic design work at the former Oak Bay Lodge site, and adjustment to transfers to Debt Management reserve

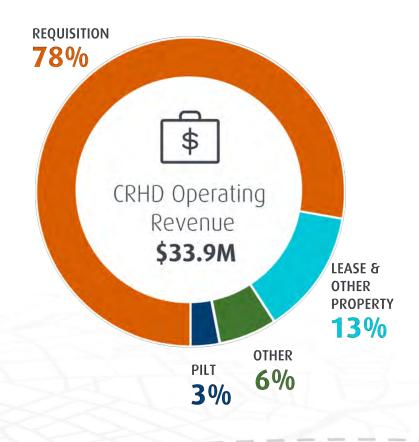




EXPENDITURES



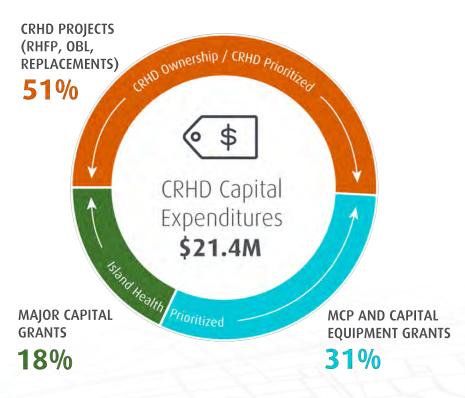
SOURCES OF REVENUE

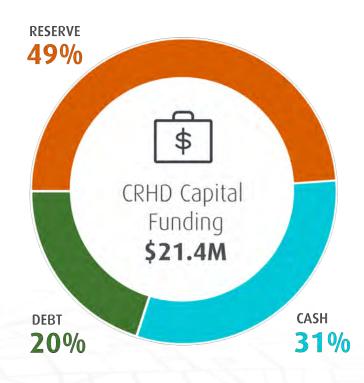




EXPENDITURES

SOURCES OF REVENUE









10-Year Requisition Forecast



