

#### **Capital Regional District**

625 Fisgard St., Victoria, BC V8W 1R7

# Notice of Meeting and Meeting Agenda Salt Spring Island Local Community Commission

Thursday, May 16, 2024

9:00 AM

SIMS Boardroom 124 Rainbow Road Salt Spring Island BC

MS Teams Link Click here

E. Rook (Chair), G. Holman (Vice Chair), G. Baker, B. Corno, B. Webster

The Capital Regional District strives to be a place where inclusion is paramount and all people are treated with dignity. We pledge to make our meetings a place where all feel welcome and respected.

- 1. Territorial Acknowledgement
- 2. Approval of Agenda
- 3. Adoption of Minutes

**3.1.** 24-500 Minutes of April 18, 2024 Salt Spring Island Local Community

Commission

**Recommendation:** That the minutes of the April 18, 2024 meeting be adopted as circulated.

Attachments: Minutes: April 18, 2024

- 4. Chair, Director, and Commissioner Reports
- 5. Presentations/Delegations

Delegations will have the option to participate electronically. Please complete the online application at www.crd.bc.ca/address for "Addressing the Salt Spring Island Local Community Commission" no later than 4:30 pm two days before the meeting and staff will respond with details.

Alternatively, you may email your comments on an agenda item to the Salt Spring Island Local Community Commission (LCC) at saltspring@crd.bc.ca.

- 5.1. Presentations
- 5.2. Delegations
- 6. Commission Business

6.1.	24-496	Spring 2024 Grant-In-Aid Salt Spring Island Application - April Intake

Recommendation: That the Salt Spring Island Local Community Commission recommends the Salt Spring

Island Electoral Area Director:

1. Approve the Grant-in-Aid applications to the applicants listed in Appendix B, in the

amount of \$46,167.54; and

2.

3. Not support the Grant-in-Aid applications listed in Appendix C, in the amount of

\$17,000.

Attachments: Report Staff: Spring 2024 Grant-In-Aid Salt Spring Island Application - April Intal

Appendix A: Spring 2024 Grant-In-Aid Application Summary

Appendix B: Spring 2024 Grant-In-Aid Application – Approval Recommended

Appendix C: Spring 2024 Grant-In-Aid Application – Not Recommend

Appendix D: GIA - Capital Bike

Appendix E: GIA - Salt Spring Literacy

Appendix F: GIA - Lady Minto Hospital Auxiliary Societ

Appendix G: GIA - Bandemonium Music Society

Appendix H: GIA - The Circle Salt Spring Education Society

Appendix I: GIA - Wagon Wheel Housing Society

Appendix J: GIA – Copper Kettle Community Partnership

Appendix K: GIA – Gulf Islands Community Radio Society

Appendix L: GIA - Transition Salt Spring Society (1)

Appendix M: GIA - Transition Salt Spring Society (2)

Appendix N: GIA - Salt Spring Abattoir

Appendix O: GIA - Salt Spring Island Farmland Trust Society

Appendix Q: GIA – Salt Spring Island Chamber of Commerce

Appendix P: GIA - Salt Spring and Southern Gulf Islands Community Services 5

Appendix R: Figure 1 – proposed Ganges Exchange right of way acquisition

Appendix S: Figure 2 – Priority Number 12 in the 2021 Transit Future Service re

**6.2.** SSI Local Community Commission Services External Grants 2024

**Recommendation:** There is no recommendation. This report is for information only.

<u>Attachments:</u> Staff Report: SSI Local Community Commission Services External Grants 2024

Appendix A: 2024 SSI LCC Services Grants Tracker

**Project** 

<u>Attachments:</u> Presentation: Housing NOW

6.3.	24-257	Housing Now HomeShare	Registry Project

Recommendation: The Salt Spring Island Local Community Commission approved a \$22,830 contract with

the Southern Gulf Islands Community Resource Centre for a Housing Now HomeShare

Registry for Salt Spring Island.

<u>Attachments:</u> Staff Report: Housing Now HomeShare Registry Project

Appendix A: Housing Now HomeShare Registry Project Work

6.4. 24-479 Salt Spring Island Parks and Recreation - 2024-2025 Fees and Charges

Recommendation: That the Salt Spring Island Local Community Commission recommends that the

Electoral Areas Committee and the Capital Regional District Board approve the Salt Spring Island Parks and Recreation 2024/2025 Fees and Charges as presented in

Appendix A.

Attachments: Staff Report: Salt Spring Island Parks and Recreation - 2024-2025 Fees and Ch

Appendix A: Proposed Changes for 2024-2025 Fees & Charges

**6.5.** <u>24-492</u> Bus Shelter Betterment Grant

**Recommendation:** Verbal Discussion

**6.6.** 24-456 2024 Rural Island Economic Partnership Forum - November 15-16,

2024

Recommendation: That the LCC approves funding of \$5,000 for the 2024 Rural Island Economic

Partnership Forum.

Attachments: Rural Islands Economic Partnership November 15-16 2024

**6.7.** 24-473 Transportation 2024-2028 Capital Plan and Reserve Balances

Recommendation: Verbal discussion

Attachments: 1.238B Community Transportation (SSI)-Capital Plan and reserve balances

**6.8.** 24-498 Chamber/Accommodations Group Round Table

Recommendation: Verbal Discussion

**6.9.** 24-499 Verbal Staff Updates

**Recommendation:** Staff will provide verbal updates for information on the following:

\* Audio Video Upgrade at SIMS\* Economic Development Bylaw\* Pool Building Envelope

\* LCC Strategic Planning Update

**Recommendation:** There is no recommendation. This is for information only.

Attachments: Project Reporting Dashboard No 14 2024

#### 7. Notice(s) of Motion

**7.1.** <u>24-501</u> Motion with Notice: Advocacy for Ganges Crosswalk Study (G. Baker)

**Recommendation:** [At the May 09, 2024 Salt Spring Local Community Commission meeting, the following

notice was read by Commissioner Baker into record to be discussed at the next

meeting:]

That the Chair write a letter to the Ministry of Transportation and Infrastructure (MoTI) asking them to support ICBC's offer to study our Ganges crosswalks, as recommended in the Ganges Active Transportation Network Plan. (This study will be fully-funded by ICBC. Additionally, ICBC will fund MoTI-approved crosswalk improvements identified by

this study.)

**7.2.** 24-502 Motion with Notice: Advocacy for Road Sweeping and Painting (G.

Baker)

Recommendation: [At the May 09, 2024 Salt Spring Local Community Commission meeting, the following

notice was read by Commissioner Baker into record to be discussed at the next

meeting:]

That the LCC write a letter to MLA Adam Olsen requesting he advocate for more MoTI funding in the 2025 budget for sweeping and line painting on the Southern Gulf Islands

and Salt Spring.

**7.3.** 24-503 Motion with Notice: Advocacy for Reflectors on Roadways (G. Baker)

Recommendation: [At the May 09, 2024 Salt Spring Local Community Commission meeting, the following

notice was read by Commissioner Baker into record to be discussed at the next

meeting:]

That the LCC contact ICBC and our local MoTI Area Manager to explore implementing an initiative to add 50 flexible reflectors on the curves of our narrow roads each year for

five years.

**7.4.** 24-504 Motion with Notice: Advocacy for Lowering Fulford-Ganges Speed

Limits (G. Baker)

Recommendation: [At the May 09, 2024 Salt Spring Local Community Commission meeting, the following

notice was read by Commissioner Baker into record to be discussed at the next

meeting:]

That possible advocacy regarding lowering our Fulford-Ganges speed limits be

discussed at the June 20,2024 LCC meeting.

#### 8. Adjournment

#### **Next Meeting:**

-Thursday, June 13, 2024, at 5:00PM in the Salt Spring Island Multi Space (SIMS) Boardroom, 124 Rainbow Road, Salt Spring Island, BC V8K 2V5



Minutes of the Regular Meeting of the Salt Spring Island Local Community Commission Held Thursday, April 18, 2024 at the Salt Spring Island Multi-Space (SIMS) 124 Rainbow Rd, Salt Spring Island, BC V8K 2K3

#### DRAFT

**Present: Commissioners:** G. Holman (Director), G. Baker, B. Webster,

**Staff:** K. Campbell, Senior Manager, Salt Spring Island Administration, D. Ovington Parks and Recreation Manager, Salt Spring Island Administration, M. Williamson, Committee Clerk, (Recorder)

**EP-** Electronic Participation

Regrets: Commissioners: E. Rook, B. Corno,

These minutes follow the order of the agenda although the sequence may have varied.

The meeting was called to order at 09:00 am.

#### 1. TERRITORIAL ACKNOWLEDGEMENT

Commissioner Baker provided a Territorial Acknowledgement.

#### 2. APPROVAL OF AGENDA

**MOVED** by Commissioner Baker, **SECONDED** by Commissioner Webster, That agenda for the April 18, 2024, meeting of the Local Community Commission be approved with the following amendments:

- -addition to agenda item 6.7. verbal updates of "External Grants Update", "Winter Overnight parking" and "Japanese Garden Society Story Corridor"
- -addition of agenda item 6.8. Invitation to Local Island Trust Commission to attend LCC Housing Workshop.
- -removal of agenda item 5.1.1. Janey Rowland; Housing Now, Re: Homeshare Registry Project

CARRIED

#### 3. ADOPTION OF MINUTES

#### 3.1. Minutes of March 21, 2024 Salt Spring Island Local Community Commission

**MOVED** by Commissioner Webster, **SECONDED** by Director Holman, That the minutes of the March 21, 2024 meeting be adopted with the following amendments:

-replace the word "Present:" with the word "Regrets:" after the words "EP- Electronic Participation" and before the words "Commissioners: G. Baker," -under item 4. second line the addition of the words "Regional Housing" after the

words "Alternative approval process for" and before the word "borrowing." -under item 4. fourth line the replace the word "discussion." With the word "meeting with Island Trust and North Salt Spring Waterworks." After the words "Salt Spring Island Watershed Protection Alliance" and before the words "- Tour of Heiwa Garden..."

**CARRIED** 

# 3.2. Minutes of March 21, 2024 Special Meeting Salt Spring Island Local Community Commission

**MOVED** by Commissioner Webster, **SECONDED** by Director Holman, That the minutes of the March 21, 2024 special meeting be adopted as circulated. **CARRIED** 

#### 4. CHAIR, DIRECTOR, AND COMMISSIONER REPORTS

Director Holman spoke of the following items:

- Class action law suit against oil companies
- Dragonfly housing project update
- Borrowing for CRD Regional Trail request
- Invasive plant drop off planning
- Island Trust coordination with local groups
- Salt Spring Harbour Authority attending future meeting
- Chamber of Commerce garbage bins at Visitor Centre

Commissioner Baker remarked regarding the Dragonfly housing project.

#### 5. DELEGATIONS/PRESENTATIONS

#### 5.1. Presentations

There were no presentations.

#### 5.2. Delegation

### 5.2.1. Delegations: James Squier; SSI Pickleball Associations; Re: Item 6.1. Salt Spring Island Portlock Park Site Master Plan

J. Squier spoke regarding item 6.1.

**MOVED** by Commissioner Webster, **SECONDED** by Commissioner Baker, That the rules of the Salt Spring Island Local Community Commission be suspended to allow members from the Salt Spring Pickleball to speak regarding agenda item 6.1. Salt Spring Island Portlock Park site Master Plan. **CARRIED** 

#### 6. COMMISSION BUSINESS

#### 6.1 Salt Spring Island Portlock Park Site Master Plan

**MOVED** by Commissioner Baker, **SECONDED** by Commissioner Webster, That the Salt Spring Island Local Community Commission approves

- 1. Additional milestones in the Portlock Park Site Master Plan Project Charter as presented.
- 2. Draft concept plans to conduct additional consultation as presented. **CARRIED**

#### 6.2. Salt Spring Island Park Maintenance and Bus Depot Yard

**MOVED** by Director Holman, **SECONDED** by Commissioner Baker, To consider staff recommendation first and depending on the outcome consider Commissioner Webster motions after.

#### **DEFEATED**

Opposed Baker, Holman, Webster

**MOVED** by Commissioner Webster, **SECONDED** by Commissioner Baker, That discussion by the Salt Spring Island Local Community Commission (LCC) regarding the potential future use of the Kanaka Road properties be deferred until after the LCC has reviewed all properties currently held by LCC services and request that staff bring information to one of the LCC's future meeting to enable a discussion of:

- All properties currently held by LCC services (location, size, current use, future plans)
- Any encumbrances that exist on the use and/or disposal of each property
- Options that would be available to the LCC should it decide to change the use of or dispose of one or more of these properties

#### CARRIED Opposed Holman

#### 6.3. Farmland Trust Grow Local Food Aggregation Fee for Service Contract

**MOVED** by Commissioner Baker, **SECONDED** by Commissioner Webster, The Salt Spring Island Local Community Commission approve a 2024 Grow Local Food Aggregation fee for service contract with the FLTS in the amount of \$20,000 for local food aggregation and coordination, educational programming, and BC Land Matching program with Young Agrarians.

#### CARRIED

#### 6.4. Housing Now HomeShare Registry Project

**MOVED** by Commissioner Baker **SECONDED** by Commissioner Webster, That consideration of the Agenda Item 6.4. be deferred to the May 16<sup>th</sup> Local Community Commission Meeting.

**CARRIED** 

#### 6.5. Project Tracker Quarterly No. 14, 2024

There is no recommendation. This is for information only.

**MOVED** by Director Holman, **SECONDED** by Commissioner Baker, That the staff prepare amendments to the Five-year Financial Plan to include completing right of way surveys and stakeholders' consultation as initial implementation of the Ganges Active Transportation Network Plan. **CARRIED** 

#### 6.6 Provincial Bill 35

Discussion ensued regarding Provincial Bill 35 on short term rentals.

#### 6.7. Staff Verbal Update

Staff provided verbal updates for information on the following:

- -Process for implementation of Bylaw 4605
- -Grant-in-Aid process and advertising update
- -External Grant Updates
- -Winter overnight parking
- -Japanese Garden Society Story Corridor

The Commission recessed at 12:03 pm.

The Commission reconvened at 12:33 pm

**MOVED** by Commissioner Webster, **SECONDED** by Commissioner Baker, That the meeting be extended past the 3-hour scheduled time. **CARRIED** 

#### 6.8. Invitation to Housing Workshop

#### 7. Correspondence

# 7.1 Letter Dated February 29, 2024 BC Housing re: Capital Regional District Update

Was received for information.

#### 8. Notice(s) of Motion

#### 8.1. Motion with Notice: Capacity for Capital Projects of LCC Services (B. Webster)

[At the March 21, 2024, Salt Spring Local Community Commission meeting, the following notice was read by Commissioner Webster into record to be discussed at the next meeting:]

**MOVED** by Commissioner Webster, **SECONDED** by Commissioner Baker, That the Salt Spring Island Local Community Commission (LCC) request that staff report on options for increasing the capacity of Salt Spring LCC services to undertake capital projects in areas such as transportation, liquid waste and others. **CARRIED** 

#### 9. Motion to Close the Meeting

#### 9.1. Motion to Close Meeting

**MOVED** by Commissioner Webster, **SECONDED** by Director Holman That the meeting be closed for negotiations under Section 90(1)(k) of the Community Charter. [1 item].

**CARRIED** 

The Salt Spring Island Local Community Commission moved to the closed session at 12:51pm.

The Salt Spring Island Local Community Commission rose from its closed session at 01:41pm without report.

#### 10. ADJOURNMENT

**MOVED** by Commissioner Webster, **SECONDED** by Commissioner Baker, That the Local Community Commission adjourn the meeting at 01:41pm. **CARRIED** 

CHAIR	
CENIOD MANACED	
SENIOR MANAGER	



## REPORT TO LOCAL COMMUNITY COMMISSION MEETING OF DAY, MAY 16, 2024

#### **SUBJECT** Spring 2024 Grant-In-Aid Salt Spring Island Application - April Intake

#### <u>ISSUE</u>

To review the Spring 2024 Grant-in-Aid application submissions for the Salt Spring Island Electoral Area.

#### **BACKGROUND**

The Supplementary Letters Patent for Grant-In-Aid (GIA) requires Capital Regional District (CRD) approval be obtained before any payments for GIA are made on behalf of one or more-member electoral areas to any organization deemed to be contributing to the general interests and advantage of the area.

This service covers the Electoral Areas (EA). Before exercising the powers described above, the Supplementary Letters Patent requires that the Salt Spring Island (SSI) Local Community Commission (LCC) obtain the written approval of the Director of each EA to the proposed GIA for such EA.

The current 2024 GIA budget is \$53,985. The Salt Spring Island 2024 Grant-in-Aid Application Summary (Appendix A) lists GIA application submissions received by the April 30, 2024, intake deadline. Insufficient funds exist to approve all applications, leaving a shortfall of \$9,182.24.

#### **ALTERNATIVES**

#### Alternative 1

That the Salt Spring Island Local Community Commission recommends the Salt Spring Island Electoral Area Director:

- 1. Approve the Grant-in-Aid applications to the applicants listed in Appendix B, in the amount of \$46,167.54; and
- 2. Not support the Grant-in-Aid applications listed in Appendix C, in the amount of \$17,000.

#### Alternative 2

That the Salt Spring Island Local Community Commission recommends the Salt Spring Island Electoral Area Director approve awarding Grant-in-Aid applications in Appendix B, as amended.

#### Alternative 3

That the Salt Spring Island Local Community Commission recommends the Salt Spring Island Electoral Area Director approve awarding to Grant-in-Aid applications in Appendix B and C, as amended.

Alternative 4

Refer the Grant-in-Aid applications back to staff for more information.

#### **FINANCIAL IMPLICATIONS**

#### Salt Spring and Southern Gulf Islands Community Services Society (SSICS)

The purpose of the application is to connect the 105 Kilner Road property connection to the Ganges Sewer system. SSICS purchased the property in 2020 and operates the emergency shelter and homeless services with funding from BC Housing. It would be incumbent upon SSICS to seek funding from other levels of government to convert the building into an emergency shelter. According to the GIA guidelines, the following factors shall be used by the Electoral Area Director in evaluating and prioritizing the Applications for Assistance under the *SLP*:

- The Electoral Area Director and Board do not intend Grants-in-Aid to replace the financial responsibilities of senior levels of government, other government agencies and affiliates.
- Groups, projects or services which fall under the funding jurisdiction of other levels of government, government agencies, affiliates and crown corporations.
- Whether or not all other funding opportunities, i.e., fundraising, grants from senior levels of government, etc. have been exhausted.

#### Salt Spring Island Chamber of Commerce

The purpose of the application is to build and replace the bus shelter adjacent to the Visitor Centre. Funding for bus shelters falls within the transit service. The Ganges Exchange bus shelter is owned by Mouat's Trading Company (MTC) and is located on private property, which is currently leased to the Chamber of Commerce. In 2022, MTC offered the CRD a statutory right of way to transfer the shelter bus to the CRD. At that time, the Transportation Commission declined to take responsibility for the Ganges Exchange. It is recommended that the CRD enter into a contract with the Chamber of Commerce to build a new bus shelter subject to MTC transferring the asset and land through a registered right-of-way agreement (see Appendix R). The CRD cannot provide funding for improvements to assets located on private property. The transit service can ensure sustainable funding for this key bus interchange for maintenance, accessibility, cleanliness, snow removal, curb painting, and expanding the location for two additional bays to accommodate increased peak service identified as a priority number 12 in the 2021 Transit Future Service review (Appendix S).

The Local Community Commission may consider entering into a contract with the Chamber of Commerce in the amount of \$5,000 to build a new bus shelter, subject to the property owner agreeing to transfer the bus shelter asset and land, including the sidewalk and adjacent landscape area from Purvis Lane to the northern property line of 105 Fulford Ganges Road, by way of a registered right-of-way agreement.

#### **RECOMMENDATION**

That the Salt Spring Island Local Community Commission recommends the Salt Spring Island Electoral Area Director:

- 1. Approve the Grant-in-Aid applications to the applicants listed in Appendix B, in the amount of \$46,167.54; and
- 2. Not support the Grant-in-Aid applications listed in Appendix C, in the amount of \$17,000.

Submitted by:	Karla Campbell, MBA, BPA, Senior Manager, Salt Spring Island Administration
Appendix A:	Spring 2024 Grant-In-Aid Application Summary
Appendix B:	Spring 2024 Grant-In-Aid Application – Approval Recommended
Appendix C:	Spring 2024 Grant-In-Aid Application – Not Recommend
Appendix D:	GIA – Capital Bike
Appendix E:	GIA – Salt Spring Literacy
Appendix F:	GIA – Lady Minto Hospital Auxiliary Society
Appendix G:	GIA – Bandemonium Music Society
Appendix H:	GIA – The Circle Salt Spring Education Society
Appendix I:	GIA – Wagon Wheel Housing Society
Appendix J:	GIA – Copper Kettle Community Partnership
Appendix K:	GIA – Gulf Islands Community Radio Society
Appendix L:	GIA – Transition Salt Spring Society (1)
Appendix M:	GIA – Transition Salt Spring Society (2)
Appendix N:	GIA – Salt Spring Abattoir
Appendix O:	GIA – Salt Spring Island Farmland Trust Society
Appendix P:	GIA – Salt Spring and Southern Gulf Islands Community Services Society
Appendix Q:	GIA – Salt Spring Island Chamber of Commerce
Appendix R:	Figure 1 – proposed Ganges Exchange right of way acquisition
Appendix S:	Figure 2 – Priority Number 12 in the 2021 Transit Future Service review.



#### Appendix A: Salt Spring Island 2024 Grant-In-Aid Application Summary

Applicant	Project Title	Requested Grant (\$)
Capital Bike	Bike Education on SSI	3,150.00
Salt Spring Literacy	Change door to glass panel and purchase space heaters	997.54
Lady Minto Hospital Auxiliary Society	Surveillance/Security system in the Lady Minto Thrift Shop	5,000.00
Bandemonium Music Society	Workshop and year-end concert	2,750.00
The Circle Salt Spring Education Society	Training Google Workspace	3,000.00
Wagon Wheel Housing Society	Equipment - Washer and Dryer	2,500.00
Copper Kettle Community Partnership	Country Grocer Gift Cards	5,000.00
Gulf Islands Community Radio Society	Emergency Response Obligations	2,770.00
Transition Salt Spring Society	Two days public collection for chipping and invasive plants	3,000.00
Transition Salt Spring Society	Organize a pilot roadside pickup and chipping of woody debris	3,000.00
Salt Spring Abattoir	Refurbishment of the Ecoflow Septic system	5,000.00
Salt Spring Island Farmland Trust Society	SSI Indigenous Peoples Weekend event June 21-23	5,000.00
Salish Sea Inter-Island Transportation Society	Support for the Tours des Isles	5,000.00
Salt Spring and Southern Gulf Islands Community Services Society	Sewer Line Connection for the Emergency Shelter	12,000.00
Salt Spring Island Chamber of Commerce	Build a Replacement Bus Shelter at the Ganges Visitor Centre	5,000.00
	Spring 2024 GIA Intake Total	\$63,167.54



#### Appendix B: Spring 2024 Grant-In-Aid Application – Approval Recommended

Applicant	Project Title	Requested Grant (\$)
Capital Bike	Bike Education on SSI	3,150.00
Salt Spring Literacy	Change door to glass panel and purchase space heaters	997.54
Lady Minto Hospital Auxiliary Society	Surveillance/Security system in the Lady Minto Thrift Shop	5,000.00
Bandemonium Music Society	Workshop and year-end concert.	2,750.00
The Circle Salt Spring Education Society	Training Google Workspace	3,000.00
Wagon Wheel Housing Society	Equipment - Washer and Dryer	2,500.00
Copper Kettle Community Partnership	Country Grocer Gift Cards	5,000.00
Gulf Islands Community Radio Society	Emergency Response Obligations	2,770.00
Transition Salt Spring Society	Two days public collection for chipping and invasive plants	3,000.00
Transition Salt Spring Society	Organize a pilot roadside pickup and chipping of woody debris	3,000.00
Salt Spring Abattoir	Refurbishment of the Ecoflow Septic system	5,000.00
Salt Spring Island Farmland Trust Society	SSI Indigenous Peoples Weekend event June 21-23	5,000.00
Salish Sea Inter-Island Transportation Society	Support for the Tours des Isles	5,000.00
	Spring 2024 GIA Total	\$46,167.54



#### Appendix C: Spring 2024 Grant-In-Aid Application – Not Recommend

Applicant	Project Title	Requested Grant (\$)
Salt Spring and Southern Gulf Islands Community Services Society	Sewer Line Connection for the Emergency Shelter	12,000.00
Salt Spring Island Chamber of Commerce	Build a Replacement Bus Shelter at the Ganges Visitor Centre	5,000.00
	Spring 2024 GIA Intake Total	\$17,000



Capital Like

# Capital Regional District Grant-In-Aid Application Form FOR ELECTORAL AREAS ONLY:

Juan de Fuca
Salt Spring Island
Southern Gulf Islands

[Revised November 16, 2012]

#### **CRD GRANT-IN-AID APPLICATION FORM**

Grants-In-Aid are for the CRD Electoral Areas only: Juan de Fuca, Salt Spring Island, and Southern Gulf Islands

, and the state of the end blockers. Alone	only out to the day out opining to tall a double to day to tall to tall to
Applio	cation Submitted By
Name and Address of Applicant: Capita	al Bike
<u>1034</u> ⊢	tillside Avenue
<u>Victor</u>	ria, BC V8T 2A5
Contact(s): <u>James Coates</u> (name) <u>James.coates@capitalbike.</u> Email address	
	(5)
Арр	olication Summary
Project or purpose for which you require	e assistance:
grade 3-6 students at Fernwood and F	We will teach two of our "Everyone Rides" course for Phoenix Elementaries, continuing our mandate of teaching ts before they complete elementary school.
Amount of grant requested \$ 3,150	
true and correct. Furthermore, I herel  • NOT being made on behalf of	he information that is provided in this application is by certify that this application for assistance is: an industrial, commercial, or business undertaking Il benefit of any individual, proprietor, member or
Adam Krupper (signature of authorized signatory)	Executive Director (title)
Adam Krupper (print name)	_

#### **Applicant Profile**

1. Please describe the services / benefits that your organization provides to the community. Are these services / benefits available to the community from another organization or agency?

Capital Bike is a registered charity governed by a volunteer Board of Directors. Its mandate is to help more people bike more places, more often, safely and enjoyably. We focus our resources on running free, fun, impactful community events and programs that help get people riding bikes! We are the only organization in the Capital Region that offers comprehensive cycling skills training. Our courses and programs are offered to people of all ages and abilities, including over 3,000 elementary school students per year. Our biggest public event is Go By Bike Week (Formerly Bike to Work Week) which runs in the spring and fall. We also run a secure bike valet service called The Locker, group bike rides, and bike lending library. We are the only organization on Vancouver Island that runs these types of programs.

2. Describe the geographic area that receives services or benefits from your organization.

The Society operates within the 13 regional municipalities that comprise the Capital Regional District. When possible, we also seek to offer programing on Salt Spring Island and, more recently, in the Cowichan Valley.

3. Is your organization voluntary and non-profit? O NO O YES

Please detail any remuneration paid, or funds otherwise made available to members, officers, etc. of your organization.

Please see attached financial statements.

Please indicate the number of members / volunteers in your organization and how long your organization has been in operation.

Capital Bike has a current active membership of 236, with approximately 750 volunteers contributing to our programs each year. Capital Bike was incorporated in December 2019 when the Greater Victoria Cycling Coalition and Greater Victoria Bike to Work Society merged. The GVBTWS had been in operation running Bike to Work Week since 1997.

#### **Project / Proposal Profile**

Assistance is being requested for:

2. Please describe the proposal for which you are requesting assistance. Attach additional information if required.

We are looking to once again partner with Fernwood and Phoenix Elementary schools to deliver Everyone Rides Grades 4 and 5, a two-day course which we have delivered to 9,300 students at over 80 schools since 2020, including all of SSI's four elementary schools. ERG45 brings top-quality cycling training into the classroom and playground and equips kids with the skills to ride safely and confidently.

3. Please describe how this proposal will benefit the community.

The Everyone Rides course both helps communities reach their goals of creating a safer traffic environment, climate action, equitable mobility, and healthy communities. ERG45 introduces kids to the fundamental cycling skills they need to ride their bike to and from school and in life, helping students safely get daily physical exercise and independence to move within their community. They also learn corresponding rules of the road, safety skills, and how to be courteous to pedestrians on trails and at crosswalks, fostering a generation of safe and conscientious bike riders. Through this program, we also ensure that every student in the CRD learns how to ride a bike before leaving elementary school.

#### **Funding and Financial Information**

- 1. Attach supporting financial information, i.e., budget / financial report. Ensure the following information is clearly itemized;
  - o project budget,
  - o grants / funding from other sources,
  - funding contributed by applicant through fund raising activities or other sources of revenue and,
  - o financial statement that itemizes total expenses for the fiscal year, including any monies and/or benefits paid to members or officers.

2.	Have you applied for a grant / funding from another source(s)?	ONO	YES	
	If yes, complete the following chart. If no, please explain			_

Name of Great or Funding	C Amount	Status of Grant Application		
Name of Grant or Funding Agency	\$ Amount Applied For	Approved (Y)	Denied (Y)	Pending (Y)
Community Gaming Grant	\$ 3,150.00	•	0	0
		0	0	0
		0	0	0
		0	0	0

- 3. Have you received assistance (grant in aid / waiving of fees, etc.), from the CRD in previous years?
  - NO YES..... If yes, please complete the following chart.

Year	\$ Amount	Purpose for which assistance was used
2023	\$3,475.00	ERG45 Salt Spring and Fulford, Bike Freedom 55+ Course
2022	\$3,538.00	ERG45 Fernwood El., Bike Freedom 55+ Course, etc.
2021	\$ 2,600.00	ERG45 courses at Salt Spring and Fulford Elementary
2021	\$ 6,000.00	Go By Bike Week (Spring and Fall)
2020	\$ 6,000.00	Go By Bike Week (Spring and Fall)

2019 \$ 4,200.00 Bike to Work Week (Spring and Fall)
--

4. Does your organization	Does your orga	inization
---------------------------	----------------	-----------

Offer direct financial assistance to individuals or families?	Yes No
Provide services that fall within the mandate of either a senior government or a local service agency?	Yes No
Provide an opportunity for individuals to make direct Contributions to the project (e.g., fundraising for the project?	O Yes   No
Or, is your organization:	
part of a Provincial or National fund raising campaign?	Yes  No
The information provided in Section 4 is for data collection purposes.	

#### Followup:

Please refer to Page 6 of the *Grant-In-Aid - Application Completion Guide* regarding the following:

- 1. Acknowledgement
- 2. Reporting

#### Please remember to attach:

- 1. Project budget
- 2. Financial statement for your organization



Capital Bike 1034 Hillside Avenue Victoria V8T 2A5 250 920 5775 admin@capitalbike.ca capitalbike.ca

December 12, 2023

Director, SSI Electoral Area Capital Regional District P.O. Box 1000 Victoria, BC V8W 2S6

Dear Director Holman, Salt Spring Electoral Area,

I am writing, first of all, to thank you for your recent support of our in-school bike education program "Everyone Rides Grades 4 and 5" (ERG45.) Since we began running the ERG45 program on Salt Spring Island in 2021, we have seen continued demand to return to the region's four elementary schools and are proud to have taught over 388 island students since our first program.

We are seeking funding for ERG45 courses at Fernwood and Phoenix Elementary Schools, continuing our success of offering bike education to all Salt Spring Island students. We first delivered an ERG45 course at Fernwood Elementary in May 2022, teaching 105 students in grades 3-5. Our last program at Phoenix Elementary was October 2021, teaching 29 students in grades 2-6, although we were able to include some Phoenix students in our course at nearby Salt Spring Elementary the following year as well. Our goal is to visit every school two years to teach a new cohort of students and ensure we have truly universal bike education.

Day 1 of the program is a classroom workshop covering road safety theory, helmet fit, and the basics of bike mechanics. Day 2 is on-bike, where kids ride in mock traffic scenarios, learn bike handling skills, and signalling. We provide a fleet of bikes and helmets so all kids can participate, including 3 adaptive bikes for new riders and kids with balancing difficulties.

Feedback for the program, including from Island schools, has been overwhelmingly positive. With matching funds from the Community Gaming Grant for our school courses, we will be in a financial position to offer these programs in your community. We believe that serving our Island communities is very important and want to make this happen. We look forward to our continued partnership and our joint efforts to supporting active, sustainable transportation in 2024!

Sincerely,

Adam Krupper Executive Director Capital Bike

#### BENEFIT TO THE DISTRICT'S RESIDENTS

#### Everyone Rides Grades 4 and 5

The Everyone Rides Grades 4 and 5 program offers students all over British Columbia an introductory cycling skills course where they learn to ride their bikes to and from school. Cycling education for elementary students helps:

- provide a safe way for students to get daily physical exercise and independence to move within their community
- to raise a generation of sustainable transportation users and safe road users
- reach goals related to creating a safer traffic environment, climate action, equitable mobility, and healthy communities

Since the program began in fall 2020, 9,200 students have learned bike skills in our ERG45 program in over 80 schools across the South Island. Students were able to boost their confidence on a bicycle, improve their cycling skills, and increase their awareness of cycling rules and safety. A total of 572 teachers were actively engaged in the program and rated the overall quality of the course, 4.6 out of 5.

By the end of the course, students can identify the benefits of taking active transportation to school, both from an environmental perspective, and for reasons related to mental and physical health.



Providing cycling education in schools is also effective for creating a culture of cycling as transportation. The program impacts the larger community as well: teachers and school staff report that their school's involvement in the ERG45 program encourages them to ride their own bikes more often. Parents and families also reported a shift in attitude, now seeing cycling as an attractive option for recreation and transportation.

"I wish to congratulate Capital Bike on an excellent program. They were excellent to work with, very professional and skilled with working with children. The "real-life" activities with mock roadways and all of the activities matched the interest level of the students which made the program "click." All students had a great day. We had students who had never ridden a bike before actually ride their bike unassisted, which is incredible. I highly recommend this high-quality experience to all schools."

-Grade 5 Teacher, Tillicum Elementary, Spring 2021

"This is the best cycling education for students I have ever been involved in. The stations that teach about traffic, stop signs and following the rules of the road are so important not only as a cyclist, but also as a pedestrian. Practicing bike control, how to be safe and prepared were also taught in a fun and engaging way. All of the instructors took the time to learn students' names and were so kind and helpful. It was a huge success - thank-you!

-Grade 5 Teacher, Macaulay Elementary, Fall 2022

"Wonderful, consistently excellent program year-to-year. Such a super program for students, some of which don't have this opportunity outside of school."

-Principal, KELSET Elementary, Fall 2021

#### Photos from Previous Everyone Rides Grades 4 and 5 Programs



Students lined up to begin their "snail-paced race", where the winner is the student with the best balance at the slowest pace. Hope they all geared down!



Students learn about courteous and right of way at a mock multi-use path with a road crossing.

A student makes use of our recumbent trike, one of twenty-five bikes we bring for kids who do not have their own to use.



#### Capital Bike CRD Grant-in-Aid Supporting Document



Getting the hang of traffic concepts like "right of way" and following other rules of the road.



Practicing riding in a straight line while performing shoulder checks and had signals.

#### Proposal for: CRD Grant-In-Aid

# Title: Fernwood and Phoenix Elementary Everyone Rides Grades 4 and 5 Courses

Task	Subtotal		Task Total	
1. Set up and travel costs				
a. Coordination	\$	600.00		
b. Transportation	\$	640.00		
c. Advertising / Outreach	\$	60.00		
			\$	1,300.00
2. Course Delivery				
a. Instructors	\$	2,200.00		
b. Education Manager	\$	640.00		
c. Program Materials and Supplies	\$	400.00		
d. Equipment Maintenance	\$	200.00		
e. Equipment Rentals	\$	260.00		
			\$	3,700.00
3. Other costs/ Overhead Fees				
a. Insurance	\$	200.00		
b. Operational	\$	800.00		
c. Administration	\$	300.00		
			\$	1,300.00
Expenses:			\$	6,300.00
Community Gaming Grant Funding:			\$	3,150.00
CRD Grant-in-Aid Requested Funding:			\$	3,150.00

#### Capital Bike Society Draft Overall Budget Fiscal 2024

#### **REVENUE**

Sales Revenue	
Sales - T-Shirts	12,000.00
Sales	1,000.00
Net Sales	13,000.00
Other Revenue	
Corporate	55,000.00
Local Governments	90,000.00
Provincial Government	5,000.00
Federal Government	43,000.00
Universities & Colleges	16,000.00
Individual Donations	20,000.00
Donations	8,000.00
Gaming Grant	31,000.00
Grants	23,000.00
Workshops	5,000.00
Cov Bike Valet	30,000.00
The Locker Bike Valet	26,000.00
Bike Locker Rental	-
Bike Smart	5,000.00
ERG45	96,000.00
ТірТар	8,000.00
Sticker Challenge	1,000.00
Interest	1,000.00
Miscellaneous	1,000.00
Total Other Revenue	464,000.00
TOTAL DEVENUE	
TOTAL REVENUE	477,000.00
EXPENSE	
Cost of Goods Sold	
COGS - T-Shirts	7,700.00
COGS - Merchandise	300.00
COGS - Other	600.00
Total Cost of Goods Sold	8,600.00

Payroll Expenses		
Wages & Salaries	9,700.00	
WCB Expense	600.00	
Employee Benefits	10,300.00	
Total Payroli Expense	20,600.00	
· · · · · · · · · · · · · · · · · · ·	_5,555.55	
General & Administrative Expenses		
<b>Event Coordination</b>	2,800.00	
Contractors	60,000.00	
Board	9,100.00	
Office Rental	19,400.00	
Advertising	1,100.00	
Finances	7,000.00	
Funding	25,000.00	
Storage	300.00	
Rental Fees	500.00	
Office	7,800.00	
IT	1,500.00	
Website & Apps	2,500.00	
Amortization Expense	9,000.00	
Program Materials	63,200.00	
Interest & Bank Charges	300.00	
Media	2,600.00	
Bike Valet	200.00	
Outreach	1,200.00	
Volunteers	2,900.00	
Program Planning	83,000.00	
Program Implementation	40,000.00	
Merchandise	200.00	
Transportation	5,400.00	
Insurance	3,700.00	
Staff Development	18,300.00	
Miscellaneous	2,800.00	
Travel & Entertainment	100.00	
Administration	17,200.00	
Legal	1,000.00	
Hiring	1,800.00	
Training	4,500.00	
Service Fees	13,100.00	
ТірТар	700.00	
Branding	13,000.00	
Sponsorship	14,000.00	
Total General & Admin. Expenses	435,200.00	
TOTAL EXPENSE	455,800.00	464,400.00

**NET INCOME** 

12,600.00



# **EXPENSE**

**Cost of Goods Sold** 

COGS - T-Shirts

COGS - Merchandise

**Total Cost of Goods Sold** 

**Gross Margin** 

G Gross Margin %

**Payroll Expenses** 

**₩**ages & Salaries

**Employee Benefits** WCB Expense

**Total Payroll Expense** 

# General & Administrative Expenses

**Event Coordination** 

Contractors

Board

Office Rental

Advertising

Finances

Funding Storage

Rental Fees

Office

Website & Apps

Amortization Expense

**Program Materials** 

Statement of Operations Capital Bike Society

**For the Fisacal Years Ended** 

September 30th 2023 & 2022

	2022
Budget	Variance
2023	Budget
	2023

12,074 745	12,819	1,894	ı	1,673	1,590	3,263
-6,000 -501	-6,501		9,192	-1,311	8,002	15,883
13,281	14,101	2,083	ı	1,841	1,749	3,589
7,281	2,600	2,676 26%	9,192	530	9,751	19,473

921	45,753	4,337	18,593	1,427	6,964	15,032	•	•	7,284		ı	12,594	46,886
1,586	11,961	3,815	-2,182	-516	-156	8,169	365	544	-642	-6,025	2,325	9,929	8,043
1,014	50,328	4,771	20,452	1,569	2,660	16,535	1	ı	8,012	7,484	1	1	51,575
2,600	62,289	8,585	18,270	1,054	7,504	24,704	365	544	7,370	1,459	2,325	9,929	59,618



Program Implementation Interest & Bank Charges G Staff Development Program Planning Transportation Merchandise Volunteers Unsurance Bike Valet Outreach

യ്Miscellaneous ™Travel & Entertainment

Administration

Legal

Hiring

Service Fees Training

TipTap

Branding

Total General & Admin. Expenses

Sponsorship

# **TOTAL EXPENSE**

**NET INCOME** 

# September 30th 2023 & 2022 For the Fisacal Years Ended **Statement of Operations** Capital Bike Society

	2022	ı	3,839	2,495	15,342	,	77,268	35,968	ı	3,484	4,034	7,280	9,498	ı	26,657	282	1	3,714	5,428	1	6,659	312	362,050	378,132		15,545	
Budget	Variance	256	-1,746	-2,595	-15,707	2,689	-5,332	209-	228	1,273	-946	9,285	-7,812	119	-15,127	1,295	1,720	199	6,407	707	6,993	14,755	33,269	412,239 42,651	eted Expenses	-55,854	
2023	Budget	ı	4,223	2,745	16,876	1	84,995	39,565	1	3,832	4,437	8,008	10,448	1	31,985	310	ì	4,086	5,971	1	7,325	343	394,549	412,239	OJ 2023 Budg	27,421	
	2023	256	2,477	150	1,169	2,689	79,663	38,957	228	5,105	3,491	17,293	2,635	119	16,858	1,605	1,720	4,285	12,378	707	14,318	15,098	427,818	454,890	110%	-28,433	

**%9** RETURN ON REVENUE

4%



# Municipal Sponsor Report

Bike Education on Salt Spring Island 2023



#### Overview

We were pleased to deliver several complimentary bike programs on Salt Spring Island in 2023, including courses for school-aged kids and older adults on E-Bikes. In May 2023 we instructed Salt Spring Elementary's 48 students in grades 3-5 thanks to funds received from the CRD Islands Grant in Aid. In October 2023 we returned to Salt Spring Island to teach 70 students in grades 4-7 at Fulford Elementary. During these courses, we instructed the students in basic bike mechanics, traffic safety, rules of the road, and bike handling skills. During the first "in-class" session we taught the classes about helmet fit, how to make sure their bikes are safe to ride, safety tips and principles of traffic safety. These sessions are 60 minutes long and provide a foundation for the on-bike portion. Taught in 90-minute blocks, the on-bike portion includes 4 stations teaching bike handling skills through fun games, multi-use trail etiquette, rules of the road and right-of-way at intersections, and signalling and shoulder checks.

In addition to our school aged bike programs, we also ran an "E-Bike Freedom 55+" course, in partnership with the local advocacy group Island Pathways. Island Pathways promoted the course, which was offered for free to local residents who had recently taken up e-biking and/or were interested in learning safety skills and best practices. The course, run by our Bike Instructor Todd Kalyniuk, featured in-class, parking lot, and on-road learning, with tips specific to rural and e-bike riding. 4 Salt Spring residents attended the 5.5 hour course, which began at Portlock Park before continuing onto local roads.

The photos included in this report were taken at Campus View Elementary by photographer Jo-Ann Richards, and show an Everyone Rides Grades 4 and 5 course, like the one delivered at Fulford and Salt Spring Elementaries, in action.

#### **Summary of Results**

#### Salt Spring Elementary ERG45

Number of students: 48

Number of classes: 2

Grades Instructed: 3, 4, 5,

Number of teachers engaged: 4

#### Fulford Elementary ERG45

Number of students: 70

Number of classes: 3

Grades Instructed: 4, 5, 6, 7

Number of teachers engaged: 5

E-Bike Freedom 55+ Course

Number of students: 4

#### **Community Benefit**

The benefits of the Everyone Rides and related school bike programs extend beyond the students who participate. By offering this bike education we are contributing to healthier, happier, and safer communities. Benefits to the school and community include:

- Healthier kids: by giving students the tools they need to bike to school and in their community we give them the opportunity to make physical activity a greater part of their lives.
- Reduced congestion: schools in Greater Victoria struggle increasingly with
  congestion at pickup and drop off times and are increasingly promoting active
  transportation to ameliorate this issue. By instructing students in safe biking, we aid
  schools in meeting these goals.
- Safer communities: Teaching students aged 9 and 10 about safe cycling helps keep vulnerable road users safe in the local community.
- Courteous road and trail users: by teaching how to communicate courteously and follow the rules on roads and trails we are helping foster a community of considerate and polite cyclists in your community.



Figure 1: Students learn how to be courteous on shared trails and multi-use pathways.



Figure 2: Students warm up with bike games on school grounds.



Figure 3: Students learn about "Right of Way" and road rules while biking at a mock two-way stop intersection.



Figure 4: students practice hand signals and shoulder checks while riding in a straight line between the cones.

Thank you for your continued support!



# REVENUE

Sales Revenue Sales - T-Shirts Sales

**Net Sales** 

# Other Revenue

Provincial Government Universities & Colleges Sederal Government Individual Donations Socal Governments Gorporate

**Gaming Grant** Donations

Grants

Workshops

Cov Bike Valet

The Locker Bike Valet

Bike Locker Rental

**Bike Skills** 

ERG45

Sticker Challenge TipTap

Miscellaneous Interest

**TOTAL REVENUE** 

**Total Other Revenue** 

Of 2023 Revenue Goal Achieved

Capital Bike Society

Statement of Operations

September 30th 2023 & 2022 For the Fisacal Years Ended

	2022
Budget	Variance
2023	Budget
	2023

12,644	2,069	14,713
-4,519	-1,389	-5,908
13,908	2,276	16,184
9,389	887	10,276

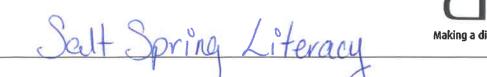
179,018	86,897	21,250	46,863	6,500	10,168	1	1	1	20	25,850	1	320	t	•	1,366.48	1	•	680.00	378,964	393,677
-153,785	-10,582	-18,875	-10,762	7,850	-2,641	5,611	29,500	21,510	2,445	27,608	-4,365	-35	4,226	90,954	2,109	089	1,321	-15	-7,294	-13,203
203,535	95,587	23,375	51,550	7,150	11,185	1,503	ı	1	55	1	28,435	352	1	1	1	1	1	748	423,476	439,660
49,750	85,005	4,500	40,788	15,000	8,545	7,114	29,500	21,510	2,500	27,608	24,071	318	4,226	90,954	2,109	630	1,321	733	416,181	426,457



Statement of Operations
For the Fisacal Years Ended
September 30th 2023 & 2022

2023 Budget Variance 2022

\* \$425,427 : 8% Increase in Revenue over 2022 \* \$454,890 :20% Increase in expenses Capital Bike Society - Program Service Ratio FY 2022-2023 Over 2072 **ADMINISTRATION**  ADMINISTRATION
 PROGRAMS \$133,449 spent on Programs, not Admin. Ideal benchmark is 75%. Ratio 71%, C71 Cents of each SDollar \* Program Service Expense \* -7% Return (Deficit) on \* 97 % of 22/23 Revenue Capital Bike **Goal Acheived** Revenue



Making a difference...together

# Capital Regional District Grant-In-Aid Application Form

#### **FOR ELECTORAL AREAS ONLY:**

Juan de Fuca
Salt Spring Island
Southern Gulf Islands

[Revised November 16, 2012]

#### **CRD GRANT-IN-AID APPLICATION FORM**

Grants-In-Aid are for the CRD Electoral Areas only: Juan de Fuca, Salt Spring Island, and Southern Gulf Islands

Application	on Submitted By	
Name and Address of Applicant: Salt Spring	g Literacy	
Box 228, 0	Ganges PO	<del></del> :
SSI V8K		
Contact(s): Stella Weinert		·
(name)	(phone)	(fax)
sweinert@saltspringliteracy.org Email address		
Contact(s): Nancy Gerrish (name)	(phone)	(fax)
(control)	((	()
Email address		·
Applica	tion Summary	
Project or purpose for which you require ass	sistance:	
We would like to update our facility at SIMS glass panel and by buying space heaters t	S, by changing our solid core	
Amount of grant requested \$_997.54	_	
To the best of my knowledge, all of the intrue and correct. Furthermore, I hereby c  • NOT being made on behalf of an ii  • NOT available for the personal being shareholder	ertify that this application f ndustrial, commercial, or b	for assistance is: usiness undertaking
Stella Weinert	Executive Director	
(signature of authorized signatory)	(title)	
Stella Weinert		

#### **Applicant Profile**

1. Please describe the services / benefits that your organization provides to the community. Are these services / benefits available to the community from another organization or agency?

Salt Spring Literacy promotes literacy on Salt Spring Island by building awareness in the community and by providing free tutor and other literacy support to adults, seniors, families, and children.

We provide free tutor support to adults wanting help with reading, writing, math, English, computers, and courses of any type. Our One-To-One reading program provides tutors to schools to support children's reading and our 1,000 X 5 program provides books to preschoolers in the belief that if children hear 1,000 books by the age of 5 they will be well-prepared for school success.

We also provide help by appointment with forms, including applying for lost ID. Other services include exam invigilation and the provision of a computer lab for public use.

- Describe the geographic area that receives services or benefits from your organization.Salt Spring Is.
- 3. Is your organization voluntary and non-profit? NO YES

Please detail any remuneration paid, or funds otherwise made available to members, officers, etc. of your organization.

none

Please indicate the number of members / volunteers in your organization and how long your organization has been in operation.

Members: 148 Volunteers: 200

We have been in operation since 2007, 16 years.

#### **Project / Proposal Profile**

1.	Assistance is being requested for:	
	capital project and / or equipment	
	special event	
	other purpose (	)

2. Please describe the proposal for which you are requesting assistance. Attach additional information if required.

We would like to update our facility at SIMS, by changing our solid core door to include a glass panel. This will be more welcoming, enabling visitors to see in, and also to keep our space warmer (since we currently keep our door open to be more welcoming).

We would also like to purchase space heaters for use on cold days when the facility's heat is not adequate.

3. Please describe how this proposal will benefit the community.

We think making the facility more welcoming and comfortable will encourage more community members to use our services and make it more comfortable for staff when working.

3 ...

#### **Funding and Financial Information**

- 1. Attach supporting financial information, i.e., budget / financial report. Ensure the following information is clearly itemized;
  - o project budget,
  - o grants / funding from other sources;
  - funding contributed by applicant through fund raising activities or other sources of revenue and,
  - financial statement that itemizes total expenses for the fiscal year, including any monies and/or benefits paid to members or officers.

2.	Have you applied for a grant / funding from another source(s)?	<b>⊙</b> NO	<b>O</b> YES	
	If yes, complete the following chart. If no, please explain			_

Nome of Count on Examples	¢ Amount	Status	s of Grant Applic	cation
Name of Grant or Funding Agency	\$ Amount Applied For	Approved (Y)	Denied (Y)	Pending (Y)
		0	0	0
		0	0	0
		0	0	0
		0	0	0

- 3. Have you received assistance (grant in aid / waiving of fees, etc.), from the CRD in previous years?
  - NO YES..... If yes, please complete the following chart.

d events
_

4.	Does	your	orgar	nization:
	2000	) O GI	01 g 01	neadon.

Offer direct financial assistance to individuals or families?	Yes No
Provide services that fall within the mandate of either a senior government or a local service agency?	O Yes   No
Provide an opportunity for individuals to make direct Contributions to the project (e.g., fundraising for the project?	O Yes   No
Or, is your organization:	
part of a Provincial or National fund raising campaign?	O Yes   No
The information provided in Section 4 is for data collection purposes.	

#### Followup:

Please refer to Page 6 of the *Grant-In-Aid - Application Completion Guide* regarding the following:

- 1. Acknowledgement
- 2. Reporting

### Please remember to attach:

- 1. Project budget
- 2. Financial statement for your organization

Budget Upgrade Project Salt Spring Literacy Grant-In-Aid application Feb. 8/2024

Door Upgrade (glass panel added) \$800.00 Space Heaters 3 @ \$59 ea 197.54 Total \$997.54 SALT SPRING LITERACY SOCIETY

Compiled Financial Information

Year Ended December 31, 2021



CHARTERED PROFESSIONAL ACCOUNTANTS

#### **COMPILATION ENGAGEMENT REPORT**

To the Members of Salt Spring Literacy Society

On the basis of information provided by management, we have compiled the statement of financial position of Salt Spring Literacy Society as at December 31, 2021, and the statements of revenues and expenditures and changes in fund balances for the year then ended, and Note 1, which describes the basis of accounting applied in the preparation of the compiled financial information ("financial information").

Management is responsible for the accompanying financial information, including the accuracy and completeness of the underlying information used to compile it and the selection of the basis of accounting.

We performed this engagement in accordance with Canadian Standard on Related Services (CSRS) 4200, Compilation Engagements, which requires us to comply with relevant ethical requirements. Our responsibility is to assist management in the preparation of the financial information.

We did not perform an audit engagement or a review engagement, nor were we required to perform procedures to verify the accuracy or completeness of the information provided by management. Accordingly, we do not express an audit opinion or a review conclusion, or provide any form of assurance on the financial information.

Readers are cautioned that the financial information may not be appropriate for their purposes.

Salt Spring Island, British Columbia June 10, 2022 MCLEAN, LIZOTTE, WHEADON AND COMPANY Chartered Professional Accountants

Mi Lean, Ligotto, Wheaden and Company

#### SALT SPRING LITERACY SOCIETY **Statement of Financial Position** December 31, 2021

	2021	2020
ASSETS		
CURRENT		
Cash	\$ 199,140	\$ 144,043
Accounts receivable	144	614
Goods and services tax recoverable	1,060	751
	200,344	145,408
CAPITAL ASSETS (Note 2)	7,433	8,759
	\$ 207,777	\$ 154,167
LIABILITIES AND FUND BALANCES		
CURRENT		
Accounts payable	\$ 7,331	\$ 5,008
Employee deductions payable	-	1,267
Deferred income	46,663	29,203
	53,994	35,478
FUND BALANCES		
Unrestricted fund	128,261	91,102
Internally		,
restricted fund Invest in	18,089	18,826
capital assets fund	7,433	8,761
	153,783	118,689
	\$ 207,777	\$ 154,167

IN BEHALF OF THE BOARD	Director
Kaken Dakin	Director

# SALT SPRING LITERACY SOCIETY Statement of Revenues and Expenditures Year Ended December 31, 2021

	2021	2020
REVENUES		
Grants	\$ 85,613	\$ 71,522
Book and Jewellery sale	47,792	
Donations	29,025	26,008
Government subsidies	4,620	5,229
Memberships	330	380
Other income	198	290
Interest	48	227
	167,626	103,656
EXPENSES		
Advertising and promotion	1,420	1,515
Amortization	2,074	1,956
Subscriptions, permits and licenses	2,262	2,106
Insurance	1,880	1,581
Interest and bank charges	101	58
Office	1,902	2,269
Programming	15,212	7,942
Subcontract	2,500	2,500
Fundraising	9,821	412
Professional fees	1,583	1,282
Rental	31,663	31,523
Repairs and maintenance	1,585	578
Wages and benefits	57,212	40,197
Utilities	3,317	3,074
	132,532	96,993
EXCESS OF REVENUES OVER EXPENSES	\$ 35,094	\$ 6,663

#### **SALT SPRING LITERACY SOCIETY Statement of Changes in Fund Balances** Year Ended December 31, 2021

	Ur	nrestricted Fund	Internally Restricted Fund	Ca	Invest in pital Assets Fund	2021	2020
FUND BALANCES - BEGINNING OF YEAR	\$	91,102	\$ 18,826	\$	8,761 \$	118,689	\$ 112,026
EXCESS OF REVENUES OVER EXPENSES		37,168	_		(2,074)	35,094	6,663
CAPITAL ASSET ADDITIONS	_	(9)	(737)		746	_	
FUND BALANCES - END OF YEAR	\$	128,261	\$ 18,089	\$	7,433 \$	153,783	\$ 118,689

# SALT SPRING LITERACY SOCIETY Notes to Compiled Financial Information Year Ended December 31, 2021

#### 1. BASIS OF ACCOUNTING

The basis of accounting applied in the preparation of the statement of financial position of Salt Spring Literacy Society as at December 31, 2021, and the statements of revenues and expenditures and changes in fund balances for the year then ended is on the historical cost basis and reflects cash transactions with the addition of:

- · accounts receivable less an allowance for doubtful accounts
- capital assets recorded at historical cost and amortized on a declining balance method
- accounts payable and accrued liabilities
- current income taxes payable as at the reporting date
- unspent revenues received during the fiscal year is recorded as deferred revenue

#### 2. CAPITAL ASSETS

	Cost	 umulated ortization	Ne	2021 t book ralue	N	2020 let book value
Equipment Computer equipment Leasehold improvements	\$ 8,665 1,720 6,512	\$ 5,347 861 3,256	\$	3,318 859 3,256	\$	4,147 705 3,907
	\$ 16,897	\$ 9,464	\$	7,433	\$	8,759

#### 3. REMUNERATION

On November 28, 2016, the new British Columbia Societies Act came into force. Included in the new Act is a requirement to disclose the remuneration paid to all directors, the ten highest paid employees and all contractors who are paid at least \$75,000 annually.

During the year, the Society did not pay any remuneration in excess of \$75,000 to any one director, employee, or contractor.



January 26, 2024

Dear Mr. Holman

Please find attached our completed CRD Grant-in-Aid application, the proposed budget for our project, a Profit and Loss Report for 2023, and a Statement of Revenue and Expenses for 2022.

I trust that you will find that our grant application fulfills the necessary eligibility criteria. If you require further information please feel free to contact me by email or by phone

Our Board of Directors and LMHAS Thrift Shop volunteers thank you for your consideration of our funding request.

Sincerely yours

Terri Skjaveland

for the

Lady Minto Hospital Auxiliary Society

Telephone: 250-931-3311, Email: contact@lmhas.ca, Web Site: www.lmhas.ca

#### CRD GRANT-IN-AID APPLICATION FORM

Grants-In-Aid are for the CRD Electoral Areas only: Juan de Fuca, Salt Spring Island, and Southern Gulf Islands

Name and Address of Applican	Landa Million and Life	Submitted By ospital Auxiliary Society	
	328 Lower Gar	nges Rd Salt Spring Island, B	C V8K 2V3
Contact(s): Terri Skjaveland (name)		(phone)	(fax)
Contact(s): Email address  Judith Wardell  (name)		(phone)	(fax)
Email address			

#### **Application Summary**

Project or purpose for which you require assistance:

The Lady Minto Hospital Auxiliary Society (LMHAS) is requesting funding assistance for the installation of a surveillance/security system in the LMHAS run Lady Minto Thrift Shop.

Amount of grant requested \$5,000

To the best of my knowledge, all of the information that is provided in this application is true and correct. Furthermore, I hereby certify that this application for assistance is:

- NOT being made on behalf of an industrial, commercial, or business undertaking
- NOT available for the personal benefit of any individual, proprietor, member or shareholder

(signature of authorized signatory)

Terri Skjaveland (print name) (title) Auxiliary Society member.

1

#### **Applicant Profile**

1. Please describe the services / benefits that your organization provides to the community. Are these services / benefits available to the community from another organization or agency?

The long established Lady Minto Hospital Auxiliary Society (LMHAS) non-profit Thrift Shop is the primary source of funding for the unique services and activities the LMHAS provides to the Southern Gulf Islands community. This includes funding for Art and Therapy programs and the purchase of equipment, supplies and improvements requested for the comfort and care of patients and residents of the Lady Minto Gulf Islands Hospital and Care Facilities including Greenwoods Eldercare Complex and Braehaven Assisted Living. Proceeds from the Thrift Shop are also used to provide scholarships to Gulf Islands Secondary School (GISS) graduates as well as back to school bursaries for mature students.

The LMHAS Thrift Shop provides a much needed affordable shopping alternative, promotes a sustainable environment and serves as an important social hub for our customers, donors, and many volunteers.

- 2. Describe the geographic area that receives services or benefits from your organization. Salt Spring Island and Southern Gulf Islands.
- 3. Is your organization voluntary and non-profit? ONO OYES

Please detail any remuneration paid, or funds otherwise made available to members, officers, etc. of your organization.

The Lady Minto Thrift Shop is run strictly by volunteers. We do not have any paid staff and the Lady Minto Hospital Auxiliary Society does not receive any funding via taxation. We are completely separate from the Lady Minto Hospital Foundation.

Please indicate the number of members / volunteers in your organization and how long your organization has been in operation.

The Lady Minto Hospital Auxiliary Society presently has 140 members . Approximately 100 members volunteer their time at The Lady Minto Thrift Shop.

The organization has been in operation since 1936.

#### **Project / Proposal Profile**

1.	Assistance is being requested for:
	capital project and / or equipment
	special event Purchase and installation of a surveillance/security system
	other purpose ()
2.	Please describe the proposal for which you are requesting assistance. Attach additional information if required.
	The installation of a surveillance system in The Lady Minto Thrift Shop will enhance the overall security and safety of our many volunteers, customers, and donors.
	Deterring theft and harassment of volunteers, minimizing liability, improving customer service, discouraging after hours 'dump and run' of items not fit for resale, monitoring parking area incidents, and reassuring our volunteers, customers and donors that we take security and safety seriously are some of the reasons to support the installation of a surveillance system in our increasingly busy Thrift Shop.
3.	Please describe how this proposal will benefit the community.
	A surveillance/security system will serve to enhance the overall security and safety of our volunteers, donors, and customers, all part of our community.

#### **Funding and Financial Information**

- 1. Attach supporting financial information, i.e., budget / financial report. Ensure the following information is clearly itemized;
  - o project budget,
  - o grants / funding from other sources,
  - o funding contributed by applicant through fund raising activities or other sources of revenue and.
  - o financial statement that itemizes total expenses for the fiscal year, including any monies and/or benefits paid to members or officers.

2.	Have you applied for a grant / funding from another source	e(s)?	<b>⊙</b> NO	OYES
			ng agenci	oplied to any other les for this specific
	If yes, complete the following chart. If no, please explain			<u>.</u>

Name of Grant or	\$ Amount	Statu	s of Grant Applie	cation
Funding Agency	Applied For	Approv ed (Y)	Deni ed (Y)	Pendi ng (Y)
		0	0	0
		0	0	0
			0	0
		0	0	0

3. Have you received assistance (grant in aid / waiving of fees, etc.), from the CRD in previous years?

ONO	● YES	<i>lf y</i> es,	please	complete	the	following	chart
-----	-------	-----------------	--------	----------	-----	-----------	-------

Year	\$ Amount	Purpose for which assistance was used
2021	\$4,953.65	Computer upgrade and file cabinets for the the LMHAS office.
2023	\$3,000.00(pending)	Waste Reduction Grant to improve the efficiency of our Recycle efforts.

4.	Does your organization:			
(	Offer direct financial assistance to individuals or families?	OY	es (	No
1	Provide services that fall within the mandate of either a senior government or a local service agency?	OY	es (	<b>⊙</b> No
I	Provide an opportunity for individuals to make direct Contributions to the project (e.g., fundraising for the project?	O Y	es (	<b>●</b> No
(	Or, is your organization:			
ı	part of a Provincial or National fund raising campaign?	O Y	'es (	<b>●</b> No
-	The information provided in Section 4 is for data collection purposes.			
Follow	/up:			
Please following	refer to Page 6 of the <b>Grant-In-Aid - Application Completion Guid</b> e g:	regar	ding	the
1. Ack	nowledgement			
2. Rep	porting			

## Project Budget

Purchase and installation of a 6 camera surveillance system (Find attached the estimate from FXR Systems)	\$ 5,375.53
ASUS - VA27EHE 27 in. IPS Monitor (1920 × 1080).	\$190.00
Wall mounting hardware for monitor	\$112.00
Total Project Budget	\$5,677.53

### **Estimate**

#### FXR SYSTEMS LTD.

Terri Skjaveland

1940 Musgrave Road, Salt Spring Island, B.C. V8K 1V5

Date	Estimate #
2024-01-24	1369

Qty	Description		Unit	Amount
	This is an estimate only. This job is to be done on a time and material basis.		0.00	0.00
1	8 Camera DVR, 960h Advanced High definition 1080P 2 terabit hard drive, net ready, detection, usb memory stick back up, PC and MAC compatible, mobile access via IOS, A		1,098.65	1,098.65
6	1080P IP high definition outdoor bullet camera uses ip over coax cable colour Day / blac mode, weather resistant with photocell activated IR LED's.& mounting bracket. ( DWD-		339.25	2,035.50
12	BNC female connector.	,	8.97	107.64
	Power bar		15.85	15.85
	Northern 4 camera 5 amp, 12 vdc power supply		39.85	79.70
	RG 59 U Copper coax core with copper shield. CCTV cable.		0.49	98.00
200	18 Gage 2 conductor LVT wire per meter		0.99	198.00
50	Cat 5E network cable		0.41	20.50
8	Labour Scott		85.00	680.00
	Labour Brad		85.00	680.00
	Duvou Did		33.00	300.00
	Sub Total			5,013.84
	Electrical Permit.( Based on \$401 - \$1000 job value )		111.00	111.00
	FXR Systems is not a networking company. We will need to work with a network technician to hook up and test the local & remote viewing features of this system, this time is not included in this proposal.		0.00	0.00
	test the local & remote viewing features of this system, this time is not included in this pr	oposai.	0.00	0.00
	High definition 1080 P Camera system		0.00	5,124.84
	GST On Sales		5.00%	250.69
GS	T/HST No. 895201572			
65	1/ <b>1131 NO.</b> 093201312	Total		\$5,375.53
				Ψυ,υ1υ.υυ

Ph: 250-537-4399 / Fax: 250-537-4366 / Cell: 250-537-7836 Thank you for the opportunity to quote on this project.

#### **Financial Documentation**

Find attached the Profit and Loss Report for 2023 and the Statement of Revenue and Expenses for 2022.

Please note that for 2023 we have not yet disbursed the pledged amount of \$258,272.23 to Greenwoods Eldercare Facility and the Lady Minto Hospital. Typically, the invoices are received and paid by the end of February 2024, which would leave the Lady Minto Hospital Society with a profit of \$22,220.05 for 2023. We will have an exact figure after the audit at the end of March 2024.

### Lady Minto Hospital Auxiliary Society

#### Profit and Loss

January - December 2023

	TOTAL
INCOME	
4-1000 Thrift Store Sales	438,906.22
4-2000 Hospital Showcase	2,547.50
4-3000 Interest Income - General	13,251.33
4-3001 Interest Income - Bldg	491.03
4-4000 Donations	1,448.94
4-4002 - National Diabetes	1,636.00
4-4006 Grant-Renovation	5,400.00
4-5000 Membership Dues	1,000.00
Country Grocer Save a Tape	1,645.5
Sales	102.8
Sales of Product Income	244.8
Uncategorized Income	4.76
Total Income	\$466,678.99
GROSS PROFIT	\$466,678.99
EXPENSES	
5-1000 Bank Charges	2,239.1
5-2000 Insurance	3,565.00
5-2010 Insurance- Deductable	2,500.0
5-2500 Advertising - TS	2,912.3
5-5300 Supplies- TS	787.4
5-5401 Janitor	18,342.2
5-5402 Repairs & Maintenance	371.8
5-5403 waste disposal	1,229.4
5-5405 Leasehold Improvments	4,714.53
5-5500 Rent	91,589.78
5-5600 Telephone	2,145.00
5-5700 Utilities	6,026.9
6-1000 Advertising	385.3
6-1201 Vancouver Isld Conference	321.34
6-1300 Gifts & Tray Favours	3,826.30
6-1301 X-mas Luncheon	71.24
6-1400 Rent - Mtg expense	1,212.63
6-1500 Office	1,875.50
6-1600 Professional Fees	14,801.46
6-1605 Bookkeeping Services	5,718.60
6-2000 Dues & Membership	1,741.00
6-5120 Greenwoods	350.00
6-5140 Bursaries	14,000.00
6-5160 Extended Care Unit	2,933.73
Bank Error	-9.99
New Premises Expense	131.8
treasurer's petty cash	2,000.00
Utilities - Office	1,195.18
Web Hosting	127.89
Total Expenses	\$187,105.85

### Lady Minto Hospital Auxiliary Society

#### Profit and Loss

January - December 2023

	TOTAL
OTHER INCOME	
4-8000 PST Commission	919.14
Total Other Income	\$919.14
PROFIT	\$280,492.28

#### LADY MINTO HOSPITAL AUXILIARY SOCIETY

#### Statement of Revenues and Expenditures Year Ended December 31, 2022

		2022	2021
STORE REVENUES Thrift Store Sales PST commission COVID operational grants	\$	329,708 2,113 -	\$ 196,857 815 22,527
		331,821	220,199
COST OF SALES			
Insurance		2,307	2,089
Office and miscellaneous		999	1,437
Rent		93,159	83,123
Repairs and maintenance		25,611	20,583
Supplies		7,544	3,782
Telephone		2,592	2,117
Utilities		7,702	5,700
		139,914	118,831
GROSS PROFIT		191,907	101,368
OTHER REVENUES			
OTHER REVENUES		44.404	0.700
Interest income		11,431	8,736
Donations		1,770	1,199
Membership dues		940	697
Hospital Showcase	7	175	379
	10	14,316	11,011
EXPENDITURES		4.040	0.044
Advertising and promotion		4,240	6,041
Bookkeeping		5,129	2,617
Dues and memberships		543	266
Education and convention		2,426	-
Insurance		554	827
Interest and bank charges		2,100	1,317
Office and miscellaneous		2,246	2,183
Professional fees		7,700	6,650
Rent		600	2,398
Utilities	0	-	 672
	ē	25,538	22,971
EXCESS OF STORE REVENUES OVER EXPENDITURES BEFORE OTHER ITEMS		180,685	89,408
OTHER ITEM Donations and gifts (Note 6)		(121,073)	(53,723)
EXCESS OF STORE REVENUES OVER EXPENDITURES	\$	59,612	\$ 35,685



Bardemonium

# Capital Regional District Grant-In-Aid Application Form FOR ELECTORAL AREAS ONLY:

Juan de Fuca
Salt Spring Island
Southern Gulf Islands

[Revised November 16, 2012]

#### **CRD GRANT-IN-AID APPLICATION FORM**

Grants-In-Aid are for the CRD Electoral Areas only: Juan de Fuca, Salt Spring Island, and Southern Gulf Islands

Application  Name and Address of Applicant: Bandemon	on Submitted By	
Traine and Adards of Applicant.	ilain maele eestety	
Contact(s): Jennifer Oestreicher (name)	(phone)	(fax)
Email address	(100000)	(taxy)
Contact(s): Marc Sira (name)	(phone)	(fax)
Email address		
Application	tion Summary	
Project or purpose for which you require assi Jazz improvisation workshop Swing dance workshop Year-end Concert	istance:	
Amount of grant requested \$ 2,750.00	<b>—</b> ;	
To the best of my knowledge, all of the interest true and correct. Furthermore, I hereby consider and the shareholder and the shareholder (signature of authorized signatory)	ertify that this application fo dustrial, commercial, or bu	or assistance is: siness undertaking rietor, member or
John Moore (print name)		

#### **Applicant Profile**

1. Please describe the services / benefits that your organization provides to the community. Are these services / benefits available to the community from another organization or agency?

The Bandemonium Society uniquely benefits the community by furthering an interest in concert and swing band music on SSI; providing a vehicle for musicians of all ages to play and receive concert/swing musical instruction on SSI; and supporting and enriching musical life in the community through performances and workshops. It also functions as a music hub by coordinating practice space for other music groups, loaning expensive difficult to obtain instruments to school and community groups, and by performing at community events such as Canada Day. We work with the local school music teachers to support and promote music development in young musicians in the community both through mentoring and through sitting in with the high school bands in practices and performances. There are no similar orgs.

- Describe the geographic area that receives services or benefits from your organization.Salt Spring Island and the local smaller islands
- 3. Is your organization voluntary and non-profit? NO NO YES

Please detail any remuneration paid, or funds otherwise made available to members, officers, etc. of your organization.

none

Please indicate the number of members / volunteers in your organization and how long your organization has been in operation.

Approximately 35-50 members (varies by season)
The organization has been in operation for three decades.

#### **Project / Proposal Profile**

1. Assistance is being requested for:

capital project and / or equipment
special event
other purpose (2 workshops and a performance

Please describe the proposal for which you are requesting assistance. Attach additional information if required.

Jazz improvisation workshop. Open to all community members by donation only. Taught by a guest director. Requesting assistance with facility rental cost (specific to the event) and guest musician and director honoraria.

Swing dance workshop and performance. Open to all community members for a nominal fee. Taught by guest director. Requesting assistance with advertising costs, hall rental costs (specific to event), and guest director and musician honoraria.

Year end concert. Requesting assistance with hall rental costs (specific to event), advertising costs, and guest musician honoraria.

3. Please describe how this proposal will benefit the community.

As part of the vibrant local music sector on Salt Spring, these projects provide a vehicle for musicians of all ages within the community to play music and receive musical instruction. We believe we offer a unique and important musical resource in our community, particularly in our rural context, where resources are scarce and access to musical opportunities are typically far away and/or limited.

The project events support and enrich musical life in the community by providing opportunities to listen to, learn from, and enjoy music performance and education. Music events such as the proposed workshops and performance bring together diverse user groups to interact, socialize, collaborate, create, and learn from each other. We help build community bonds and contribute to a diversity of cultural experiences on the Island.

#### **Funding and Financial Information**

- 1. Attach supporting financial information, i.e., budget / financial report. Ensure the following information is clearly itemized;
  - o project budget,
  - o grants / funding from other sources,
  - funding contributed by applicant through fund raising activities or other sources of revenue and,
  - financial statement that itemizes total expenses for the fiscal year, including any monies and/or benefits paid to members or officers.

2.	Have you applied for a grant / funding from another source(s)?	●NO	<b>O</b> YES	
	If yes, complete the following chart. If no, please explain			

Name of Court on Eurolina	C Amanust	Status of Grant Application			
Name of Grant or Funding Agency	\$ Amount Applied For	Approved (Y)	Denied (Y)	Pending (Y)	
		0	0	0	
		0	0	0	
		0	0	0	
		0	0	0	

- 3. Have you received assistance (grant in aid / waiving of fees, etc.), from the CRD in previous years?
  - NO YES..... If yes, please complete the following chart.

Year	\$ Amount	Purpose for which assistance was used

Offer direct financial assistance to individuals or families?	Yes	O No
Provide services that fall within the mandate of either a senior government or a local service agency?	Yes	<ul><li>No</li></ul>
Provide an opportunity for individuals to make direct Contributions to the project (e.g., fundraising for the project?	<ul><li>Yes</li></ul>	O No

Or, is your organization:

4. Does your organization:

part of a Provincial or National fund raising campaign? Yes 

No

The information provided in Section 4 is for data collection purposes.

#### Followup:

Please refer to Page 6 of the **Grant-In-Aid - Application Completion Guide** regarding the following:

- 1. Acknowledgement
- 2. Reporting



Bandemonium Music Society of Salt Spring CRD Grant-in-Aid Application February 5, 2024 Page 1

## **CRD Grant-in-Aid Application**

February 5, 2024

To: Capital Regional District (CRD), Electoral Area Director and Board

From: Bandemonium Music Society of Salt Spring Island, British Columbia

Contact: Jennifer Oestreicher. Bandemonium Music Society, Board Member

John Moore, Bandemonium Music Society, Board Chair

Marc Sira, Bandemonium Music Society, Board Treasurer

#### **Precis:**

The Bandemonium Music Society is requesting 100% funding for a special project consisting of two workshops (Improvisation and Swing Dance) and one performance. The sections of this project have a significant educational component, are open to all in the community, and are not offered by any other community organization on Salt Spring Island. The events will take place in the winter/spring of 2024.

The project's budget is detailed below under the table "Typical/Expected Costs" A financial statement itemizing expenses for the fiscal year is appended below. There are no monies and/or benefits paid to members or officers. Also below please find an introduction to the Bandemonium Music Society and information about its activities on Salt Spring.

The Bandemonium Music Society of Salt Spring Island appreciates the opportunity to apply for a Grant-in-Aid from the CRD. Any and all funding or support received will be thankfully acknowledged, including on programs, literature, advertising, and social media.

#### Introduction:

Founded in 1993 and a registered nonprofit, the 35+ member Bandemonium Music Society (Bandemonium) has a broad mandate to:

- further an interest in concert and swing band music on Salt Spring Island;
- provide a vehicle for musicians of all ages to play music and receive musical instruction on Salt Spring Island; and
- support and enrich musical life in the community through performances and workshops.

Bandemonium is the only community organization offering musical instruction and performance in the swing and concert band genres. We believe we offer a unique and important musical resource in our community, particularly in our rural context, where resources are scarce and access to musical opportunities are typically far away and/or limited.

We contribute to our community's well-being in multiple ways, including:

- Offering well-attended concerts, dances, and workshops, including important community performances such as Canada Day and Remembrance Day
- Functioning as a music hub by coordinating practice space for other community music/art groups.
- Loaning expensive and difficult-to-obtain instruments to school, community groups, and musicians who may not otherwise be able to afford these instruments.
- Working with the local school music teachers to support and promote music
  development in young musicians in the community, both through mentoring and
  through "sitting in" with the high school bands in practices and performances.
- Liaising with teachers to help identify and support promising young musicians who would benefit from more advanced music opportunities of Bandemonium that are not available in the current school programs.

As part of the Bandemonium Music Society's mandate to provide a vehicle for musicians of all ages to play music and receive musical instruction on Salt Spring Island, regardless of financial need or ability, the Society provides bursaries, fee waivers, and student fee discounts valued in 2023-2024 at \$1200. The Bandemonium Board believes that making music performance and instruction available to all who wish to participate, regardless of financial need, is fundamental to equitably expanding access and removing barriers to musical opportunities.

Bandemonium Music Society of Salt Spring CRD Grant-in-Aid Application February 5, 2024 Page 3

The Society is reaching out to the CRD for support as it rebuilds its finances and membership base. These were significantly impacted by the Covid shutdowns, rising costs of rental space on the island, and the drawdown of reserves to pay director salaries during Covid.

Helmed by a dedicated volunteer board that is deeply committed to nurturing, growing, and promoting intergenerational and multigenerational swing and concert music in our community, we believe that the CRD's financial support would significantly contribute to Bandemonium's long-standing mandate to support and enrich musical life in our community.

We also believe, especially with the CRD's support, that we will be on a positive path to sustainability that will allow Bandemonium to continue to offer swing and concert band music opportunities in our rural community for the decades to come.

# 2023-2024 Workshop and Performance Project Typical/Expected Costs (Project Budget)

Event	Cost Categories	Cost Per	Total All
Performance (1) Swing Wkshp (1)	Advertising (x2) Hall Rental (x2) Honouraria (x2)	300 400 400	600 800 800
Subtotal Costs (2)	11011041414 (12)	400	\$2400
Improv Wkshp (1)	Advertising (soc. media only) Facility Rental Honouraria	o 50 300	o 50 300
Subtotal Costs (1)			350
Total Costs (3)			\$2750

# Please remember to attach:

- 1. Project budget
- 2. Financial statement for your organization

BANDEMONIUM MUSIC SOCIETY		As of August 31, 2023
Revenue & Expense		
September 2022 through August 2023		
Ordinary Income/Expense		
Income		
Advertising	\$100	Sandwich board rental
Concessions	\$0	V00 946 9 85 940 0 000
Contributions - Tax Receipt	\$0	
Contributions	\$900	Country Grocer Save-a-Tape
Fall Fair	\$0	
BC Gaming Grant	\$6,500	
Membership Dues	\$5,675	
Ticket Proceeds	\$6,619	
Rent Sublease	\$548	Marimba Band
Total Income	\$20,342	
Expense		
Advertising & Publicity	\$965	
Awards	\$0	
Concert Expenses	\$142	
Concessions	\$0	
Equipment Maintenance	\$495	Piano Move, Tuba Repair
Equipment Purchase	\$0	
Fundraising	\$0	
Gifts	\$138	
Guest Artists	\$828	
Music - Concert Band	\$352	
Music - Swing Shift	\$429	
Office Expenses	\$332	
Payroll	\$18,200	
Rehearsal Space	\$4,404	SIMS
Rent (Venues)	\$1,552	
Society Fees	\$0	
	\$27,836	
Net Ordinary Income	(\$7,495)	
Other Income/Expense		
Interest Earned	\$27	
Net Other Income/Expense	\$27	
Net Income	(\$7,468)	

The Circle SS Education Society Making a difference...together

Capital Regional District

Grant-In-Aid Application Form

FOR ELECTORAL AREAS ONLY:

Juan de Fuca
Salt Spring Island
Southern Gulf Islands

[Revised November 16, 2012]

## **CRD GRANT-IN-AID APPLICATION FORM**

Grants-In-Aid are for the CRD Electoral Areas only: Juan de Fuca, Salt Spring Island, and Southern Gulf Islands

1.	Submitted By	
Name and Address of Applicant: The Circle Sa		/
100-125B Ra	inbow Road	
SSI, BC V8K	2V5	
Contact(s): Janine Fernandes-Hayden	250-537-1336	
(name)	(phone)	(fax)
executivedirector@thecircleeducat	ion.org	
Email address		
Contact(s): Eric Ellis		
(name)	(phone)	(fax)
Email address		
Application	on Summary	
Project or purpose for which you require assist	ance:	
Capacity development and training package	to leverage technical expert	ise in both Google
Workspace and Keela to coach and support	our team to better learn and	
software platforms to the best benefit of our s	pecific needs and goals.	
Amount of grant requested \$ 3,000.00		
To the best of my knowledge, all of the information and correct. Furthermore, I hereby cert  • NOT being made on behalf of an indu  • NOT available for the personal benefishareholder	ify that this application fo istrial, commercial, or bus	r assistance is: siness undertaking
24/1	Executive Director	
(signature of authorized signatory)	(title)	
Janine Fernandes-Hayden		
(print name)		

#### **Applicant Profile**

1. Please describe the services / benefits that your organization provides to the community. Are these services / benefits available to the community from another organization or agency?

The Circle Salt Spring Education Society fosters healthy relationships in order to promote communities free of violence, bullying, discrimination, assault and abuse. We do this by delivering innovative, evidence-based, social-emotional educational programs for children, youth and adults, and by inspiring and training others to deliver our programs. Our programs include The Empathy Project (grades 3-5) and The Respect Project (grades 6-8) which are two in-class programs, as well as our afterschool program, Pass It On (one for boys and one for girls). In addition to working directly with youth, The Circle Education also provides professional development and facilitator training. The Circle Education also engages in public outreach opportunities and collaborates across sectors in working groups, discussions and initiatives that address the health and well-being of local youth.

2. Describe the geographic area that receives services or benefits from your organization.

The primary beneficiaries of The Circle Education's work are students and youth living on Salt Spring Island.

3. Is your organization voluntary and non-profit? NO YES

Please detail any remuneration paid, or funds otherwise made available to members, officers, etc. of your organization.

Members of The Circle Education do not receive any financial renumeration for their work with the organization.

Please indicate the number of members / volunteers in your organization and how long your organization has been in operation.

The work of the organization is effected by three part-time staff who run the operations and 4 paid facilitators who deliver the programs. The Circle Education has a board of 5 members. It has volunteers who offer support for the coordination of fundraisers and special events, as well as the programs themselves. The organization has been in operation since 1996.

### **Project / Proposal Profile**

1.	Assistance is being requested for:	
	capital project and / or equipment	
	special event	
	other purpose (Capacity-building	

2. Please describe the proposal for which you are requesting assistance. Attach additional information if required.

Attached.

3. Please describe how this proposal will benefit the community.

This training and capacity building will enable The Circle Salt Spring Education to use its limited public and donor dollars in the most accountable way, as well as ensure that the needs of the community and in particular, the youth, are effectively met.

### **Funding and Financial Information**

- 1. Attach supporting financial information, i.e., budget / financial report. Ensure the following information is clearly itemized;
  - o project budget,
  - grants / funding from other sources,
  - funding contributed by applicant through fund raising activities or other sources of revenue and,
  - o financial statement that itemizes total expenses for the fiscal year, including any monies and/or benefits paid to members or officers.
- 2. Have you applied for a grant / funding from another source(s)? NO OYES

  If yes, complete the following chart. If no, please explain There are very few avenues for capacity-building funds. We have applied elsewhere for our programs.

Name of Grant or Funding Agency	S A	Status of Grant Application				
	\$ Amount Applied For	Approved (Y)	Denied (Y)	Pending (Y)		
		0	0	0		
		0	0	0		
		0	0	0		
		0	0	0		

3.	Have you received assistance (grant in aid / waiving of fees, etc.), from the CRD in
	previous years?

ONO	<b>⊙</b> YES	If ves.	please	complete	the	following	chart.
	(-)	· · · · · · · · · · · · · · · · · · ·	piodoo	COMPICE	4110	101101111119	OLIOL C

\$ Amount	Purpose for which assistance was used
\$ 4,000.00	Pass It On Program Development Funds
\$ 5,000.00	2023-2027 Strategic Plan
	\$ 4,000.00

<ol><li>Does your organization</li></ol>	4.	Does	vour	organization
--	----	------	------	--------------

Offer direct financial assistance to individuals or families?	O Yes	<ul><li>No</li></ul>
Provide services that fall within the mandate of either a senior government or a local service agency?	O Yes	<ul><li>No</li></ul>
Provide an opportunity for individuals to make direct Contributions to the project (e.g., fundraising for the project?	<ul><li>Yes</li></ul>	O No
Or, is your organization:		
part of a Provincial or National fund raising campaign?	O Yes	No
The information provided in Section 4 is for data collection purposes.		

# Followup:

Please refer to Page 6 of the *Grant-In-Aid - Application Completion Guide* regarding the following:

## 1. Acknowledgement

## 2. Reporting



March 12, 2024

Local Community Commission Capital Regional District, SSI 108-121 McPhillips Avenue



To the Members of the SSI Local Community Commission,

On behalf of The Circle Salt Spring Education Society, please accept this grant application for a CRD Grant-In-Aid.

We are requesting \$3000 for time-defined, short-term capacity support. Enclosed you will find:

- A completed application form
- Financial statements for the current fiscal year
- Project budget/quote

If you have any questions or if additional information is required, please do not hesitate to contact me.

Thank you for your consideration of this application.

Regards,

Janine Fernandes-Hayden

### **Project/Proposal Profile**

2. Please describe the proposal for which you are requesting assistance.

In the Spring of 2023, with the loss of key staff, the org began reassessing its admin systems in an attempt to become more efficient. We hired Alignment Ops to help us to leverage process and technology to be more effective. Specifically, they transitioned the organization to a more comprehensive communications platform - Google Workpace to remove the need for our standalone Dropbox server, to provide easier email management, smoother collaboration between team members, and more robust and centralized administrative controls for our organization. Additionally, they implemented a donor and stakeholder management platform, Keela, as a centralized location for all of our donor and other important stakeholder information and communications, a key feature being that it had built-in communication tools and newsletter features comparable to Mailchimp to better centralize communications and engagement initiatives.

Both migrations are important steps towards becoming a digitally mature and resilient agency. However, there is still a need for skill training and capacity development for the team at The Circle with respect to the use of each platform in order for our agency to fully leverage this investment of time and financial resources.

We would like to engage Alignment Ops to further support our team to continue to leverage these tools and build our internal operations capacity. Specifically, we would like to engage Alignment Ops for a capacity development and training package where the team would leverage their technical expertise in both Google Workspace and Keela to coach and support our team to better learn and adopt these software platforms to the best benefit of our specific needs and goals. Through this support Alignment Ops would provide training and support in:

- Google Workspace and Keela technical function and setup
- Planning and executing technology and operations improvement projects and implementations
- Creating accessible and robust operations documentation (SOPs)
- System refinement processes and best practice

This training will be invaluable in building the internal capacity of our small-but-mighty agency now and for years to come.

Note that the request is for 6 months of support at a rate of \$500/month. The organization feels that this is sufficient time for adequate training and the laying down of a solid foundation with these new systems. The organization has not been able to replace its key admin support position. By re-aligning "leftover" resources, this proves to be a more cost-effective solution. The admin position was \$30/hour for 12 hours/week/52 weeks. The total cost for this realignment, including this piece of work, will have been \$13,000 total. Since last Spring, the organization has been able to manage with the one less staff, thanks to these changes.

# Please remember to attach:

- 1. Project budget
- 2. Financial statement for your organization

# Appendix A

Vendor quote and budget

# Operations-as-a-Service

Align your vision and increase your impact with an Operations Team from Alignment Ops

Leverage the right people, experience, and technology to manage your business operations while creating elegant and efficient business systems that will propel your business forward and maximize your impact!

Your Operations Team will take care of all of your daily operational needs while providing guidance, expertise, and executive-level leadership to help your organization avoid roadblocks and ensure you are on the right strategic and operational track for maximum impact.

In addition to managing your current operational responsibilities, your Operations Team will continue to implement and refine the processes and tools in Keela and Google Workspace, and will develop and refine your operating procedures and training documentation.

Your Operations Team includes the below dedicated team members:

**Director of Operations - Strategic Direction and Systems Architecture** 



Rachel Flood is a technology enthusiast, operations consultant, and enterprise architect with over 20 years of experience in both for profit and non-profit settings. Rachel is an adept systems thinker and problem solver who is ready to put her expertise to work for your organization.

Operations Design Lead - Process Design and Implementation Specialist



Max Souders is an experienced administrator and system designer, and a dedicated researcher and analyst with over 5 years of experience in policy development, program management, and data analysis.

Operations Coordinator - Day-to-day Operations and Business Process Manager



Delanie Dyck is a skilled and seasoned management and administration professional with over 12 years of experience. Her solution-focused approach supports business development and long-term company growth.

# The Circle Education Society - Minimum Monthly Package

Your Operations Team is ready to hit the ground running to support The Circle to:

- Manage day-to-day operations and administrative tasks and responsibilities (eg. fulfilling inbound requests, business administration tasks, basic bookkeeping, etc)
- Continue to refine,troubleshoot, and implement processes for and tools available in both
   Keela and Google Workspace
- Continue to develop and refine the processes and standard operating procedures
- Provide big picture operations and technology strategy and best practice advice

For the equivalent investment required for an entry-level operations and administrative staff position, Alignment Ops Operations-as-a-Service provides Executive-level strategy alongside senior-level operations and administrative support.

The below package shows the minimum monthly agreement available with this offer. This can be customized to suit your requirements and anticipated workload, as needed. See terms below.

Minimum Monthly Agreement	ē		
	Hrs Included	Rate/hr	Total Fees
Director of Operations	1	200	\$200
Operations Design Lead	1	90	\$90
Operations Coordinator	4	50.	\$200
	,		\$490

#### **Terms**

- Each Business Operations-as-a-Service agreement has a 6-month minimum initial commitment, subsequently moving to a month to month commitment.
- At any time during our work together you can choose to increase or decrease the hours allocated to your team, to a minimum of \$490 in total fees per month, as long as your request to make a change is received at least 15 days before the end of the current month.
- Month-to-Month agreements can be terminated with at least 30 days written notice.
- Your Operations Coordinator is available for a maximum of 20 hrs per week.
- Your Operations Design Lead is available for a maximum of 6 hours per week.
- Your Director of Operations is available for a maximum of 4 hours per week.

# Appendix B

**Most Current Financials** 

# THE CIRCLE SALT SPRING EDUCATION SOCIETY Compiled Financial Information Year Ended July 31, 2023



#### **COMPILATION ENGAGEMENT REPORT**

To the Members of The Circle Salt Spring Education Society

On the basis of information provided by management, we have compiled the statement of financial position of The Circle Salt Spring Education Society as at July 31, 2023, and the statements of revenues and expenditures and changes in net assets for the year then ended, and Note 1, which describes the basis of accounting applied in the preparation of the compiled financial information ("financial information").

Management is responsible for the accompanying financial information, including the accuracy and completeness of the underlying information used to compile it and the selection of the basis of accounting.

We performed this engagement in accordance with Canadian Standard on Related Services (CSRS) 4200, *Compilation Engagements*, which requires us to comply with relevant ethical requirements. Our responsibility is to assist management in the preparation of the financial information.

We did not perform an audit engagement or a review engagement, nor were we required to perform procedures to verify the accuracy or completeness of the information provided by management. Accordingly, we do not express an audit opinion or a review conclusion, or provide any form of assurance on the financial information.

Readers are cautioned that the financial information may not be appropriate for their purposes.

Salt Spring Island, British Columbia November 9, 2023 MCLEAN, LIZOTTE, WHEADON AND COMPANY Chartered Professional Accountants

Mc Lean, Ligoto, Wheaden and Company

# THE CIRCLE SALT SPRING EDUCATION SOCIETY Statement of Financial Position July 31, 2023

		2023	 2022
ASSETS			
CURRENT			
Cash (Note 2)	\$	196,770	\$ 271,921
Accounts receivable		6,356	6,660
Goods and services tax recoverable		-	3,137
Prepaid expenses	-	3,062	 5,595
		206,188	287,313
INVESTMENT	_	45,000	 -
	\$	251,188	\$ 287,313
LIABILITIES AND NET ASSETS			
CURRENT			
Accounts payable	\$	4,864	\$ -
Wages payable		6,486	3,598
Deposits received		150	-
Goods and services tax payable	-	68	 -
		11,568	3,598
DEFERRED REVENUE (Note 3)	_	182,335	202,648
		193,903	206,246
NET ASSETS			
General		12,285	36,067
Internally restricted (Note 4)	_	45,000	 45,000
		57,285	81,067
	\$	251,188	\$ 287,313

#### ON BEHALF OF THE BOARD

Eric Ellis	Directo
Dan Adair	Directo

# THE CIRCLE SALT SPRING EDUCATION SOCIETY Statement of Revenues and Expenditures Year Ended July 31, 2023

		2023		2022
REVENUES				
Federal grants	\$	82,881	\$	78,162
Provincial grants	-	63,000	•	67,418
Municipal grants		12,479		17,436
Other grants		30,000		14,867
Donations		25,994		70,728
Revenue from operations		8,256		15,392
Investment income	-	103		
		222,713		264,003
EXPENSES				
Advertising and promotion		3,097		2,900
Insurance		2,871		2,495
Meals and entertainment		5,000		3,888
Office		33,032		14,094
Bursaries		500		_
Professional fees		2,000		-
Rental		15,420		28,066
Salaries and wages		156,657		147,501
Sub-contracts		17,338		25,113
Training		7,329		17,496
Travel		222		1,822
Utilities	-	3,029		3,101
	8	246,495		246,476
EXCESS (DEFICIENCY) OF REVENUES OVER EXPENSES	\$	(23,782)	\$	17,527

# THE CIRCLE SALT SPRING EDUCATION SOCIETY Statement of Changes in Net Assets Year Ended July 31, 2023

	General	Internally Restricted	2023	2022
NET ASSETS - BEGINNING OF YEAR DEFICIENCY OF REVENUES OVER	\$ 36,067	\$ 45,000	\$ 81,067	\$ 63,540
EXPENSES	 (23,782)		(23,782)	17,527
NET ASSETS - END OF YEAR	\$ 12,285	\$ 45,000	\$ 57,285	\$ 81,067

#### THE CIRCLE SALT SPRING EDUCATION SOCIETY

### Notes to Compiled Financial Information Year Ended July 31, 2023

#### 1. BASIS OF ACCOUNTING

The basis of accounting applied in the preparation of the statement of financial position of The Circle Salt Spring Education Society as at July 31, 2023, and the statements of revenues and expenditures and changes in net assets for the year then ended is the historical cost basis and reflects cash transactions with the addition of:

- Accounts receivable
- Prepaid expenses
- Investments recorded at cost
- Accounts payable and accrued liabilities
- · Deferred revenue

#### 2. CASH

Cash is comprised of:

	7	2023	2022	
Unrestricted cash Restricted cash	<b>\$</b>	14,435 182,335	\$	69,273 202,648
	\$	196,770	\$	271,921

#### 3. DEFERRED REVENUE

Deferred revenue is comprised of:

BC Gaming grant funds	\$	61,082	\$	58,582
Pass It On Boys Program		10,000		10,000
Various grants	R	111,253		134,066
	<u>\$</u>	182,335	\$	202,648

#### 4. INTERNALLY RESTRICTED

 2023	2022
\$ 45,000 -	\$ 45,000 -
\$ 45,000	\$ 45,000

2022

2023

Internally restricted funds were set aside by a board motion in July 2021 for \$30,000, and increased to \$45,000 on July 19, 2022 as a contingency reserve.

# THE CIRCLE SALT SPRING EDUCATION SOCIETY Notes to Compiled Financial Information Year Ended July 31, 2023

#### 5. REMUNERATION

On November 28, 2016, the new British Columbia Societies Act came into force. Included in the new Act is a requirement to disclose the remuneration paid to all directors, the ten highest paid employees and all contractors who are paid at least \$75,000 annually.

During the year, the Society did not pay any remuneration in excess of \$75,000 to any one director, employee, or contractor.

#### 6. COMPARATIVE FIGURES

The prior year comparative figures were presented by the treasurer of the Society and some of the figures have been reclassified to conform to the current year's presentation.

Wagon Weel Housing Society Making a difference...together

**Capital Regional District** 

**Grant-In-Aid Application Form** 

# **FOR ELECTORAL AREAS ONLY:**

Juan de Fuca

Salt Spring Island

**Southern Gulf Islands** 

[Revised November 16, 2012]



## **CRD GRANT-IN-AID APPLICATION FORM**

Grants-In-Aid are for the CRD Electoral Areas only: Juan de Fuca, Salt Spring Island, and Southern Gulf Islands

	mitted By WHELL HOUSING SOCIETY * AWMAILL Dr.
Contact(s). Lerie Peauviane (name)	73C 18K 1M4 250 531-1027 (phone) (fax)
Email address  Contact(s):	(phone) (fax)
* Email-address The haundro mat + 3	SSI Say Exchang
Application Su  Project or purpose for which you require assistance:  Amount of grant requested \$_2500	mmary
To the best of my knowledge, all of the information true and correct. Furthermore, I hereby certify that  • NOT being made on behalf of an industrial  • NOT available for the personal benefit of an shareholder	It this application for assistance is: , commercial, or business undertaking
(signature of authorized signatory) (tit	Secretary Mair
M. Cherie Geauvrau (print name)	

## **Applicant Profile**

1. Please describe the services / benefits that your organization provides to the community. Are these services / benefits available to the community from another organization or agency?

As the only Laundromat / Public Shower facility on SSI we provide theressential Services to our whole community.

Satt Spring Island

2. Describe the geographic area that receives services or benefits from your organization.

3. Is your organization voluntary and non-profit? NO NO NO

Please detail any remuneration paid, or funds otherwise made available to members, officers, etc. of your organization.

All volunteer organization. We employ 3 people at the Laundromat.

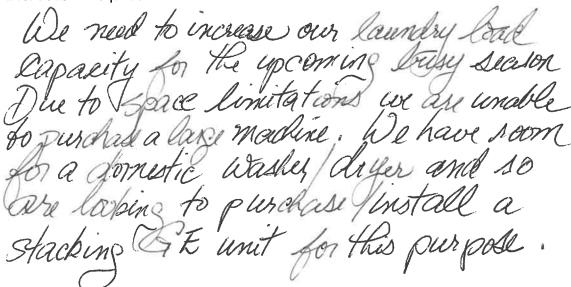
Please indicate the number of members / volunteers in your organization and how long your organization has been in operation.

Ancorporated May 11 2017 10 Solunteers

### **Project / Proposal Profile**

1.	Assistance is being requested for:	
	capital project and / or equipment	
	special event	
	other purpose (	

2. Please describe the proposal for which you are requesting assistance. Attach additional information if required.



3. Please describe how this proposal will benefit the community.

Having more laundry load capacity allows us to serve our community better during the busy months.

### Funding and Financial Information

- 1. Attach supporting financial information, i.e., budget / financial report. Ensure the following information is clearly itemized;
  - o project budget,
  - o grants / funding from other sources,
  - o funding contributed by applicant through fund raising activities or other sources of revenue and,
  - o financial statement that itemizes total expenses for the fiscal year, including any monies and/or benefits paid to members or officers.

2.	Have you applied for a grant / funding from another source(s)?	ONO	YES	
	If yes, complete the following chart. If no, please explain			
				_

N	© A a	Status	of Grant Applic	cation
Name of Grant or Funding Agency	\$ Amount Applied For	Approved (Y)	Denied (Y)	Pending (Y)
Houlth Sciences	te	0	0	0
Association	9,000	0	0	0
	// ***	0	0	0
		0	0	0

3.	Have you received assistance (grant in aid / waiving of fees, etc.), from the CRD in
	previous years?

NO YES..... If yes, please complete the following chart.

Year	\$ Amount	Purpose for which assistance was used
2020	73500.	Shower Tiles @ Laundroma

4.	Does	your	orgar	nization:
----	------	------	-------	-----------

Offer direct financial assistance to individuals or families?	O Yes ON	0
Provide services that fall within the mandate of either a senior government or a local service agency?	O Yes ØN	0
Provide an opportunity for individuals to make direct Contributions to the project (e.g., fundraising for the project?	Yes ON	O
Or, is your organization:	/	ger "
part of a Provincial or National fund raising campaign?	O Yes ⊘N	0
The information provided in Section 4 is for data collection purposes.		

### Followup:

Please refer to Page 6 of the *Grant-In-Aid - Application Completion Guide* regarding the following:

## 1. Acknowledgement

### 2. Reporting

Project Proposal

Project Proposal

I unit G.E. Stacking Washer/Dryes #1850,—

Shipping & Installation #650.—

# 2500.—

WAGON WHEEL HOUSING SOCIETY

Compiled Financial Information

Year Ended September 30, 2023



#### COMPILATION ENGAGEMENT REPORT

To the Management of Wagon Wheel Housing Society

On the basis of information provided by management, we have compiled the statement of financial position of Wagon Wheel Housing Society as at September 30, 2023, and the statements of revenues and expenditures and changes in net assets for the year then ended, and Note 1, which describes the basis of accounting applied in the preparation of the compiled financial information ("financial information").

Management is responsible for the accompanying financial information, including the accuracy and completeness of the underlying information used to compile it and the selection of the basis of accounting.

We performed this engagement in accordance with Canadian Standard on Related Services (CSRS) 4200, Compilation Engagements, which requires us to comply with relevant ethical requirements. Our responsibility is to assist management in the preparation of the financial information.

We did not perform an audit engagement or a review engagement, nor were we required to perform procedures to verify the accuracy or completeness of the information provided by management. Accordingly, we do not express an audit opinion or a review conclusion, or provide any form of assurance on the financial information.

Readers are cautioned that the financial information may not be appropriate for their purposes.

Salt Spring Island, British Columbia January 25, 2024 MCLEAN, LIZOTTE, WHEADON AND COMPANY Chartered Professional Accountants

Makean, Ligoto, Wheaden and Company

### **WAGON WHEEL HOUSING SOCIETY**

# **Statement of Financial Position September 30, 2023**

		2023		2022	
ASSETS					
CURRENT					
Cash Goods and services tax recoverable	\$	10,874 4,232	\$	10,399 28	
		15,106		10,427	
PROPERTY, PLANT AND EQUIPMENT (Note 2)	Ŷ <del>===</del>	136,726		153,227	
	\$	151,832	\$	163,654	
LIABILITIES AND NET ASSETS					
CURRENT					
Accounts payable	\$	4,748	\$	4,122	
Employee deductions payable		725		3,200	
Due to related parties (Note 3)	-	126,100		73,500	
		131,573		80,822	
NET ASSETS	-	20,260		82,832	
	\$	151,833	\$	163,654	

APPROVED BY THE DIREC	CTO	ΩR
-----------------------	-----	----

	Director

# WAGON WHEEL HOUSING SOCIETY Statement of Revenues and Expenditures Year Ended September 30, 2023

		2023		2022	
REVENUES	\$	116,384	\$	129,052	
FEES		50		250	
EXPENSES					
Advertising and promotion		8,111		8,106	
Amortization		16,502		20,216	
Insurance		4,375		_	
Interest and bank charges		12,106		5,673	
Legal fees		2,300		2,000	
Memberships		1,274		1,274	
Office		3,181		2,054	
Professional fees		4,917		5,195	
Rental		39,327		31,583	
Repairs and maintenance		1,820		6,000	
Salaries and wages		60,617		65,675	
Supplies		9,848		6,225	
Travel		133		170	
Utilities		14,495	-	10,237	
	c <del></del>	179,006		164,408	
EXCESS OF REVENUES OVER EXPENSES	\$	(62,572)	\$	(35, 106)	

# WAGON WHEEL HOUSING SOCIETY Statement of Changes in Net Assets Year Ended September 30, 2023

	2023	2022
NET ASSETS - BEGINNING OF YEAR DEFICIENCY OF REVENUES OVER EXPENSES	\$ 82,832 \$ (62,572)	117,938 (35,106)
NET ASSETS - END OF YEAR	\$ 20,260 \$	82,832

## WAGON WHEEL HOUSING SOCIETY Notes to Compiled Financial Information Year Ended September 30, 2023

#### 1. BASIS OF ACCOUNTING

The basis of accounting applied in the preparation of the statement of financial position of Wagon Wheel Housing Society as at September 30, 2023, and the statements of revenues and expenditures and changes in net assets for the year then ended is the historical cost basis and reflects cash transactions with the addition of:

- Property, plant and equipment is recorded at historical cost and amortized on a declining balance method;
- Accounts payable and accrued liabilities.

#### 2. PROPERTY, PLANT AND EQUIPMENT

	 Cost	cumulated nortization	 2023 et book value	2022 Net book value
Buildings Equipment Motor vehicles	\$ 99,098 90,435 7,608	\$ 11,411 44,132 4,998	\$ 87,687 46,303 2,610	\$ 91,341 57,878 3,728
Computer equipment	\$ 1,384 198,525	\$ 1,258 61,799	\$ 126 136,726	\$ 280 153,227

#### 3. DUE TO RELATED PARTIES

		2023	2022
	-	2023	2022
Current portion due to related party Due to (from) Cherie Geauvreau	\$	126,100	\$ 73,500

Advances from a related Board member have no set repayment terms.

Making a difference...together

Copper Kettle

#### **Capital Regional District**

Grant-In-Aid Application Form

#### **FOR ELECTORAL AREAS ONLY:**

Juan de Fuca
Salt Spring Island
Southern Gulf Islands

[Revised November 16, 2012]



#### **CRD GRANT-IN-AID APPLICATION FORM**

Grants-In-Aid are for the CRD Electoral Areas only: Juan de Fuca, Salt Spring Island, and Southern Gulf Islands

	Application S	Submitted By	17	
	Name and Address of Applicant:	r Kettle Comm	runity tartu	41
		Lawnhill D	rive	
	N 2 - So	alt 3 pring Solo	and be	i <i>l</i>
	Contact(s): Cherie Granvicane			
	(name)	(phone)	(fax)	
	Email address			
	Contact(s): <u>Pwel Flortiom</u>			
	(name)	(phone)	(fax)	
I		. ,		
	Email address			
L				
Γ				_
	Application	Summary		
	Project or purpose for which you require assistan	ce:		
	Amount of grant requested \$ 5,000			
	To the best of my knowledge, all of the inform true and correct. Furthermore, I hereby certify			S
	<ul> <li>NOT being made on behalf of an indust</li> </ul>			g
	NOT available for the personal benefit of the per	of any individual, propi	rietor, member or	
	shareholder			
	nn	11		
	Masian	Admini	stratos	
	(signature of authorized signatory)	(title)	STOCK TO	
	Il Maria Com Com			
	(print name)			

#### **Applicant Profile**

1. Please describe the services / benefits that your organization provides to the community. Are these services / benefits available to the community from another organization or agency?

Copper Kettle carrently provides:

frewood, produce from our community guder,

Country Grocer grocery cards, grocery shopping

and delivery, re-distribution of donated food

4-5 days a week, and networking of goods,

services, information, housing and people.

2. Describe the geographic area that receives services or benefits from your organization.



3. Is your organization voluntary and non-profit? NO YES

Please detail any remuneration paid, or funds otherwise made available to members, officers, etc. of your organization.



Please indicate the number of members / volunteers in your organization and how long your organization has been in operation.

we have had hundreds of volunteers over time ... since 2002

#### **Project / Proposal Profile**

Assistance is being requested for:

capital project and / or equipment

special event

other purpose (

2. Please describe the proposal for which you are requesting assistance. Attach additional information if required.

Country Stocer Sift Cards

We are asking to purchase 100 x \$50. gift cards to Country Stocer. Total: \$5,000. - towards this very Crucial program.

In 2023 we issued 385 x#60. gift cards to folks who need this help.

3. Please describe how this proposal will benefit the community.

Helps buy tood.

#### **Funding and Financial Information**

- 1. Attach supporting financial information, i.e., budget / financial report. Ensure the following information is clearly itemized;
  - o project budget,
  - o grants / funding from other sources,
  - funding contributed by applicant through fund raising activities or other sources of revenue and,
  - o financial statement that itemizes total expenses for the fiscal year, including any monies and/or benefits paid to members or officers.

2.	Have you applied for a grant / funding from another source(s)?	ONO	<b>O</b> YES	
	If yes, complete the following chart. If no, please explain			-

Name of Court on Familia	¢ A	Status	of Grant Appli	cation
Name of Grant or Funding Agency	\$ Amount Applied For	Approved (Y)	Denied (Y)	Pending (Y)
SSI Women's Inst.	\$500-	0	0	0
Painters Guild	#900	0	0	0
Festival of Trees	6/000-	0	0	0
Firefighter's Assoc	1,500.	0	0	0

3. Have you received assistance (grant in aid / waiving of fees, etc.), from the CRD in previous years?

NO OYES..... If yes, please complete the following chart.

Year	\$ Amount	Purpose for which assistance was used
2023	5000	food gift card program

4. Does your organization:

Offer direct financial assistance to individuals or families?	O Yes Ø	No
Provide services that fall within the mandate of either a senior government or a local service agency?	O Yes O	Ν̈́ο
Provide an opportunity for individuals to make direct Contributions to the project (e.g., fundraising for the project?	OYes O	No
Or, is your organization:		
part of a Provincial or National fund raising campaign?	O Yes O	No

The information provided in Section 4 is for data collection purposes.

#### Followup:

Please refer to Page 6 of the **Grant-In-Aid - Application Completion Guide** regarding the following:

- 1. Acknowledgement
- 2. Reporting

#### Please remember to attach:

- 1. Project budget
- 2. Financial statement for your organization

116 FULFORD - GANGES RD SALT SPRING ISL., B.C. V8K2S4



BMMEC13100\_3312310\_002 E D 0000

00382

2

THE COPPER KETTLE
151 LAWNHILL DR

SALT SPRING ISLAND BC V8K 1M9

#### **Business Banking**



**Your Branch** SALT SPRING ISLAND Transit number: 0715

For questions about your statement call (250) 537-5524

**Direct Banking** 1-877-262-5907 www.bmo.com

#### **Business Banking statement**

For the period ending February 09, 2024



#### Summary of account

Account	Opening balance (\$)	Total amounts  debited (\$)	Total amounts * credited (\$)	Closing balance (\$) on Feb 09, 2024
Community Account	4,973.91	1,736.99	2,527.86	5,764.78

#### Transaction details

Date	Description	Amounts debited Amounts credited from your account (\$) to your account (\$)	
	•	7-1-1-1-1-1-1-1-1-1-1-1-1-1-1-1-1-1-1-1	bolditte (\$)

Community Account

Business name: THE COPPER KETTLE

Jan 10	Opening balance		4,973.91
Jan 11	Cheque, NO.925	130.49 O- t-10	4,843.42
Jan 15	Deposit	donotion Gill 300.00	5;143.42
Jan 16	Deposit	100.00	5,243.42
Jan 19	ABM Withdrawal, 116 FULFORD-GA	ast cards 500.00	4,743.42
Jan 23	Cheque, NO.927	<b>7 0</b> 100.00	4,643.42
Jan 23	Deposit	conotion 50.00	4,693.42
Jan 29	Transfer, 0715-8958-851	Elotival of Trees 10 907.50	5,600.92
Jan 29	Deposit	Worker Last tales 500.00	6,100.92
Jan 29	Direct Deposit, 123 ENTERPRISES AP /CC	Country 6 noca 550.36	6,651.28
Jan 31	Maintenance Fee, MAINTENANCE FEE \$2.50	2.50	6,648.78
Jan 31	Statement Fee	4.00	6,644.78

continued

A member of BMO Financial Group

JTA9541368-0000763-00382-0001-0001-00-

#### Transaction details (continued)

Date	Description	Amounts d from your acco		Amounts credited to your account (\$)	Balance (\$)
	Community Account				(continued)
Feb 02	Deposit			donation 100.00	6,744.78
Feb 02	ABM Withdrawal, 116 FULFORD-GA	aitt cards	500.00		6,244.78
Feb 07	Deposit	0	*************	donation 20.00	6,264.78
Feb 09	ABM Withdrawal, 116 FULFORD-GA	aift auras	500.00		5,764.78
Feb 09	Closing totals	1,	,736.99	2,527.86	
Number	of items processed		7.	8	



# G.I. Community Radio

# Capital Regional District Grant-In-Aid Application Form FOR ELECTORAL AREAS ONLY:

Juan de Fuca
Salt Spring Island
Southern Gulf Islands

[Revised November 16, 2012]

#### **CRD GRANT-IN-AID APPLICATION FORM**

Grants-in-Aid are for the CRD Electoral Areas only: Juan de Fuca, Salt Spring Island, and Southern Gulf Islands

	Ap	olication Submitted By	
Name and Addr	ress of Applicant: <u>G</u>	If Island Community Radio Soc	ciety (GICRS)
	SI	MMS, 200 Rainbow Road	
	Sa	It Spring Island	
Contact(s): Dar	mian Inwood		
(nar	ne)	(phone)	(fax)
	sident@gicrs.ca		
	ail address		
Contact(s): Dav		(phono)	(fax)
(nar	•	(phone)	(fax)
	surer@gicrs.ca ail address		
	an address		
	A	pplication Summary	
D:			
Project or purpo	se for which you req		naman ah Bankana da
144 1 11		in lie maat alir amardanav raei	
			ponse obligations under ou
CRTC license.	This requires two m	ajor components: battery and good equipment to provide CAP (	generators to ensure
CRTC license. continuity durir	This requires two m	ajor components: battery and	generators to ensure
CRTC license. continuity durir compliant eme	This requires two many power outages; a rgency alerting	ajor components: battery and one equipment to provide CAP (	generators to ensure
CRTC license. continuity durir compliant eme	This requires two mages; a	ajor components: battery and one equipment to provide CAP (	generators to ensure
CRTC license. continuity durir compliant eme	This requires two many power outages; a rgency alerting	ajor components: battery and one equipment to provide CAP (	generators to ensure
CRTC license. continuity durir compliant eme	This requires two many power outages; a property alerting requested \$2,770	ajor components: battery and one equipment to provide CAP (	generators to ensure Common Alerting Protocol
CRTC license. continuity durir compliant eme  Amount of grant	This requires two many power outages; a ergency alerting requested \$2,770 my knowledge, all of	ajor components: battery and condequipment to provide CAP (	generators to ensure Common Alerting Protocol;
CRTC license. continuity durir compliant eme Amount of grant To the best of r true and correct	This requires two many power outages; as requested \$2,770 my knowledge, all out. Furthermore, I have	ajor components: battery and condequipment to provide CAP ( .00  of the information that is provereby certify that this applica	generators to ensure Common Alerting Protocol)  rided in this application is tion for assistance is:
CRTC license. continuity durir compliant eme  Amount of grant  To the best of r true and correct  NOT bei	This requires two many power outages; a property alerting requested \$2,770 my knowledge, all out. Furthermore, I have made on behalf	ajor components: battery and condequipment to provide CAP (  .00  of the information that is provereby certify that this application an industrial, commercial,	generators to ensure Common Alerting Protocol)  rided in this application is tion for assistance is: , or business undertaking
CRTC license. continuity durir compliant eme  Amount of grant  To the best of r true and correct  NOT bei	This requires two many power outages; as requested \$ 2,770 my knowledge, all out. Furthermore, I have made on behalf allable for the person	ajor components: battery and condequipment to provide CAP ( .00  of the information that is provereby certify that this applica	generators to ensure Common Alerting Protocol)  rided in this application is tion for assistance is: , or business undertaking
CRTC license. continuity durir compliant eme  Amount of grant  To the best of r true and correct  NOT bei NOT ava	This requires two many power outages; as requested \$ 2,770 my knowledge, all out. Furthermore, I have made on behalf allable for the person	ajor components: battery and condequipment to provide CAP (  .00  of the information that is provereby certify that this application an industrial, commercial,	generators to ensure Common Alerting Protocol)  rided in this application is tion for assistance is: , or business undertaking
CRTC license. continuity durir compliant eme  Amount of grant  To the best of r true and correct  NOT bei NOT ava	This requires two many power outages; as requested \$ 2,770 my knowledge, all out. Furthermore, I have made on behalf allable for the person	ajor components: battery and condequipment to provide CAP (  .00  of the information that is provereby certify that this application an industrial, commercial,	generators to ensure Common Alerting Protocol)  rided in this application is tion for assistance is: , or business undertaking
CRTC license. continuity durir compliant eme  Amount of grant  To the best of r true and correct  NOT bei NOT ava shareho	This requires two many power outages; a requested \$ 2,770 my knowledge, all out. Furthermore, I have made on behalf allable for the personal output.	ajor components: battery and one equipment to provide CAP ( .00  of the information that is provereby certify that this application of an industrial, commercial, anal benefit of any individual,	generators to ensure Common Alerting Protocol)  rided in this application is tion for assistance is: , or business undertaking
CRTC license. continuity durir compliant eme  Amount of grant  To the best of r true and correct  NOT bei NOT ava shareho	This requires two many power outages; as requested \$ 2,770 my knowledge, all out. Furthermore, I have made on behalf allable for the person	ajor components: battery and one equipment to provide CAP ( .00  of the information that is provereby certify that this application of an industrial, commercial, anal benefit of any individual,	generators to ensure Common Alerting Protocol  rided in this application is tion for assistance is: , or business undertaking
CRTC license. continuity durir compliant eme  Amount of grant  To the best of r true and correct  NOT bei NOT ava shareho	This requires two many power outages; a requested \$ 2,770 my knowledge, all out. Furthermore, I have made on behalf allable for the personal output.	ajor components: battery and one equipment to provide CAP ( .00  of the information that is provereby certify that this application of an industrial, commercial, and benefit of any individual,	generators to ensure Common Alerting Protocol  rided in this application is tion for assistance is: , or business undertaking
CRTC license. continuity durir compliant eme  Amount of grant  To the best of r true and correct  NOT bei NOT ava shareho	This requires two many power outages; a requested \$ 2,770 my knowledge, all out. Furthermore, I have made on behalf allable for the personal output.	ajor components: battery and one equipment to provide CAP ( .00  of the information that is provereby certify that this application of an industrial, commercial, and benefit of any individual,	generators to ensure Common Alerting Protocol)  rided in this application is tion for assistance is: , or business undertaking

#### **Applicant Profile**

1. Please describe the services / benefits that your organization provides to the community. Are these services / benefits available to the community from another organization or agency?

Once we commence broadcasting in the spring of 2024 we will provide Gulf Island specific radio and podcast programs, many hosted by local programmers. Our primary focus is to provide island specific programs dealing with news, traffic, issues, and music particular to the Gulf Islands. There is no other radio station provding this type of audio-baaed resources, as other radio stations available on the islands are from major markets / the United States and have a commercial - rather than community - focus. There is one online service and one newspaper that provide some of this coverage but only for Salt Spring. It basically print vs audio based

2. Describe the geographic area that receives services or benefits from your organization.

As per our mandate and our CRTC license we are squarely and exclusively focused on Salt Spring, Mayne, Galiano, Pender and Saturna islands.

3. Is your organization voluntary and non-profit? NO

Please detail any remuneration paid, or funds otherwise made available to members, officers, etc. of your organization.

All personnel are volunteers and no remuneration is paid

Please indicate the number of members / volunteers in your organization and how long your organization has been in operation.

GICRS was incorporated under the Society Act in October, 2015. We have approximately 300 members and about 10 to 15 very active volunteers

#### **Project / Proposal Profile**

1. Assistance is being requested for:

```
capital project and / or equipment
special event
other purpose (CAPITAL EQUIPMENT (couldn't check first item in PDF)
```

2. Please describe the proposal for which you are requesting assistance. Attach additional information if required.

We require assistance with equipment procurement to ensure that we are able to meet our emergency response obligations. This requires special hardware for us to receive national alerts that are automatically broadcast, as required. There are many ways - all quite technical - to meet this requirement. The option we have selected is based on hardware and services provided by another community radio station in Whitehorse, Yukon. In addition, in order to stay on the broadcast air during various weather events - sometimes related to the emergency broadcasts - we need to ensure that we can operate our studios during fluctuating or complete power outages. This will provide the necessary electrocity to power our computers, microphones, studio lights and conduit to our transmitters.

Our complete focus over the last 22 months was to raise funding in order to met the CRTC deadline of beginning broadcasting on the FM frequency within 24 months. We have raised well over \$50,000 in order to procure the highly specialized transmitters and attenna required to broadcast in such a mountainous terrain. All of this equipment has been specified, approved and ordered. However, as there are some additional expenses now being incurred as we get into transmitter equipment installation, natural in an endeavour of this size, we are left financially short on the emergency and power redundancy aspects of our operation

3. Please describe how this proposal will benefit the community.

One of the key criterion for both our CRTC approval and for community interest and involvement was emergency response. The significant power outage on 2018 reminded people that there was no truly local source of broadcast information for the Gulf Islands. In fact, thereafter in many of the neighborhood pods, ham radio became a topic of discussion to provide some of this during emergencies. The proposal that we are submitting for your consideration will greatly enhance GICRS's ability to provide audio based emergency information to residents and visitors of the Gulf Islands, and meet this vital need. It means we can broadvast government originated emergency information as well as being able to stay on the broadcast air even with significant power outages providing our listeners with up to date information on conditions and issues facing the islands during weather or other emergency events

#### **Funding and Financial Information**

- 1. Attach supporting financial information, i.e., budget / financial report. Ensure the following information is clearly itemized;
  - o project budget,
  - o grants / funding from other sources,
  - o funding contributed by applicant through fund raising activities or other sources of revenue and,
  - o financial statement that itemizes total expenses for the fiscal year, including any monies and/or benefits paid to members or officers.

2.	Have you applied for a grant / funding from another source(s)?	<b>⊙</b> NO	<b>O</b> YES
	If yes, complete the following chart. If no, please explain		
	Not enough room left to explain ourselves as only one line is pro-	ovided	

Name of Grant or Funding	\$ Amount	Status of Grant Application						
Agency	Applied For	Approved (Y)	Denied (Y)	Pending (Y)				
		0	0	0				
		0	0	0				
		0	0	0				
		0	0	0				

- 3. Have you received assistance (grant in aid / waiving of fees, etc.), from the CRD in previous years?
  - NO YES..... If yes, please complete the following chart.

Year	\$ Amount	Purpose for which assistance was used
2021	\$ 5,000.00	Broadcast studio equipment

4.	Does your organization:		
	Offer direct financial assistance to individuals or families?	O Yes	<ul><li>No</li></ul>
	Provide services that fall within the mandate of either a senior government or a local service agency?	O Yes	<ul><li>No</li></ul>
	Provide an opportunity for individuals to make direct Contributions to the project (e.g., fundraising for the project?	<ul><li>Yes</li></ul>	O No
	Or, is your organization:		
	part of a Provincial or National fund raising campaign?	O Yes	<ul><li>No</li></ul>
	The information provided in Section 4 is for data collection purposes.		

#### Followup:

Please refer to Page 6 of the *Grant-In-Aid - Application Completion Guide* regarding the following:

- 1. Acknowledgement
- 2. Reporting

#### Please remember to attach:

- 1. Project budget
- 2. Financial statement for your organization



# Capital Regional District Grant-In-Aid Application Form FOR ELECTORAL AREAS ONLY:

Juan de Fuca
Salt Spring Island
Southern Gulf Islands

[Revised November 16, 2012]

#### **CRD GRANT-IN-AID APPLICATION FORM**

Grants-In-Aid are for the CRD Electoral Areas only: Juan de Fuca, Salt Spring Island, and Southern Gulf Islands

-		
Application	n Submitted By	
Name and Address of Applicant: Gulf Island (	Community Radio Society (	GICRS)
SIMMS, 200	Rainbow Road	
Salt Spring	sland	
Contact(s): Damian Inwood		
(name)	(phone)	(fax)
president@gicrs.ca	. ,	, , ,
Email address		
Contact(s): David Crouch		
(name)	(phone)	(fax)
treasurer@gicrs.ca		
Email address		
Amalianti	ion Crimomonia	
Аррисац	on Summary	
Drainet ex purpose for which you require appir	tonos	
Project or purpose for which you require assis		obligations under our
We are looking for assistance to help us me CRTC license. This requires two major comp		
continuity during power outages; and equipm		
compliant emergency alerting		
Amount of grant requested \$2,770.00	-	
To the best of my knowledge, all of the info		
true and correct. Furthermore, I hereby cer		
<ul> <li>NOT being made on behalf of an inc</li> <li>NOT available for the personal bene</li> </ul>		
shareholder	int of any marriada, prop	ilotor, monibor or
1		
7/20/1		
	Treasurer	
(signature of authorized signatory)	(title)	
, , , , , , , , , , , , , , , , , , , ,	(·····)	
David Crouch		
(print name)		
/		

#### **Applicant Profile**

1. Please describe the services / benefits that your organization provides to the community. Are these services / benefits available to the community from another organization or agency?

Once we commence broadcasting in the spring of 2024 we will provide Gulf Island specific radio and podcast programs, many hosted by local programmers. Our primary focus is to provide island specific programs dealing with news, traffic, issues, and music particular to the Gulf Islands. There is no other radio station provding this type of audio-baaed resources, as other radio stations available on the islands are from major markets / the United States and have a commercial - rather than community - focus. There is one online service and one newspaper that provide some of this coverage but only for Salt Spring. It basically print vs audio based

2. Describe the geographic area that receives services or benefits from your organization.

As per our mandate and our CRTC license we are squarely and exclusively focused on Salt Spring, Mayne, Galiano, Pender and Saturna islands.

3. Is your organization voluntary and non-profit? 

NO 

NO 

YES

Please detail any remuneration paid, or funds otherwise made available to members, officers, etc. of your organization.

All personnel are volunteers and no remuneration is paid

Please indicate the number of members / volunteers in your organization and how long your organization has been in operation.

GICRS was incorporated under the Society Act in October, 2015. We have approximately 300 members and about 10 to 15 very active volunteers

#### **Project / Proposal Profile**

1. Assistance is being requested for:

```
capital project and / or equipment
special event
CAPITAL EQUIPMENT (couldn't check first item in PDF)
```

2. Please describe the proposal for which you are requesting assistance. Attach additional information if required.

We require assistance with equipment procurement to ensure that we are able to meet our emergency response obligations. This requires special hardware for us to receive national alerts that are automatically broadcast, as required. There are many ways - all quite technical - to meet this requirement. The option we have selected is based on hardware and services provided by another community radio station in Whitehorse, Yukon. In addition, in order to stay on the broadcast air during various weather events - sometimes related to the emergency broadcasts - we need to ensure that we can operate our studios during fluctuating or complete power outages. This will provide the necessary electrocity to power our computers, microphones, studio lights and conduit to our transmitters.

Our complete focus over the last 22 months was to raise funding in order to met the CRTC deadline of beginning broadcasting on the FM frequency within 24 months. We have raised well over \$50,000 in order to procure the highly specialized transmitters and attenna required to broadcast in such a mountainous terrain. All of this equipment has been specified, approved and ordered. However, as there are some additional expenses now being incurred as we get into transmitter equipment installation, natural in an endeavour of this size, we are left financially short on the emergency and power redundancy aspects of our operation

3. Please describe how this proposal will benefit the community.

One of the key criterion for both our CRTC approval and for community interest and involvement was emergency response. The significant power outage on 2018 reminded people that there was no truly local source of broadcast information for the Gulf Islands. In fact, thereafter in many of the neighborhood pods, ham radio became a topic of discussion to provide some of this during emergencies. The proposal that we are submitting for your consideration will greatly enhance GICRS's ability to provide audio based emergency information to residents and visitors of the Gulf Islands, and meet this vital need. It means we can broadvast government originated emergency information as well as being able to stay on the broadcast air even with significant power outages providing our listeners with up to date information on conditions and issues facing the islands during weather or other emergency events

#### **Funding and Financial Information**

- 1. Attach supporting financial information, i.e., budget / financial report. Ensure the following information is clearly itemized;
  - o project budget,
  - o grants / funding from other sources,
  - funding contributed by applicant through fund raising activities or other sources of revenue and,
  - financial statement that itemizes total expenses for the fiscal year, including any monies and/or benefits paid to members or officers.

2.	Have you applied for a grant / funding from another source(s)?	<b>⊙</b> NO	<b>O</b> YES	
	If yes, complete the following chart. If no, please explain			_
	Not enough room left to explain ourselves as only one line is pro-	ovided		

Name of Court on Providence	Ф. А	Status of Grant Application						
Name of Grant or Funding Agency	\$ Amount Applied For	Approved (Y)	Denied (Y)	Pending (Y)				
		0	0	0				
		0	0	0				
		0	0	0				
		0	0	0				

- 3. Have you received assistance (grant in aid / waiving of fees, etc.), from the CRD in previous years?
  - NO YES..... If yes, please complete the following chart.

Year	\$ Amount	Purpose for which assistance was used
2021	\$ 5,000.00	Broadcast studio equipment

4. D	oes	vour	organ	iization	١:
------	-----	------	-------	----------	----

Offer direct financial assistance to individuals or families?	Yes No
Provide services that fall within the mandate of either a senior government or a local service agency?	O Yes   No
Provide an opportunity for individuals to make direct Contributions to the project (e.g., fundraising for the project?	Yes     No
Or, is your organization:	
part of a Provincial or National fund raising campaign?	Yes  No
The information provided in Section 4 is for data collection purposes.	

#### Followup:

Please refer to Page 6 of the *Grant-In-Aid - Application Completion Guide* regarding the following:

- 1. Acknowledgement
- 2. Reporting

#### Please remember to attach:

- 1. Project budget
- 2. Financial statement for your organization

2020								
	Jan		Feb		Mar		Apr	
Music Royalties								
SOCAN (Broadcast / Streaming)						105		
TOTAL:	\$	-	\$	72	\$	105	\$	•
	10							
Operating								
Dues and Fees	\$	65						
Cable / Internet / Telephone	\$	187	\$	187	\$	187	\$	187
Insurance	\$	68	\$	68	\$	68	\$	68
Office Rent	\$	50	\$	50	\$	50	\$	50
Accounting	\$	23	\$	23	\$	23	\$	23
Web Software and fees			\$	150				
Streaming / Broadcasting software	\$	-	\$	-	\$	- 1	\$	<u> </u>
TOTAL:	\$	393	\$	478	\$	328	\$	328
TOTAL EXPENSES:	\$	393	\$	478	\$	433	\$	328

May		Jun		Jul		Aug		Sep		Oct		Nov	
iviay		Juli		Jui		Aug		Seh		OCL		IAOA	
		1				1				T			
\$	-	\$	1824	\$		\$		\$		\$	-	\$	Л
				\$	75								
\$	187	\$	187	\$	187	\$	187	\$	187	\$	187	\$	187
\$	68	\$	68	\$	68	\$	68	\$	68	\$	68	\$	68
\$	50	\$	50	\$	50	\$	50	\$	50	\$	50	\$	50
\$	23	\$	23	\$	23	\$	23	\$	23	\$	23	\$	23
										\$	130		
\$	132	\$	-	\$	1,100	\$		\$	<b>⇒</b> 7	\$	-	\$	-
\$	328	\$	328	\$	1,503	\$	328	\$	328	\$	458	\$	328
\$	328	\$	328	\$	1,503	\$	328	\$	328	\$	458	\$	328

Dec		TOT	AL:
		\$	105
\$	-	\$	105
\$	100	\$	240
\$	187	\$	2,244
\$	68	\$	816
\$	50	\$	600
\$	23	\$	276
		\$	280
\$	(4)	\$	1,100
\$	428	\$	5,556
\$	428	\$	5,661

2022 STUDIO FORECASTED EXPENSES	RECA	STED E	XPENS	ES																	
	Jan		Feb	Mar		Apr	2	May	Jun		Jul	Aug	0	Sep	J	Oct	Nov		Dec	2	TOTAL:
Music Royalties																					
SOCAN (Broadcast / Streaming)					105															49	105
TOT	TOTAL: \$	594	\$	45	105	49	,		49		40	**		49	ï	5	**		s	49	105
Operating																				H	
News Services for on-air	49	65									49	75								49	140
Cable / Internet / Telephone	64	187	\$ 16	187 \$	187	649	187	\$ 187	69	187	69	\$ 181	187	69	187	\$ 187	8	187	<b>\$</b>	187 \$	2,244
Insurance	€9	89	*	\$ 89	89	49	68	\$ 68	69	89	69	\$ 89	99	69	89	69	88	89	69	89	816
Office Rent	₩	20	€9	\$ 09	20	69	20	\$ 50	*	50	69	\$ 09	50	s,	50	8	\$ 09	20	69	20	900
Streaming / Broadcasting software	69	,	€9	69		649	,	·	69	1	\$ 1,1	1,100 \$	•	69	1	- \$	69	×	69	49	1,100
TOT	TOTAL: \$	370	\$ 30	305 \$	302	49	305	\$ 305	44	305	\$ 1,4	\$ 081	305	45		\$ 305	\$ 20	305	49	305 \$	4,900
TOTAL EXDENSES.		370 €		20E C	440	4	305	205	U	_	4 480	A 08	205	u	205	305	u	205	0	205	E OOE

2023 STUDIO BUDGETED EXPENSES	GETE	DEXF	ENSI	ES																		
	Jan		Feb		Mar	4	Apr	N	May	Jun		Jul		Aug	Sep		Oct	Nov	>	Dec	<u></u>	TOTAL:
Music Royaltles																						
SOCAN (Broadcast / Streaming)						105					\$250											355
TOTAL: \$	49	(6)	*	(*)	\$	105				45	250	40	**		49	0	45	60	*	49		
						-																
Operating																						
News Services for on-air	69	65										69	75									\$ 140
Cable / Internet / Telephone	49	187	₩	187	69	187 \$	69	187 \$		187 \$	187	(A)	187	\$ 187	69	187	€	187 \$	187	69	187	2
Insurance	69	82	69	85	49	85	S	85 \$		85 \$	85	69	82	\$ 85	69	82	69	85	85	69	85	1.0
Office Rent and cleaning	49	593	69	593	€9	593	S	593 \$		\$ 263	593	69	593	\$ 593	69	593	49	593 \$	593	69	-	\$ 7.116
Accounting	69	40	69	40	69	40 \$	69	40 \$		40 \$	40	69	40	\$ 40	69	40	€₽	40 %	4	69	-	\$ 480
Web Software and fees			69	150													69	130			-	
Streaming / Broadcasting software	69	•	69	1	69	,	69	69	,,	69	1	69	1,100	9	49	(3)	69	69	100	69	,	-
TOTAL: \$	40	970	45	1,055	49	905		905 \$	6	\$ 206	908	40	2,080	\$ 905	49	902	\$ 1,0	35	902	49	905	12,380
TOTAL EXPENSES:	s	970	S	1,055	\$ 1,	\$ 010,		905 \$		\$ 206	1,155	€3-	2,080	\$ 905	49	902	\$ 1,0	1,035 \$	902	49	902	\$ 12,735

Emergency Response Equipment	
INCOME	Budget
Open Broadcaster - CAP Emergency Alerting as Service	\$ 695
Battery - 1500VA and 6 plugs	\$ 575
Gasoline and Propane Generator - 10,000 watts	\$ 1,500
TOTAL:	\$ 2,770

NOTES on oth	ier fund	ing :	sources
--------------	----------	-------	---------

Operating
Expenses

see attached pro forma

We operate a used vinyl, CD, and audio equipment store (open on Saturdays) from opur broadcast location that provides all of the funding required for our current operating needs

### Master Capital Requirements

to cover transmitters and attentas plus unque other electrical equipment

We had a concerted fund-raising program primarily aimed at attracting donations from members of the 5 islands that we serve. We did this using a variety of vehicles that resulted in well over \$50,000 to be raised in 2 years



#### INCOME

**CD and Vinyl Sales** 

**Donations** 

**Corporate Donations** 

**Total Donations** 

Grants

**CRD Grants** 

**Total Grants** 

Memberships

Club 107.9 members

**Total Memberships** 

Receipts and Volunteers - Country Grocer

Sales of Product Income

**Special Event Income** 

**Total Income** 

**COST OF GOODS SOLD** 

**Cost of Goods Sold** 

**Total Cost of Goods Sold** 

**GROSS PROFIT** 

**EXPENSES** 

**Event Fees** 

Insurance - Liability

Internet and Phone

Office Rent

**Technology Master** 

**Program Management Software** 

**Total Technology Master** 

**Uncategorized Expense** 

Total Expenses

OTHER INCOME

Go Fund Me programs

Total Other Income

**PROFIT** 

Mon

### **Sulf Island Community Radio Profit and Loss**

January - December 2022

Total	
	11,171.15
	1,165.00
	1,000.00
\$	2,165.00
	0.00
	5,000.00
\$	5,000.00
	120.00
	6,720.20
\$	6,840.20
	171.52
	1,086.00
	1,130.00
\$	27,563.87
	,
	1,988.20
\$	1,988.20
\$	25,575.67
	158.50
	812.49
	1,705.76
	2,401.45
	0.00
	559.85
\$	559.85
•	0.00
\$	5,638.05
	1,376.72
\$	1,376.72
\$	21,314.34

day, Nov. 28, 2022 03:00:27 p.m. GMT-8 - Accrual Basis





#### **Capital Regional District**

**Grant-In-Aid Application Form** 

#### **FOR ELECTORAL AREAS ONLY:**

Juan de Fuca

Salt Spring Island

**Southern Gulf Islands** 

[Revised November 16, 2012]

#### **CRD GRANT-IN-AID APPLICATION FORM**

Grants-In-Aid are for the CRD Electoral Areas only: Juan de Fuca, Salt Spring Island, and Southern Gulf Islands

Application	on Submitted By	
Name and Address of Applicant: Transition	Salt Spring Society	
P.O. Box 7		· · · · · · · · · · · · · · · · · · ·
Salt Spring	g island, BC V8K 2W3	
Contact(s): Bryan Young		<del>_</del>
(name)	(phone)	(fax)
bryan@transitionsaltspring.com	(17.10.10)	()
Email address		
Contact(s): Darlene Gage		
(name)	(phone)	(fax)
darlene@transitionsaltspring.com	m	, ,
Email address		
Applica	tion Summary	
Applica	don Summary	
Project or purpose for which you require ass	ietanca:	
Transition Salt Spring will mount two public		ion and chinning of
invasive plants as we approach fire seasor		
May and June.		
Ambaumt of mant required # 3:000.00		
Amount of grant requested \$3,000.00	=	
To the best of my knowledge, all of the in true and correct. Furthermore, I hereby co	formation that is provided	in this application is
<ul> <li>NOT being made on behalf of an ir</li> </ul>		
NOT being made on behalf of all if     NOT available for the personal ber		
shareholder	, , , , , , , , , , , , , , , , , , , ,	
( b		
(4)		
	TSS Board Chair	
(signature of authorized signatory)	(title)	
247		
Bryan Young		
(print name)		

#### **Applicant Profile**

 Please describe the services / benefits that your organization provides to the community. Are these services / benefits available to the community from another organization or agency?

Transition Salt Spring (TSS) has been working since 1997 to empower Salt Spring Islanders to build a thriving community, resilient to climate change. We educate and empower islanders to eat locally, waste less, freeup our energy systems and get from place to place with a lower carbon footprint.

Transition Salt Spring acts as an ally to existing groups, an initiator and incubator of new projects, and an umbrella organization for programs that foster local resilience and reduce fossil fuels dependence. This flexible support structure is unique on Salt Spring, and allows for new initiatives to emerge over time.

Mission: Respond to climate change. Restore ecosystems. Reimagine community. Together.

- Describe the geographic area that receives services or benefits from your organization.Salt Spring Island, BC
- 3. Is your organization voluntary and non-profit? NO YES

Please detail any remuneration paid, or funds otherwise made available to members, officers, etc. of your organization.

Officers of the organization receive no remuneration for their services. Members often form Working Groups to undertake projects and will, from time to time, apply for project funding support from TSS and other funders. These are granted for project purposes only and do not benefit any members directly.

Please indicate the number of members / volunteers in your organization and how long your organization has been in operation.

Transition Salt Spring was founded in 1997. Currently there are 1500 members of the Society.

#### **Project / Proposal Profile**

Assistance is being requested for:

```
capital project and / or equipment
special event
other purpose (
Two days of drop off and chipping for invasive plants
```

Please describe the proposal for which you are requesting assistance. Attach additional information if required.

For the past 14 years, Salt Spring Islanders have had the opportunity to drop off invasive plants for chipping and safe disposal, as an alternative to burning. This effort has been organized by the Native Plant Stewardship Group of Transition Salt Spring.

For 2024, we have designed a plan for two days of invasive plant drop off and chipping in May and June, when invasives like Scotch broom are in bloom. Islanders will be invited to drop off their invasives and have them chipped for a modest fee. (The chips will go to local farmers.)

Unfortunately, this year funding and labour support from the Salt Spring Fire Rescue is not available. Without the SSFR funding and donated labour, the increased user fee necessary to break even would become a barrier to participation.

Our group puts in countless volunteer hours every year to make this program happen and will continue to do so this year. But without funding commensurate with that previously from SSFR, this program will not be viable.

Attached please find a budget for the 2024 program.

3. Please describe how this proposal will benefit the community.

The BC Wildfire Service is forecasting a very active fire season. Through the collection of highly flammable invasive species, Transition Salt Spring is focused on lowering the amount of residential open burning which reduces fire risks, reduces carcinogenic particulate matter, slows the spread of invasives and provides local farms with an on-island beneficial use of the disposed plant material.

Hundreds of islanders do their part to help meet the goals of this initative, further building the sense of commitment we need to address the climate risks we face.

The invasives chipping days are what our island does best: a gathering of diverse people looking out for their families, their neighbours, and their island.

#### **Funding and Financial Information**

- Attach supporting financial information, i.e., budget / financial report. Ensure the following information is clearly itemized;
  - o project budget,
  - o grants / funding from other sources,
  - funding contributed by applicant through fund raising activities or other sources of revenue and,
  - financial statement that itemizes total expenses for the fiscal year, including any monies and/or benefits paid to members or officers.

2.	Have you applied for a grant / funding from another source(s)?	ONO	YES	
	If yes, complete the following chart. If no, please explain			

Name of Grant on Funding	\$ Amount	Status	of Grant Applie	cation
Name of Grant or Funding Agency	Applied For	Approved (Y)	Denied (Y)	Pending (Y)
SSFR - FireSmart	\$ 3,000.00	0	•	0
		0	0	0
		0	0	0
		0	0	0

- 3. Have you received assistance (grant in aid / waiving of fees, etc.), from the CRD in previous years?
  - NO YES..... If yes, please complete the following chart.

Year	\$ Amount	Purpose for which assistance was used
2023	\$ 5,000.00	Stakeholder implementation of CAP 2.0
2023	\$ 925.00	Supplies needed for public workshops at SIMS
2020	#5,000	Climate Adion Implementation starting
2019	\$15,000	GasTax Funding for CAP creation

4. Does your organization:	
Offer direct financial assistance to individuals or families?	Yes No
Provide services that fall within the mandate of either a senior government or a local service agency?	Yes No
Provide an opportunity for individuals to make direct Contributions to the project (e.g., fundraising for the project?	• Yes • No
Or, is your organization:	
part of a Provincial or National fund raising campaign?	Yes No
The information provided in Section 4 is for data collection purposes.	
Followup:	
Please refer to Page 6 of the <i>Grant-In-Aid - Application Completion Guide</i> following:	regarding the
1. Acknowledgement	

2. Reporting

## Please remember to attach:

- 1. Project budget
- 2. Financial statement for your organization

## Invasives Drop-off Program - \$3K CRD GIA

Dates: Two days white broom is in bloom

May 25 and June 9

Community Gospel Hall, Fulford Hall

Cells in orange are formulae, do not type

Parameters # days Customers

2 100

REVENUE	Projected
Fire Smart Grant	\$1
Conservancy	\$500
CRD - GIA	\$3,000
Donations (last year \$600/day)	\$0
Daria/for Truck	\$200
Sponsorship Revenue	\$900
Subtotal REVE	

EXPENSE	# days	Rate/day	# hours	Rate/hour	Projected
Coordinator/Sponsor outreach - volunteer			30	\$0	\$0
Signs				40	\$75
Ad buys					\$100
TSS Organizing team			50	\$0	\$0
Admin Support			6	\$0	\$0
Chipper, truck, 2 people (6 hour day x \$150/hr total)	4	\$900		- 40	\$3,600
Extra truck (\$80/hour x 6 hours/day)	2	\$480			\$960
Additional tarp					\$0
Food/Bev for Drop-off Days					\$100
Keela/tracking	1 1				\$0
LABOUR (add. to SSFR)					\$0
Volunteer (Native Plant Stewardship group - 8 each day)	2	\$0			\$0
Paid: 2 people x 8 hrs x \$30 = \$480/day	2	\$480			\$960
			Subtotal		\$6,798
				ncy (10%)	\$580
			Total	, (1010)	\$6,375
			Surplus/-	Deficit	-\$1,775
				n User Fee	\$18

USER FEE RATES AND SCENARIO	\$/pp	# loads	Total
Car	\$10	37	\$370
Truck	\$20	35	\$700
Trailer	\$23	12	\$276
Van	\$20	8	\$160
Overloaded vehicles	\$75	9	\$675
	Total Use	er Fees	\$2,181
	Must equ	al or exceed deficit:	-\$1,775

Transition Salt Spring Society
Budget vs. Actuals: TSS Budget 2023 - FY23 P&L

January - December 2023

A1636 Droingt Conting Con COD (CADI)	41620 Project Services Fee CRD (TSS)	41615 Proj Mgmt Admin Fee COACH (TSS)	41610 Project Management Admin Fee CARL (TSS)	41600 Service Fees	Total 41200 Grants \$	41520 Victoria Foundation Grant (TSS)	41510 Vancity Grant (TSS)	41410 SSI Foundation Grant (TSS)	41400 PICS (CARL)	41250 Island Trust Grant (CARL)	41245 EcoCanada Grant (CARL)	41240 ECCC Grant (CARL)	41230 CRD Grant (COACH/TSS)	41220 Berman Foundation Grant (TSS)	41210 BC Lung Grant (COACH)	41200 Grants	Total 41100 Donations \$	41150 Donations - Other	41140 Donations - Organization	41130 Donations - In-Kind	41120 Donations - Monthly	41110 Donations - One Time	41100 Donations	41000 TSS Revenue	40000 Revenue	Income		
21,000.00	16,500.00	6,500.00	2,500.00		339,196.79 \$	100,550.00	25,000.00	22,100.00	11,500.00	10,126.79	12,950.00	35,345.00	32,425.00	78,000.00	11,200.00		63,148.69 \$	7,179.72	29,246.78	981.00	13,067.98	12,673.21					Actual	
					215,015.00 -\$	33,750.00	25,000.00	7,500.00	11,500.00	11,000.00		19,065.00	21,000.00	75,000.00	11,200.00		29,500.00 -\$		2,000.00		10,500.00	17,000.00					Budget	Total
-21,000.00	-16,500.00	-6,500.00	-2,500.00	0.00	124,181.79	-66,800.00	0.00	-14,600.00	0.00	873.21	-12,950.00	-16,280.00	-11,425.00	-3,000.00	0.00	0.00	33,648.69	-7,179.72	-27,246.78	-981.00	-2,567.98	4,326.79	0.00	0.00	0.00		Remaining	

\$ 4,786.56 \$ 628.65 \$ 1,373.96	& Promotion       \$       4,786.56 \$       4,750.00         ges       628.65       300.00         ortal Fees       1,373.96       2,100.00	\$ 4,786.56 \$ 4,750.00 628.65 300.00	romotion \$ 4,786.56 \$ 4,750.00			61150 A&P Education 356.51 1 200.00	<b>61140 A&amp;P Communication</b> 183.81 500.00	<b>61130 A&amp;P Coach</b> 2,805.17 1,750.00	<b>61120 A&amp;P CARL</b> 1,269.82 1,000.00	61110 A&P Advocacy 171.25 300.00	61100 Advertising & Promotion	61000 TSS Expenses	60000 Expenses	\$ 512,742.22 \$ 262,515.00			Total 45000 WG Revenue \$ 13,315.22 \$ 0.00 -\$	45600 RRPAG Revenue 2,597.22	45400 NativePlant Stewardship Revenue 5,143.00	45300 Marine Stewardship Revenue 5,325.00	45100 Biochar Group Revenue 250.00		\$ 262,515.00	Total 41900 Other Revenue \$ 541.98 \$ 0.00 -\$	41910 Interest Income 541.98		₩.	41810 TSS Program Event Revenue 16,789.54 10,000.00		40	41710 CAC Sponsorship 9,500.00 8,000.00		Total 41600 Service Fees \$ 70,250.00 \$ 0.00 -\$
		2,100.00	300.00			1,200.00	500.00	1,750.00	1,000.00	300.00										`							- 1	10,000.00			8,000.00		
-16.35		726.04	-328.65	36.56	36 76	843.49	316.19	-1,055.17	-269.82	128.75	0.00	0.00	0.00	250.227.22	250 227 22	250,227.22	13,315.22	-2,597.22	-5,143.00	-5,325.00	-250.00	0.00	236,912.00	541.98	-541.98	0.00	6,789.54	-6.789.54	0.00	1.500.00	-1.500.00	0.00	70.250.00

62310 CARL Projects Equip&Supplies	62300 Project Equipment & Supplies	62250 Professional Development	Total 62210 Office Rent	62215 Office Rent Share	62211 Office Rent TSS	62210 Office Rent	62200 Office Expenses	62100 Miscellaneous Expenses	62000 Membership, Licenses & Dues	61900 Meeting Expenses TSS General	61850 Legal & Accounting	61800 Insurance	61700 Fundraising	Total 61600 Event Expenses	61650 E Shared Revenue Event	61640 E Education	61630 E TSS General	61620 E Coach	61610 E CARL	61600 Event Expenses	Total.61500 Digital Tools	61530 Digital Tools TSS General	61520 Digital Tools Education	61500 Digital Tools	Total 61400 Contract Services	61495 Other Contract Services	61490 CARL Contractors	61480 Advocacy Contractors	61470 Executive Director	61460 Program Lead	61450 Education Lead	61440 Communications Lead	61430 Coach Lead	61420 Bookkeeper
			49											49							€5				es									
6,978.79		254.65	4,280.80 \$	-1,391.70	4,843.13	829.37	2,122.94		243.50	2,407.49	30.62	3,926.06	2,404.44	17,104.26 \$	75.99	566.17	3,783.71	1,616.73	11,061.66		4,718.98 \$	4,718.98			101,902.52 \$	8,466.03	42,080.00	1,875.75	2,520.00	1,800.00	1,800.00	20,791.58	1,845.00	18,813.63
2,100.00		1,200.00	4,522.00 \$	-1,290.00	5,812.00		700.00	800.00	400.00	1,900.00	100.00	2,000.00	1,000.00	15,620.00 -\$		2,500.00		250.00	. 12,870.00		6,200.00 \$	5,600.00	600.00		87,103.00 -\$	6,606.00	30,710.00		2,520.00	1,800.00	1,800.00	24,785.00	1,845.00	15,387.00
-4,878.79	0.00	945.35	241.20	101.70	968.87	-829.37	-1,422,94	800.00	156.50	-507.49	69.38	-1,926.06	-1,404.44	1,484.26	-75.99	1,933.83	-3,783.71	-1,366.73	1,808.34	0.00	1,481.02	881.02	600.00	0.00	14,799.52	-1,860.03	-11,370.00	-1,875.75	0.00	0.00	0.00	3,993.42	0.00	-3,426.63

	62992 W Communication Total 62900 Website 63000 Working Group Contributions
	Total 62800 Wages & Benefits 62900 Website
	62810 Wage Expense 62820 Payroll Taxes Expense
	62800 Wages & Benefits
=	62752 Volunteer Expense TSS General Total 62750 Volunteer Expense
	62751 Volunteer Expense CARL
	62750 Volunteer Expense
	62700 Video Production TSS General
	Total 62600 Travel
	62640 Travel TSS General
	62620 Travel Coach
	62610 Travel Advocacy
	62600 Travel
	Total 62500 Printing & Resources
	62550 P&R Education
	62540 P&R Communications
	62530 P&R Coach
	62520 P&R CARL
	62510 P&R Advocacy
	62500 Printing & Resources
	Total 62400 Projects Rebates
	62430 TSS Rebate Incentive
	62425 Heat Pump Rebate
	62420 Wood Stove Rebates
	62415 Water Rebate SGI
	62410 Water Rebates SSI
	62405 Water Rebates SSI-SGI
	62400 Projects Rebates

Total 62300 Project Equipment & Supplies

62320 Other Project Equip&Supplies

250.00		500.00		250.00	
1,157.00	49	2,000.00	49	843.00	₩
1,157.00		2,000.00		843.00	
0.00					
56,825.06	4	153,493.00	49	210,318.06	49
1,848.50		16,933.00		15,084.50	
-58,673.56		136,560.00		195,233.56	
0.00					
1,392.45	<b>⊹</b>	700.00	49	2,092.45	to
-1,062.41				1,062.41	
-1,030.04				1,030.04	
700.00		700.00			
203.00		500.00		297.00	
1,585.00	G	1,585.00	₩	0.00	40
550.00		550.00			
635.00		635.00			
400.00		400.00			
0.00					
2,033.73	69	3,970.00	<del>(/)</del>	1,936.27	49
162.59		200.00		37.41	
21.52		200.00		178.48	
70.00		570.00		500.00	
2,500.00		2,500.00			
-720.38		500.00		1,220.38	
0.00					
2,850.00	<del>\$</del>	37,700.00	49	40,550.00	49
0.00		200.00		200.00	
-10,000.00				10,000.00	
9,900.00		15,000.00		5,100.00	
-12,750.00				12,750.00	
-3,500.00				3,500.00	
13,500.00		22,500.00		9,000.00	
0.00					
9,752.66	4	2,100.00	49	11,852.66	<del>(A</del>
-4,873.87				4,873.87	

Net Income Net Other Income Other Expenses Net Operating Income Total Other Expenses Total Expenses 90000 Corrections Inactive Video Production Education (deleted) Inactive Video Production Coach (deleted) Inactive Travel Education Digital Tools Communications (deleted) Total 60000 Expenses 65000 WG Expenses Total 65000 WG Expenses Total 61000 TSS Expenses 65600 RRPAG Expenses 65400 NativePlant Stewardship Expense 65200 EV Group Expenses 65300 Marine Stewardship Group Expens

158,940.91	⊹	71,318.00	<del>\</del>	87,622.91	÷
0.00	es.	0.00	€9	0.00	49
0.00	49			0.00	45
0.00				0.00	Ĩ
158,940.91	÷	71,318.00	₩	87,622.91	₩
91,286.31	÷	333,833.00	49	425,119.31	€9
1,500.00		1,500.00			
540.00		540.00			
150.00		150.00			
386.50		400.00		13.50	
93,862.81	40	331,243.00	49	425,105.81	€9
10,764.59	÷	0.00	49	10,764.59	\$
-3,439.92				3,439.92	
-4,174.05				4,174.05	
-1,955.10				1,955.10	
-1,195.52				1,195.52	
0.00					
83,098.22	Ġ	331,243.00	69	414,341.22	en

Friday, Jan. 19, 2024 03:49:27 p.m. GMT-8 - Accrual Basis





## **Capital Regional District**

**Grant-In-Aid Application Form** 

## **FOR ELECTORAL AREAS ONLY:**

Juan de Fuca

Salt Spring Island

**Southern Gulf Islands** 

[Revised November 16, 2012]

## **CRD GRANT-IN-AID APPLICATION FORM**

Grants-In-Aid are for the CRD Electoral Areas only: Juan de Fuca, Sait Spring Island, and Southern Guif Islands

Applicati	on Submitted By	
Name and Address of Applicant: Transition	Salt Spring Society	
P.O. Box	768	
Salt Sprin	g Island, BC V8K 2W3	
Contact(s): Bryan Young		
(name)	(phone)	(fax)
bryan@transitionsaltspring.com	f	
Email address		
Contact(s): Darlene Gage		
(name)	(phone)	(fax)
darlene@transitionsaltspring.co	m	
Email address		
Applies	ntion Summary	
Дрриса	idon Gamma, y	
Project or purpose for which you require as:	zistance:	
Transition Salt Spring would like to organize		d chinning of woody
debris, modeled on programs that are beir	ng offered in many surroundin	g communities. The
purpose of the pilot is to deliver a proof of		
We need financial support to develop and	deliver a pilot in up to three S	SI neighbourhoods.
Amount of grant requested \$ 3,000.00		
Amount of grant requested \$_0,000.00		
1		
To the best of my knowledge, all of the in	oformation that is musuided :	in this annihostics is
To the best of my knowledge, all of the ir true and correct. Furthermore, I hereby c		
• <i>NOT</i> being made on behalf of an i		
<ul> <li>NOT available for the personal be</li> </ul>		
shareholder		
1 6		
	TSS Board Chair	
(signature of authorized signatory)	(title)	
Bryan Young		
(print name)		

#### **Applicant Profile**

 Please describe the services / benefits that your organization provides to the community. Are these services / benefits available to the community from another organization or agency?

Transition Salt Spring (TSS) has been working since 1997 to empower Salt Spring Islanders to build a thriving community, resilient to climate change. We educate and empower islanders to eat locally, waste less, freeup our energy systems and get from place to place with a lower carbon footprint.

Transition Salt Spring acts as an ally to existing groups, an initiator and incubator of new projects, and an umbrella organization for programs that foster local resilience and reduce fossil fuels dependence. This flexible support structure is unique on Salt Spring, and allows for new initiatives to emerge over time.

Mission: Respond to climate change. Restore ecosystems. Reimagine community. Together.

- Describe the geographic area that receives services or benefits from your organization.Salt Spring island, BC
- 3. Is your organization voluntary and non-profit? NO YES

Please detail any remuneration paid, or funds otherwise made available to members, officers, etc. of your organization.

Officers of the organization receive no remuneration for their services. Members often form Working Groups to undertake projects and will, from time to time, apply for project funding support from TSS and other funders. These are granted for project purposes only and do not benefit any members directly.

Please indicate the number of members / volunteers in your organization and how long your organization has been in operation.

Transition Salt Spring was founded in 1997. Currently there are 1500 members of the Society.

#### **Project / Proposal Profile**

1. Assistance is being requested for:

capital project and / or equipment
special event
Other purpose (
Roadside Woody Debris Chipping Pilot Program

Please describe the proposal for which you are requesting assistance. Attach additional information if required.

In many comparable communities, including Saturna, Kelowna and Maple Ridge, roadside woody debris pick-up and chipping is organized by the local waste management department. What is lacking on SSI is a centrally delivered, user-pay model that addresses the fire risk of woody debris, while creating a much-needed product for use in pathways or as mulch.

Transition Salt Spring will organize a pilot program to pick up and chip woody debris in up to 60 homes on 3 days with a local chipping company. With the help of POD and neighbourhood leaders and extensive volunteer hours from the TSS team, the pilot will be inexpensive and incorporate a user fee from those submitting debris. The pilot is intended to show the potential for a viable program that meets multiple community and ecosystem needs, with a low cost to users and to the CRD (see attached budgets).

We have designed a plan with a chipping company that will stipulate the types of material to be accepted, along with clear instructions for how and where materials will be left for chipping. Residents will register online and elect to keep the resulting chips or give them to designated receivers.

3. Please describe how this proposal will benefit the community.

Transition Salt Spring has a heightened focus on reducing fire risk as we approach a potentially lethal summer. We would like to give islanders an alternative to backyard burning of debris and a laissez faire approach to leaving debris around that is flammable.

Wood chips are a useful byproduct as they provide essential material that many need in their gardens and on farms. Our program will greatly reduce the cost of obtaining chips for these gardeners (normally \$150 minimum for a chipper), which gives them a financial incentive to participate.

There are many other benefits to the community in our program including: fire prevention, ease of access to chips, help with eliminating debris, excess chips for local farms, incentives to clean up property, work for our local chipping company, and a sense of shared accomplishment. This program will provide residents with a viable alternative to open burning prior to its anticipated regulation by the BC Government.

#### **Funding and Financial Information**

- Attach supporting financial information, i.e., budget / financial report. Ensure the following information is clearly itemized;
  - o project budget,
  - o grants / funding from other sources,
  - funding contributed by applicant through fund raising activities or other sources of revenue and,
  - financial statement that itemizes total expenses for the fiscal year, including any monies and/or benefits paid to members or officers.

2.	Have you applied for a grant / funding from another source(s)?	ONO	YES	
	If yes, complete the following chart. If no, please explain			_

Nome of Court or Franchise	€ Amount	Status	s of Grant Applie	cation
Name of Grant or Funding Agency	\$ Amount Applied For	Approved (Y)	Denied (Y)	Pending (Y)
SSFR - FireSmart	\$ 3,000.00	0	•	0
		0	0	0
		0	0	
		0	0	0

- 3. Have you received assistance (grant in aid / waiving of fees, etc.), from the CRD in previous years?
  - NO YES..... If yes, please complete the following chart.

Year	\$ Amount	Purpose for which assistance was used
2023	\$ 5,000.00	Stakeholder implementation of CAP 2.0
2023	\$ 925.00	Supplies needed for public workshops at SIMS
2020	\$5,000	Climate Action to ple wester lon starter
2019	\$15,000	Gastax Funding for CAP creation

4. Does your organization:	
Offer direct financial assistance to individuals or families?	Yes No
Provide services that fall within the mandate of either a senior government or a local service agency?	Yes No
Provide an opportunity for individuals to make direct Contributions to the project (e.g., fundraising for the project?	• Yes • No
Or, is your organization:	
part of a Provincial or National fund raising campaign?	Yes No
The information provided in Section 4 is for data collection purposes.	
Followup:	
Please refer to Page 6 of the <i>Grant-In-Aid - Application Completion Guide</i> following:	regarding the
1. Acknowledgement	

2. Reporting

## Please remember to attach:

- 1. Project budget
- 2. Financial statement for your organization

#### Woody Debris Roadside Program - \$3K revenue

Budget for 3 Day Pilot
3+ PODS with 20 customers per POD
Locations: roadside, Users keep chips
Rev & Exp for pilot program
Cells in orange are formulae, do not type

# days 3
Customers 60

REVENUE		Projected
SSFD - Fire Smart Grant		\$0
Conservancy		\$0
CRD - GIA		\$3,000
Donations		\$0
Sponsorship Revenue		
	Subtotal REVENUE	\$3,000

EXPENSE	# days	Rate/day	# hours	Rate/hour	Projected
Coordinator/Sponsor outreach - volunteer			30	\$31	\$930
Signs					\$0
Ad buys					\$0
TSS Organizing team			50	\$0	\$0
Admin Support			6	\$31	\$186
Chipper + 3 units (8 hour day x \$150/hr total)	3	\$1,200			\$3,600
Additional person (8 hours x \$30/hr)	0	\$240			\$0
POD Volunteer					\$0
Food/Bev for Drop-off Days					\$0
Registration database			3	\$31	\$93
PAID LABOUR (add. to SSFR)					\$0
2 people x 3hrs x \$30 = \$180/day	0	\$180			\$0
					\$0

 Subtotal
 \$4,800

 Contingency (10%)
 \$481

 Total
 \$5,290

 Surplus/-Deficit
 \$2,290

 Breakeven User Fee
 \$38

#### **Woody Debris Roadside Program (Island)**

Dates: Budget per Year for On-going Program Entire Island with Sign-ups on particular days

Locations; roadside

Rev & Exp for island-wide program

Cells in orange are formulae, do not type

Parameters
# days
Customers

3 3000

REVENUE		Projected
SSFD - Fire Smart Grant		\$0
Conservancy		\$0
CRD - GIA		\$0
Donations		\$0
Sponsorship Revenue		\$0
	Subtotal REVENUE	\$0

EXPENSE	# days	Rate/day	# hours	Rate/hour	Projected
Coordinator/Sponsor outreach - volunteer			300	\$31	\$9,300
Safety/Signs					\$150
Ad buys					\$400
TSS Organizing team			50	\$0	\$0
Admin Support			0	\$31	\$0
Chipper + 3 units (8 hour day x \$150/hr total)	99	\$1,200			\$118,800
Additional person (8 hours x \$30/hr)	99	\$240		0	\$23,760
POD Volunteer					\$0
Food/Bev for Drop-off Days					\$0
Registration database			10	\$31	\$310
PAID LABOUR (add. to SSFR)					\$0
2 people x 3hrs x \$30 = \$180/day	20	\$180			\$3,600
					\$0
	100		Subtotal		\$156,320

 Subtotal
 \$156,320

 Contingency (10%)
 \$15,632

 Total
 \$171,982

 Surplus/-Deficit
 -\$171,952

 Breakeven User Fee
 \$57

Transition Salt Spring Society
Budget vs. Actuals: TSS Budget 2023 - FY23 P&L

January - December 2023

41630 Project Service Fees NSSWD (CARL)	41625 Project Service Fee CRD (CARL)	41620 Project Services Fee CRD (TSS)	41615 Proj Mgmt Admin Fee COACH (TSS)	41610 Project Management Admin Fee CARL (TSS)	41600 Service Fees	Total 41200 Grants	41520 Victoria Foundation Grant (TSS)	41510 Vancity Grant (TSS)	41410 SSI Foundation Grant (TSS)	41400 PICS (CARL)	41250 Island Trust Grant (CARL)	41245 EcoCanada Grant (CARL)	41240 ECCC Grant (CARL)	41230 CRD Grant (COACH/TSS)	41220 Berman Foundation Grant (TSS)	41210 BC Lung Grant (COACH)	41200 Grants	Total 41100 Donations	41150 Donations - Other	41140 Donations - Organization	41130 Donations - In-Kind	41120 Donations - Monthly	41110 Donations - One Time	41100 Donations	41000 TSS Revenue	40000 Revenue	Income	
						€9												49										
23,750.00	21,000.00	16,500.00	6,500.00	2,500.00		339,196.79 \$	100,550.00	25,000.00	22,100.00	11,500.00	10,126.79	12,950.00	35,345.00	32,425.00	78,000.00	11,200.00		63,148.69 \$	7,179.72	29,246.78	981.00	13,067.98	12,673.21					Actual
						215,015.00 -\$	33,750.00	25,000.00	7,500.00	11,500.00	11,000.00		19,065.00	21,000.00	75,000.00	11,200.00		29,500.00 -\$		2,000.00		10,500.00	17,000.00					Budget
-23,750.00	-21,000.00	-16,500.00	-6,500.00	-2,500.00	0.00	124,181.79	-66,800.00	0.00	-14,600.00	0.00	873.21	-12,950.00	-16,280.00	-11,425.00	-3,000.00	0.00	0.00	33,648.69	-7,179.72	-27,246.78	-981.00	-2,567.98	4,326.79	0.00	0.00	0.00	¢	Remaining

1,650.00	_	1,650.00		61410 Administrator
		260.53		61400 Contract Services
		16.35		61360 Credit Card Fees
2,100.00		1,373.96		61350 Bank Payment Portal Fees
300.00	,	628.65		61300 Bank ISCU Charges
4,750.00	49	4,786.56	49	Total 61100 Advertising & Promotion
1,200.00		356.51	ĺ	61150 A&P Education
500.00		183.81		61140 A&P Communication
1,750.00		2,805.17		61130 A&P Coach
1,000.00		1,269.82		61120 A&P CARL
300.00		171.25		61110 A&P Advocacy
				61100 Advertising & Promotion
			1	61000 TSS Expenses
				60000 Expenses
				Expenses
262,515.00	49	512,742.22	₩	· Gross Profit
262,515.00	€9	512,742.22	₩	Total Income
262,515.00	₩	512,742.22	₩	Total 40000 Revenue
0.00	49	13,315.22	€9	Total 45000 WG Revenue
		2,597.22	1	45600 RRPAG Revenue
		5,143.00		45400 NativePlant Stewardship Revenue
		5,325.00		45300 Marine Stewardship Revenue
		250.00		45100 Biochar Group Revenue
				45000 WG Revenue
262,515.00	49	499,427.00	€9	Total 41000 TSS Revenue
0.00	49	541.98	€5	Total 41900 Other Revenue
		541.98	1	41910 interest income
				41900 Other Revenue
10,000.00	49	16,789.54	49	Total 41800 TSS Events
10,000.00		16,789.54	1	41810 TSS Program Event Revenue
				41800 TSS Events
8,000.00	49	9,500.00	49	Total 41700 Sponsorships
8,000.00		9,500.00		41710 CAC Sponsorship
				41700 Sponsorships
0.00	44	70,250.00	₩	Total 41600 Service Fees

250,227.22 250,227.22

13,315.22

-5,325.00 -5,143.00 -2,597.22

-250.00

0.00

250,227.22

-269.82 -1,055.17 316.19

128.75

843.49

36.56

-328.65 726.04 -16.35

-260.53

-541.98 541.98 236,912.00

-6,789.54 **6,789.54** 

0.00

**70,250.00** 0.00

-1,500.00 **1,500.00** 

62310 CARL Projects Equip&Supplies	62300 Project Equipment & Supplies	62250 Professional Development	Total 62210 Office Rent	62215 Office Rent Share	62211 Office Rent TSS	62210 Office Rent	62200 Office Expenses	62100 Miscellaneous Expenses	62000 Membership, Licenses & Dues	61900 Meeting Expenses TSS General	61850 Legal & Accounting	61800 Insurance	61700 Fundraising	Total 61600 Event Expenses	61650 E Shared Revenue Event	61640 E Education	61630 E TSS General	61620 E Coach	61610 E CARL	61600 Event Expenses	Total 61500 Digital Tools	61530 Digital Tools TSS General	61520 Digital Tools Education	61500 Digital Tools	Total 61400 Contract Services	61495 Other Contract Services	61490 CARL Contractors	61480 Advocacy Contractors	61470 Executive Director	61460 Program Lead	61450 Education Lead	61440 Communications Lead	61430 Coach Lead	61420 Bookkeeper
			₩.											<del>(A</del>							49				49									
6,978.79		254.65	4,280.80	-1,391.70	4,843.13	829.37	2,122.94		243.50	2,407.49	30.62	3,926.06	2,404.44	17,104.26	75.99	566.17	3,783.71	1,616.73	11,061.66		4,718.98	4,718.98			101,902.52	8,466.03	42,080.00	1,875.75	2,520.00	1,800.00	1,800.00	20,791.58	1,845.00	18,813.63
			\$											€							₩				₩.									
2,100.00		1,200.00	4,522.00 \$	-1,290.00	5,812.00		700.00	800.00	400.00	1,900.00	100.00	2,000.00	1,000.00	15,620.00 -\$		2,500.00		250.00	12,870.00		6,200.00 \$	5,600.00	600.00		87,103.00 -\$	6,606.00	30,710.00		2,520.00	1,800.00	1,800.00	24,785.00	1,845.00	15,387.00
4,878.79	0.00	945.35	241.20	101.70	968.87	-829.37	-1,422.94	800.00	156.50	-507.49	69.38	-1,926.06	-1,404.44	1,484.26	-75.99	1,933.83	-3,783.71	-1,366.73	1,808.34	0.00	1,481.02	881.02	600.00	0.00	14,799.52	-1,860.03	-11,370.00	-1,875.75	0.00	0.00	0.00	3,993.42	0.00	-3,426.63

63000 Working Group Contributions
Total 62900 Website
62992 W Communication
62900 Website
Total 62800 Wages & Benefits
62820 Payroll Taxes Expense
62810 Wage Expense
62800 Wages & Benefits
Total 62750 Volunteer Expense
62752 Volunteer Expense TSS General
62751 Volunteer Expense CARL
62750 Volunteer Expense
62700 Video Production TSS General
Total 62600 Travel
62640 Travel TSS General
62620 Travel Coach
62610 Travel Advocacy
62600 Travel
Total 62500 Printing & Resources
62550 P&R Education
62540 P&R Communications
62530 P&R Coach
62520 P&R CARL
62510 P&R Advocacy
62500 Printing & Resources
Total 62400 Projects Rebates
62430 TSS Rebate Incentive
62425 Heat Pump Rebate
62420 Wood Stove Rebates
62415 Water Rebate SGI
62410 Water Rebates SSI
62405 Water Rebates SSI-SGI
62400 Projects Rebates

62320 Other Project Equip&Supplies
Total 62300 Project Equipment & Supplies

250.00		500.00		250.00	ľ
1,157.00	₩	2,000.00	€9	\$ 843.00	40
1,157.00		2,000.00		843.00	1
0.00					
56,825.06	4	153,493.00	69	\$ 210,318.06	49
1,848.50		16,933.00		15,084.50	f
-58,673.56		136,560.00		195,233.56	
0.00					
1,392.45	Ġ	700.00	€9	\$ 2,092.45	₩.
-1,062.41				1,062.41	1
-1,030.04				1,030.04	
700.00		700.00			
203.00		500.00		297.00	
1,585.00	€9	1,585.00	↔	\$ 0.00	€9
550.00		550.00			1
635.00		635.00			
400.00		400.00		San	
0.00					
2,033.73	<del>(A</del>	3,970.00	€0	\$ 1,936.27	€9
162.59		200.00		37.41	E
21.52		200.00		178.48	
70.00		570.00		500.00	
2,500.00		2,500.00			
-720.38		500.00		1,220.38	
0.00					
2,850.00	Ġ	37,700.00	49	\$ 40,550.00	€n
0.00		200.00		200.00	f
-10,000.00				10,000.00	
9,900.00		15,000.00		5,100.00	
-12,750.00				12,750.00	
-3,500.00				3,500.00	
13,500.00		22,500.00		9,000.00	
0.00					
9,752.66	40	2,100.00	49	\$ 11,852.66	40
-4,873.87				4,873.87	1

iotal 61000 TSS Expenses	65000 WG Expenses
65200 EV Group Expenses	65200 EV Group Expenses
65200 EV Group Expenses 65300 Marine Stewardship Group Expens	65200 EV Group Expenses 65300 Marine Stewardship Group Expens
65200 EV Group Expenses 65300 Marine Stewardship Group Expens 65400 NativePlant Stewardship Expense	65200 EV Group Expenses 65300 Marine Stewardship Group Expens 65400 NativePlant Stewardship Expense
65200 EV Group Expenses 65300 Marine Stewardship Group Expens 65400 NativePlant Stewardship Expense 65600 RRPAG Expenses	65200 EV Group Expenses 65300 Marine Stewardship Group Expens 65400 NativePlant Stewardship Expense 65600 RRPAG Expenses
65200 EV Group Expenses 65300 Marine Stewardship Group Expens 65400 NativePlant Stewardship Expense 65600 RRPAG Expenses Total 65000 WG Expenses	65200 EV Group Expenses 65300 Marine Stewardship Group Expens 65400 NativePlant Stewardship Expense 65600 RRPAG Expenses Total 65000 WG Expenses
65200 EV Group Expenses 65300 Marine Stewardship Group Expens 65400 NativePlant Stewardship Expense 65600 RRPAG Expenses Total 65000 WG Expenses Total 60000 Expenses	65200 EV Group Expenses 65300 Marine Stewardship Group Expens 65400 NativePlant Stewardship Expense 65600 RRPAG Expenses Total 65000 WG Expenses Total 60000 Expenses
65200 EV Group Expenses 65300 Marine Stewardship Group Expens 65400 NativePlant Stewardship Expense 65600 RRPAG Expenses Total 65000 WG Expenses Total 60000 Expenses Digital Tools Communications (deleted)	65200 EV Group Expenses 65300 Marine Stewardship Group Expens 65400 NativePlant Stewardship Expense 65600 RRPAG Expenses Total 65000 WG Expenses Total 60000 Expenses Digital Tools Communications (deleted)
65200 EV Group Expenses 65300 Marine Stewardship Group Expens 65400 NativePlant Stewardship Expense 65600 RRPAG Expenses Total 65000 WG Expenses Total 60000 Expenses Digital Tools Communications (deleted) Inactive Travel Education	65200 EV Group Expenses 65300 Marine Stewardship Group Expens 65400 NativePlant Stewardship Expense 65600 RRPAG Expenses Total 65000 WG Expenses Total 60000 Expenses Digital Tools Communications (deleted) Inactive Travel Education
65200 EV Group Expenses 65300 Marine Stewardship Group Expens 65400 NativePlant Stewardship Expense 65600 RRPAG Expenses Total 65000 WG Expenses Total 60000 Expenses Digital Tools Communications (deleted) Inactive Travel Education Inactive Video Production Coach (deleted)	65200 EV Group Expenses 65300 Marine Stewardship Group Expens 65400 NativePlant Stewardship Expense 65600 RRPAG Expenses Total 65000 WG Expenses Total 60000 Expenses Digital Tools Communications (deleted) Inactive Travel Education
65200 EV Group Expenses 65300 Marine Stewardship Group Expense 65400 NativePlant Stewardship Expense 65600 RRPAG Expenses Total 65000 WG Expenses Total 60000 Expenses Digital Tools Communications (deleted) Inactive Travel Education Inactive Video Production Education (deleted)	65200 EV Group Expenses 65300 Marine Stewardship Group Expens 65400 NativePlant Stewardship Expense 65600 RRPAG Expenses Total 65000 WG Expenses Total 60000 Expenses Digital Tools Communications (deleted) Inactive Travel Education Inactive Video Production Education (deleted)
65200 EV Group Expenses 65300 Marine Stewardship Group Expense 65400 NativePlant Stewardship Expense 65600 RRPAG Expenses Total 65000 WG Expenses Total 60000 Expenses Digital Tools Communications (deleted) Inactive Travel Education Inactive Video Production Coach (deleted) Inactive Video Production Education (deleted) Total Expenses	65200 EV Group Expenses 65300 Marine Stewardship Group Expens 65400 NativePlant Stewardship Expense 65600 RRPAG Expenses Total 65000 WG Expenses Total 60000 Expenses Digital Tools Communications (deleted) Inactive Travel Education Inactive Video Production Coach (deleted) Inactive Video Production Education (deleted) Total Expenses
65200 EV Group Expenses 65300 Marine Stewardship Group Expense 65400 NativePlant Stewardship Expense 65600 RRPAG Expenses Total 65000 WG Expenses Total 60000 Expenses Digital Tools Communications (deleted) Inactive Travel Education Inactive Video Production Coach (deleted) Inactive Video Production Education (deleted) Total Expenses Net Operating Income	65200 EV Group Expenses 65300 Marine Stewardship Group Expense 65400 NativePlant Stewardship Expense 65600 RRPAG Expenses Total 65000 WG Expenses Total 60000 Expenses Digital Tools Communications (deleted) Inactive Travel Education Inactive Video Production Coach (deleted) Inactive Video Production Education (deleted) Total Expenses Net Operating Income
65200 EV Group Expenses 65300 Marine Stewardship Group Expense 65400 NativePlant Stewardship Expense 65600 RRPAG Expenses Total 65000 WG Expenses Total 60000 Expenses Digital Tools Communications (deleted) Inactive Travel Education Inactive Video Production Coach (deleted) Inactive Video Production Education (deleted) Total Expenses Net Operating Income Other Expenses	65200 EV Group Expenses 65300 Marine Stewardship Group Expens 65400 NativePlant Stewardship Expense 65600 RRPAG Expenses Total 65000 WG Expenses Total 60000 Expenses Digital Tools Communications (deleted) Inactive Travel Education Inactive Video Production Coach (deleted) Inactive Video Production Education (deleted) Total Expenses Net Operating Income Other Expenses
65200 EV Group Expenses 65300 Marine Stewardship Group Expense 65400 NativePlant Stewardship Expense 65600 RRPAG Expenses Total 65000 WG Expenses Total 60000 Expenses Digital Tools Communications (deleted) Inactive Travel Education Inactive Video Production Coach (deleted) Inactive Video Production Education (deleted) Net Operating Income Other Expenses 90000 Corrections	65200 EV Group Expenses 65300 Marine Stewardship Group Expens 65400 NativePlant Stewardship Expense 65600 RRPAG Expenses Total 65000 WG Expenses Total 60000 Expenses Digital Tools Communications (deleted) Inactive Travel Education Inactive Video Production Coach (deleted) Inactive Video Production Education (deleted) Total Expenses Net Operating Income Other Expenses 90000 Corrections
65200 EV Group Expenses 65300 Marine Stewardship Group Expense 65400 NativePlant Stewardship Expense 65600 RRPAG Expenses Total 65000 WG Expenses Total 60000 Expenses Digital Tools Communications (deleted) Inactive Travel Education Inactive Video Production Coach (deleted) Inactive Video Production Education (deleted) Total Expenses Net Operating Income Other Expenses 90000 Corrections Total Other Expenses	65200 EV Group Expenses 65300 Marine Stewardship Group Expense 65400 NativePlant Stewardship Expense 65600 RRPAG Expenses Total 65000 WG Expenses Total 60000 Expenses Digital Tools Communications (deleted) Inactive Travel Education Inactive Video Production Coach (deleted) Inactive Video Production Education (deleted) Total Expenses Net Operating Income Other Expenses 90000 Corrections Total Other Expenses
65200 EV Group Expenses 65300 Marine Stewardship Group Expense 65400 NativePlant Stewardship Expense 65600 RRPAG Expenses Total 65000 WG Expenses Total 60000 Expenses Digital Tools Communications (deleted) Inactive Travel Education Inactive Video Production Coach (deleted) Inactive Video Production Education (deleted) Total Expenses Net Operating Income Other Expenses 90000 Corrections Total Other Income	65200 EV Group Expenses 65300 Marine Stewardship Group Expens 65400 NativePlant Stewardship Expense 65600 RRPAG Expenses Total 65000 WG Expenses Total 60000 Expenses Digital Tools Communications (deleted) Inactive Travel Education Inactive Video Production Coach (deleted) Inactive Video Production Education (deleted) Total Expenses Net Operating Income Other Expenses 90000 Corrections Total Other Income

169 040 04	Ь́A	71.318.00	Ġ	87,622.91 -\$	<del>(</del> 9
0.00	49	0.00	49	0.00	69
0.00	49			0.00	€9
0.00				0.00	
158,940.91	<b>₩</b>	71,318.00	4	87,622.91	€9
91,286.31	÷	333,833.00	49	425,119.31	49
1,500.00		1,500.00			
540.00		540.00			
150.00		150.00			
386.50		400.00		13.50	
93,862.81	49	331,243.00	€9	425,105.81	<del>(A</del>
10,764.59	\$	0.00	49	10,764.59	59
-3,439.92				3,439.92	
-4,174.05				4,174.05	
-1,955.10				1,955.10	
-1,195.52				1,195.52	
0.00					
83,098.22	49	331,243.00	49	414,341.22	<del>6</del> 9

Friday, Jan. 19, 2024 03:49:27 p.m. GMT-8 - Accrual Basis



# Capital Regional District Grant-In-Aid Application Form FOR ELECTORAL AREAS ONLY:

Juan de Fuca
Salt Spring Island
Southern Gulf Islands

[Revised November 16, 2012]

#### CRD GRANT-IN-AID APPLICATION FORM

Grants-In-Aid are for the CRD Electoral Areas only: Juan de Fuca, Salt Spring Island, and Southern Gulf Islands

	Application Subr	mitted By	
Name and Address of Appl	icant: Salt Spring Abattor		
	1447b Fulford Gang	ges Rd	
	Salt Spring Island V	/8K 2B2	
Contact(s): Abey Scaglione			
(name)		(phone)	(fax)
abey@rucklehe	ritagefarm.com		
Email address			
Contact(s): Anne Macey			
(name)		(phone)	(fax)
Email address			

## **Application Summary**

Project or purpose for which you require assistance:

The Abattoir's Ecoflo septic system, a sustainable wastewater treatment system used to protect the environment, is in need of refurbishment.

Amount of grant requested \$ 5,000.00

To the best of my knowledge, all of the information that is provided in this application is true and correct. Furthermore, I hereby certify that this application for assistance is:

- . NOT being made on behalf of an industrial, commercial, or business undertaking
- NOT available for the personal benefit of any individual, proprietor, member or shareholder

(signature of authorized signatory)

Abey Scaglione
(print name)

### **Applicant Profile**

1. Please describe the services / benefits that your organization provides to the community. Are these services / benefits available to the community from another organization or agency?

The abattoir helps us meet our climate goals by proving local food and reducing our need for transportation and our reliance on fossil fuels. Local food provides our community with food security and recent years have highlighted the need for local food in times of uncertainty and climate disasters. Having a local processing facility saves farmers time and money. Taking animals off island is not only stressful for the animals but this travel costs money, is not environmentally sustainable and uses up farmers' valuable time which could be the deciding factor as to whether or not a farmer is able to continue producing food for their community. If we lose the abattoir we may well lose animal agriculture on Salt Spring Island.

- 2. Describe the geographic area that receives services or benefits from your organization.

  Primarily Salt Spring Island but also surrounding Gulf Islands
- 3. Is your organization voluntary and non-profit? O NO O YES

Please detail any remuneration paid, or funds otherwise made available to members, officers, etc. of your organization.

n/a

Please indicate the number of members / volunteers in your organization and how long your organization has been in operation.

We have been in opporation for over eleven years. In 2023 we had seventy members and fifteen active volunteers.

## Project / Proposal Profile

1. Assistance is being requested for:

capital project and / or equipment

special event

other purpose (capital project since it involves replacement of infrastructure

2. Please describe the proposal for which you are requesting assistance. Attach additional information if required.

Project will involve the extraction and refurbishment of the septic system.

Please note that in section 4 "Provide services that fall within the mandate of either a senior government or a local service agency?" we replied yes because of meat inspection.

3. Please describe how this proposal will benefit the community.

As described above, having a local meat processing facility is important for food security and providing local food. It is important to keep farming on the island. This year the abattoir invested in a manager rather than having volunteers do bookingsandt staff scheduling etc. It's important for quality assurance to have a manager but prioritizing this means that we do not have surplus funds for infrastructure replacement without additional fundraising.

## **Funding and Financial Information**

- 1. Attach supporting financial information, i.e., budget / financial report. Ensure the following information is clearly itemized;
  - o project budget,
  - o grants / funding from other sources,
  - o funding contributed by applicant through fund raising activities or other sources of revenue and,
  - o financial statement that itemizes total expenses for the fiscal year, including any monies and/or benefits paid to members or officers.

2.	Have you applied for a grant / funding from another source(s)?	<b>⊙</b> NO	OYES	
	If yes, complete the following chart. If no, please explain			

		Statu	s of Grant Applie	cation
Name of Grant or F Agency	nount A	pproved (Y)	Denied (Y)	Pending (Y)
		0	0	0
MENU /		0	0	0
		0	0	0
		0	0	0

- 3. Have you received assistance (grant in aid / waiving of fees, etc.), from the CRD in previous years?
  - NO OYES.... If yes, please complete the following chart.

Year	\$ Amount	Purpose for which assistance was used
		No direct grant in aid but want to note:
prior to 2014		Ag Alliance recd a grant in aid for the abattoir project
2021		recd \$40,000 for composter project from gas tax funding

	4.	Does	vour	organization:
--	----	------	------	---------------

Offer direct financial assistance to individuals or families?	Yes No
Provide services that fall within the mandate of either a senior government or a local service agency?	• Yes • No
Provide an opportunity for individuals to make direct Contributions to the project (e.g., fundraising for the project?	O Yes O No
Or, is your organization:	
part of a Provincial or National fund raising campaign?	O Yes O No
The information provided in Section 4 is for data collection purposes.	

## Followup:

Please refer to Page 6 of the *Grant-In-Aid - Application Completion Guide* regarding the following:

- 1. Acknowledgement
- 2. Reporting

## Salt Spring Abattoir Grant in Aid Request

## **Budget for Ecoflow biofilter replacement** (based on estimates from contractor)

## **Expense**

Extract & dispose of existing filter	\$1,800
Biofilter (peat or coir)	\$2,000
Management, transport & reassembly	\$1,200
	<u>\$5,000</u>

#### Income

Grant -in-Aid \$5,000

## **Abattoir Operations 2024 Budget**

	Actual 2023	Budget 2024
INCOME		
Donations	3,031.66	3000
Fundraising	16,335.41	14,000
Memberships	2840	2800
Sales income	90,474.00	103,068
TOTAL	112,681.07	122868
EXPENSES		
Bad Debts	357.37	
Bank charges	242.6	250
Dues & subscriptions	250	250
Fundraising Expenses	9439.9	
Insurance	6546.52	6960
Work Safe premiums	1780.5	2329
Professional Fees	1183.5	2880
Office/admin expense	1277.74	1200
Payroll Expenses/taxes		
Payroll	61250.53	74270
Subcontractors		
Rent	9000	9000
Repairs & maintenance	4485.07	3000
Supplies	5799.43	6000
Taxes & licenses	200	200
Training	415.57	
Utilities	5566.77	5940
Misc	977.04	1200
TOTAL	108772.54	113479
Surplus/Deficit	3,908.53	9,389.00



# Capital Regional District Grant-In-Aid Application Form FOR ELECTORAL AREAS ONLY:

Juan de Fuca
Salt Spring Island
Southern Gulf Islands

[Revised November 16, 2012]

## **CRD GRANT-IN-AID APPLICATION FORM**

Grants-In-Aid are for the CRD Electoral Areas only: Juan de Fuca, Salt Spring Island, and Southern Gulf Islands

Grants-III-Ald are for the GRB Electoral Aleas Only. Suc	ar do r dod, out opring loiding,			
Application Submitted By				
Name and Address of Applicant: Salt Spring Island Farmland Trust Society				
189 Beddis Road				
Salt Spring Is	land, BC V8K 2J2	**		
Contact(s): Jon Cooksey				
(name)	(phone)	(fax)		
Email address				
Contact(s): Sheila Dobie	(phone)	(fax)		
(name)	(phone)	(fax)		
chair@ssifarmlandtrust.org Email address				
Email address				
Application Summary				
Project or purpose for which you require assistance:				
The Salt Spring Island Farmland Trust wants to expand its indigenous engagement and collaboration with other groups and organizations on the island, by being part of a group of partners putting on the Salt Spring Island Indigenous Peoples Weekend event June 21-23.				
Amount of grant requested \$ 5,000.00				
<ul> <li>To the best of my knowledge, all of the information that is provided in this application is true and correct. Furthermore, I hereby certify that this application for assistance is: <ul> <li>NOT being made on behalf of an industrial, commercial, or business undertaking</li> <li>NOT available for the personal benefit of any individual, proprietor, member or shareholder</li> </ul> </li> </ul>				
(signature of authorized signatory)	Board Member (title)	<u> </u>		
Jon Cooksey (print name)				

#### **Applicant Profile**

1. Please describe the services / benefits that your organization provides to the community. Are these services / benefits available to the community from another organization or agency?

The SSI Farmland Trust (FLT) was created to receive a donation of what is now the Burgoyne Valley Community Farm, where it offers inexpensive family garden plots and a few larger farm acreages. It also operates Salt Spring's only food hub, The Root, where it hosts a variety of tenants involved in food production and distribution, as well as providing a commercial kitchen for community use and hosting the SSI Seed Sanctuary. It provides educational programs related to growing and preserving food, facilitates land-matching, supports sustainable farming models, encourages collaboration across the food sector (both locally and regionally), pursues reconciliation and collaboration with Indigenous groups and nations, and now has a special focus on food security through its Food Summit, 50 Farms, Grow Local and other programs. Most of these services are unique, but we do collaborate where we can.

2. Describe the geographic area that receives services or benefits from your organization.

The FLT is mostly focused on Salt Spring Island, but since the Nov 2023 Food Summit, we are also part of a regional food production, processing and distribution conversation with groups on Vancouver Island and across the Southern Gulf Islands.

3. Is your organization voluntary and non-profit? O NO O YES

Please detail any remuneration paid, or funds otherwise made available to members, officers, etc. of your organization.

Board members (officers) do not receive any remuneration, other than reimbursements for out of pocket expenses. Board members are the only voting members of our organization, as dictated by our bylaws.

We do not have an official membership program, but are about to implement a "Friends of the Farmland Trust" opportunity. This will provide reduced rates for equipment rentals and education programs.

Please indicate the number of members / volunteers in your organization and how long your organization has been in operation.

FLT was established in 2009. We have an all-volunteer Board (presently 8 members) and 3 part-time employees to manage our volunteer program, the Root operations and programming through Grow Local as subcontractors. Volunteer base is 50+ and growing, including food recovery/gleaning (20), community farm work parties (15), and Root permaculture gardens (12). We are also in the process of hiring 2 Food Security Coordinators for a 50 Farms-related grant from the Investment Agriculture Foundation, who will interact with POD system volunteers for island-wide emergency prep.

#### **Project / Proposal Profile**

1. Assistance is being requested for:

capital project and / or equipment special event other purpose (

2. Please describe the proposal for which you are requesting assistance. Attach additional information if required.

FLT is one of several partners already committed to putting on the SSI Indigenous Peoples Weekend event, including: Bullock Lake Farm, Francis Bread, Love's Galettes, Mateada Yerba Lounge, Quw'utsun Cultural Connections Society, Rural Islands Economic Partnership, Salt Spring Arts Council, Salt Spring Island Chamber of Commerce, SSI Public Library, Southern Gulf Islands Tourism Partnership and the Stqeeye' Learning Society. Because it is a charity, FLT has agreed to be the fiduciary for receiving grants to support the Weekend, and has already received \$5,000 from the Salt Spring Island Foundation to be used for honoraria and travel allowances for Indigenous participants in the overall Weekend event. In that partner role it is requesting \$1,350 from the CRD for Weekend-related expenses (ads, etc.)

But FLT is also putting on its own event as part of the Weekend: a community-wide Potluck Feast, tentatively to be held on the 10 acre property recently acquired by Stqeeye' Learning Society, as an opportunity for the whole SSI community to come together to welcome the members of that organization back to their traditional unceded territory. The estimated costs of this event are in the budget attached, totalling \$2,650, with an extra \$1,000 requested for associated honoraria for Stqeeye' members.

3. Please describe how this proposal will benefit the community.

This is the first time since Contact that the Quw'utsun people are returning full-time to their traditional territory, and the benefits of that will be enormous, ranging from mitigating climate change to job creation for endangered Indigenous Youth. Our focus, of course, is on protecting and boosting food production, processing and distribution to provide greater food security and access for everyone on SSI, and we look forward to collaborating with Stqeeye' -- the newest full-time Indigenous addition to our community -- as well as assisting them in recovering the food sovereignty they've lost since Contact, for the benefit of their own members and all Quw'utsun people.

But this collaboration must go far beyond the Farmland Trust, and incorporate all Salt Springers, who have much to contribute and also much to gain from the return of Stqeeye's indigenous Elders, staff and Land Guardians. Many of these benefits are practical (learning how to restore our wetlands and streams, how to protect against wildfire) but many are spiritual, and that means we have to be in personal contact, spend time eating and talking and learning together. Our Potluck Feast is intended to be the first step down that road of reconciliation, reciprocity and welcome.

### **Funding and Financial Information**

- 1. Attach supporting financial information, i.e., budget / financial report. Ensure the following information is clearly itemized;
  - o project budget,
  - o grants / funding from other sources,
  - o funding contributed by applicant through fund raising activities or other sources of revenue and,
  - o financial statement that itemizes total expenses for the fiscal year, including any monies and/or benefits paid to members or officers.

2.	Have you applied for a grant / funding from another source(s)?	ONO	YES	
	If yes, complete the following chart. If no, please explain			_

Name of Great or Funding	\$ Amount	Status of Grant Application						
Name of Grant or Funding Agency	Applied For	Approved (Y)	Denied (Y)	Pending (Y)				
SSI Foundation	\$ 5,000.00	•	0	0				
SGI Tourism Partnership	\$ 500.00	•	0	0				
		0	0	0				
		0	0	0				

- 3. Have you received assistance (grant in aid / waiving of fees, etc.), from the CRD in previous years?
  - NO YES..... *If yes*, please complete the following chart.

Year	r \$ Amount Purpose for which assistance				

4.	Does	vour	organization:
-1.	D000	your	organization.

Offer direct financial assistance to individuals or families?	O Yes	No
Provide services that fall within the mandate of either a senior government or a local service agency?	O Yes	<ul><li>No</li></ul>
Provide an opportunity for individuals to make direct Contributions to the project (e.g., fundraising for the project?	Yes	O No
Or, is your organization:		
part of a Provincial or National fund raising campaign?	O Yes	<ul><li>No</li></ul>
The information provided in Section 4 is for data collection purposes.		

### Followup:

Please refer to Page 6 of the *Grant-In-Aid - Application Completion Guide* regarding the following:

### 1. Acknowledgement

## 2. Reporting

## Please remember to attach:

- 1. Project budget
- 2. Financial statement for your organization

# 2024 SSI Indigenous Peoples Weekend (IPW) & FLT Potluck Feast budget Submitted by SSI Farmland Trust As of 4/28/24

ITEM ======	AMOUNT	Details				
Rental expense/Potluck Feast	\$1,200.00	Tables, chairs, dishes, g	glasses, cutlery, ter	nts in case of rain -	truck rental	
Ice & non-alcoholic drinks	\$300.00					
Port-a-potty rentals	\$750.00					
Labour (2 parking monitors)	\$300.00	2 people x \$25/hour x 6	hours			
Gas for volunteer vehicles	\$100.00	Pick up/drop off of renta	als, etc.			
IPW - IT labour - webpage	\$425.00	Setup of IPW web page	e, updating and mai	ntenance of Week	end calendar of e	vents
IPW - Blankets and gifts	\$350.00	For welcoming indigend	ous folks from off-is	land		
IPW - Advertising	\$150.00	Press and social media	for the Weekend			
IPW - Printing	\$175.00	Calendar flyers for post	ing around the islar	nd and signs for ev	vents	
IPW - Indigenous consultation	\$250.00	On the design of the We	eekend and the pot	luck feast event		
Indigenous Folk			How many?	Honorarium	Travel	Other
Elders/various nations	\$3,000.00	TBD	10	250	50	(
Other indigenous participants	\$3,750.00	TBD	15.	200	50	(
TOTAL	\$10,750.00	Subtotal for honoria	\$6,750.00			
FUNDING						
SSIF grant	\$5,000.00					
CRD grant-in-aid	\$5,000.00	Requested in this applic	ation			
Islands Trust	\$250.00	Laura Patrick suggested	d there may be fund	ding - waiting to he	ar from staff	
SGI Tourism Partnership	\$500.00	They've agreed to put in				and
TOTAL	\$10,750.00					
Add'I funds needed	\$0.00					

# SALT SPRING ISLAND FARMLAND TRUST SOCIETY Compiled Financial Information Year Ended December 31, 2022



CHARTERED PROFESSIONAL ACCOUNTANTS

#### **COMPILATION ENGAGEMENT REPORT**

To the Members of Salt Spring Island Farmland Trust Society

On the basis of information provided by management, we have compiled the statement of financial position of Salt Spring Island Farmland Trust Society as at December 31, 2022, and the statements of revenues and expenditures and changes in net assets for the year then ended, and Note 1, which describes the basis of accounting applied in the preparation of the compiled financial information ("financial information").

Management is responsible for the accompanying financial information, including the accuracy and completeness of the underlying information used to compile it and the selection of the basis of accounting.

We performed this engagement in accordance with Canadian Standard on Related Services (CSRS) 4200, *Compilation Engagements*, which requires us to comply with relevant ethical requirements. Our responsibility is to assist management in the preparation of the financial information.

We did not perform an audit engagement or a review engagement, nor were we required to perform procedures to verify the accuracy or completeness of the information provided by management. Accordingly, we do not express an audit opinion or a review conclusion, or provide any form of assurance on the financial information.

Readers are cautioned that the financial information may not be appropriate for their purposes.

Salt Spring Island, British Columbia April 10, 2023 MCLEAN, LIZOTTE, WHEADON AND COMPANY Chartered Professional Accountants

Mikeen, Ligotto, Wheadon and Company

## SALT SPRING ISLAND FARMLAND TRUST SOCIETY **Statement of Financial Position**

**December 31, 2022** 

		2022	2021
ASSETS			
CURRENT			
Cash	\$	141,029	\$ 137,047
Accounts receivable		429	5,947
Goods and services tax recoverable		2,788	3,948
		144,246	146,942
PROPERTY, PLANT AND EQUIPMENT (Note 3)		2,237,031	2,152,678
ONG TERM INVESTMENTS		41,571	40,942
	<u>\$</u>	2,422,848	\$ 2,340,562
LIABILITIES AND NET ASSETS			
CURRENT			
Accounts payable	\$	4,148	\$ 31,539
Current portion of long term debt (Note 4)		-	13,201
Deferred capital contributions		646,840	587,982
Deferred BC Rural Dividend contribution		18,547	30,404
		669,535	663,126
ONG TERM DEBT (Note 4)	· ·	360,788	349,769
	-	1,030,323	1,012,895
NET ASSETS			
Unrestricted		58,638	28,819
Capital assets		1,333,887	1,298,848
		1,392,525	1,327,667
	\$	2,422,848	\$ 2,340,562

ON BEHALF OF THE BOARD	
Nicole Melanson	Director
Stephane Aucoin	Director

# SALT SPRING ISLAND FARMLAND TRUST SOCIETY Statement of Revenues and Expenditures Year Ended December 31, 2022

		2022		2021
REVENUES Donations	\$	65,770	\$	8,608
Government grant Rentals		29,389 10,550		43,417 9,352
	_	105,709		61,377
EXPENSES				
Advertising and promotion		9,267		2,258
Amortization		4,423		4,691
Business taxes, licenses and memberships		790		55
Consulting fees		2,144		6,434
Insurance		6,159		8,900
Interest and bank charges		94		98
Office		368		2,682
Workshops		850		1,278
Fundraising		-		258
Bookkeeping		2,827		-
Garden supplies		245		4,303
Professional fees		6,167		3,345
Repairs and maintenance		607		3,007
Salaries and wages		859		32,508
Sub-contracts		475		238
Training				145
Travel		-		660
Utilities		9,751		3,249
		45,026		74,109
EXCESS (DEFICIENCY) OF REVENUES OVER EXPENSES FROM				
OPERATIONS	_	60,683		(12,732)
OTHER INCOME				
Interest income		1,177		369
Deferred capital contribution	-	2,998		1,831
	_	4,175		2,200
EXCESS (DEFICIENCY) OF REVENUES OVER EXPENSES	\$	64,858	\$	(10,532)

# SALT SPRING ISLAND FARMLAND TRUST SOCIETY Statement of Changes in Net Assets Year Ended December 31, 2022

	Ur	Unrestricted Capital Assets			2022		2021	
NET ASSETS - BEGINNING OF YEAR EXCESS OF REVENUES OVER	\$	28,819	\$	1,298,848	\$	1,327,667	\$	1,338,199
EXPENSES		66,283		(1,425)		64,858		(10,532)
INTERFUND TRANSFERS		52,312		(52,312)		-		- /
CAPITAL ASSET ADDITIONS	_	(88,776)		88,776		-		
NET ASSETS - END OF YEAR	\$	58,638	\$	1,333,887	\$	1,392,525	\$	1,327,667

# SALT SPRING ISLAND FARMLAND TRUST SOCIETY Notes to Compiled Financial Information Year Ended December 31, 2022

#### 1. BASIS OF ACCOUNTING

The basis of accounting applied in the preparation of the statement of financial position of Salt Spring Island Farmland Trust Society as at December 31, 2022, and the statements of revenues and expenditures and changes in net assets for the year then ended is on the historical cost basis and reflects cash transactions with the addition of:

- accounts receivable and gst receivable
- property, plant and equipment recorded at historical cost and amortized on a declining balance method
- accounts payable and accrued liabilities
- revenues received in the current year for the following year are deferred
- revenues received in the current year for the capital assets are deferred and recognized as revenues on the same basis as the capital asset amortization

#### 2. PURPOSE OF THE ORGANIZATION

Salt Spring Island Farmland Trust Society (the "organization") is a not-for-profit organization of British Columbia. As a registered charity the organization is exempt from the payment of income tax under Subsection 149(1) of the Income Tax Act.

The society operates to preserve farmland and maintain community farm, and to create and operate community gardens.

As a registered not-for-profit organization, the society is dependent on various government, foundation and corporate entities and individuals for grants and donations to subsidize its operations. The Board of Directors is confident that support from these organizations will continue through the next year.

#### 3. PROPERTY, PLANT AND EQUIPMENT

	y <del></del>	Cost	 cumulated ortization	1	2022 Net book value	2021 Net book value
Land Buildings Equipment Computer equipment	\$	1,062,780 1,178,013 20,580 856	\$ 15,619 8,733 846	\$	1,062,780 1,162,394 11,847 10	\$ 1,062,780 1,078,865 11,011 22
	\$	2,262,229	\$ 25,198	\$	2,237,031	\$ 2,152,678

The Beddis road property is a 0.6 hectare property of vacant land that was gifted to the Sal Spring Island Farmland Trust Society on December 7, 2012 as a condition of a rezoning application. No charitable receipt was issued.

The Fulford-Ganges road property is a 25 Hectare property that was gifted to the Salt Spring Island Farmland Trust Society as an amenity in a rezoning application. The property was transferred from the SSI Farmers Institute in January 2013. No charitable receipt was issued.

# SALT SPRING ISLAND FARMLAND TRUST SOCIETY Notes to Compiled Financial Information Year Ended December 31, 2022

4.	LONG TERM DEBT		
		2022	2021
	951624 Ontario Ltd. loan bearing interest only at 2% per annum, repayable in monthly payments of \$601. The loan matures on January 22, 2024.	\$ 360,788	\$ 362,970
	Amounts payable within one year	-	(13,201)
		\$ 360,788	\$ 349,769

On March 1, 2022, the mortgage was renegotiated with the lender to allow for interest only payments.

#### 5. REMUNERATION

On November 28, 2016, the new British Columbia Societies Act came into force. Included in the new Act is a requirement to disclose the remuneration paid to all directors, the ten highest paid employees and all contractors who are paid at least \$75,000 annually.

During the year, the Society did not pay any remuneration in excess of \$75,000 to any one director, employee, or contractor.





## **Capital Regional District**

**Grant-In-Aid Application Form** 

## **FOR ELECTORAL AREAS ONLY:**

Juan de Fuca

**Salt Spring Island** 

**Southern Gulf Islands** 

[Revised November 16, 2012]

#### **CRD GRANT-IN-AID APPLICATION FORM**

Grants-In-Aid are for the CRD Electoral Areas only: Juan de Fuca, Salt Spring Island, and Southern Gulf Islands

	Application Submitted By		
Name and Address of Applicant: Salt Spring and Southern Gulf Islands Community			
Services Society   268 Fulford-Ganges Road			
	Salt Spring Island, BC, V8K 2K6		
Contact(s): Rob Grant	(250) 537-99	250 537-9974	
(name)	(phone)	(fax)	
rgrant@ssics.ca			
Email address			
Contact(s): Rob Wiltzen	(250) 537-99	<u>250 537-9974</u>	
(name)	(phone)	(fax)	
rwiltzen@ssics.ca			
Email address			

## **Application Summary**

Project or purpose for which you require assistance:

Connection of Salt Spring Island Emergency Shelter to sewer line running adjacent to property.

Amount of grant requested \$\_12,000.00

To the best of my knowledge, all of the information that is provided in this application is true and correct. Furthermore, I hereby certify that this application for assistance is:

- NOT being made on behalf of an industrial, commercial, or business undertaking
- NOT available for the personal benefit of any individual, proprietor, member or shareholder

Rob Grant  Digitally signed by Rob Grant DN: cn=Rob Grant, o=Island Community Services, ou, email=rgrant@ssics.ca, c=CA Date: 2024.04.30 13:17:42-07'00'	Executive Director	
(signature of authorized signatory)	(title)	
Rob Grant		

#### **Applicant Profile**

1. Please describe the services / benefits that your organization provides to the community. Are these services / benefits available to the community from another organization or agency?

Island Community Services provides the only Emergency Shelter and homelessness services available on Salt Spring Island other than the Transition House that is specific to women and children fleeing domestic violence. The Shelter is operated 24 hours per day and 365 days per year. Among the over 30 different services in 8 different program areas, the Emergency Shelter is central to providing for the basic needs of the population for the marginalized and at-risk population that are without the necessities of food, clothing and shelter. The Emergency Shelter Program is funded by BC Housing while the property and facilities are the responsibility of Island Community Services, the operater.

2. Describe the geographic area that receives services or benefits from your organization.

The Society provides services in all of the Southern Gulf Islands and the only homelessness services in the Southern Gulf Islands. The Emergency Shelter is focused on providing shelter for the local population of Salt Spring Island as a priority.

3. Is your organization voluntary and non-profit? O NO O YES

Please detail any remuneration paid, or funds otherwise made available to members, officers, etc. of your organization.

There is no remuneration or funds otherwise paid to members, directors, officers of the society. The society runs on a mix of volunteer labour and paid staff.

Please indicate the number of members / volunteers in your organization and how long your organization has been in operation.

Island Community Services was first incorporated in 1975 and currently runs through a combination of 110 casual, part-time and full-time staff, and over 50 volunteers.

#### **Project / Proposal Profile**

1. Assistance is being requested for:

capital project and / or equipment	
special event	
other purpose (	

2. Please describe the proposal for which you are requesting assistance. Attach additional information if required.

Due to an aging and failing septic system, we are now under immediate pressure to tie the property in to the Ganges Sewer system. The application for inclusion into the service area was accepted and approved the local Ganges Sewer Local Services Commission at a special meeting on Monday April 29th, 2024.

In anticipation of the current circumstances we applied for inclusion back in December, 2022 and are pleased that we have finally been approved, although 18 months later. In that time we borne significant unforseen expenses in mitigating the impact to neighbours and the environment with the septic system with regular monthly pumpouts, sand spreading etc.

The quote for the actual work of tying the property into the sewer is attached and amounts to \$12,382.65. We are seeking assistance with this as our resources with the shelter have been severely impacted over the last year with the Shelter due to the current circumstances and other significant costs related to this project.

3. Please describe how this proposal will benefit the community.

The funding will help secure solid infrastructure and resiliency with the provision of the Emergency Shelter facility, which very often is subject to unforseen circumstances and conditions. The shelter program is funded by BC Housing but the building, facilities and its infrastructure are all the responsibility of Island Community Services.

Beyond the relief of the high cost of providing this infrastructure, there is ongoing benefit to neighbours and public health with regard to the most responsible and appropriate way for an Emergency Shelter to be disposing of its sewage waste.

#### **Funding and Financial Information**

- 1. Attach supporting financial information, i.e., budget / financial report. Ensure the following information is clearly itemized;
  - o project budget,
  - o grants / funding from other sources,
  - o funding contributed by applicant through fund raising activities or other sources of revenue and,
  - o financial statement that itemizes total expenses for the fiscal year, including any monies and/or benefits paid to members or officers.
- 2. Have you applied for a grant / funding from another source(s)? 

  NO 

  YES

  If yes, complete the following chart. If no, please explain We had not been approved by the local Commission yet so funding applications not appropriate.

Name of Grant or Funding	\$ Amount Applied For	Status of Grant Application			
Name of Grant or Funding Agency		Approved (Y)	Denied (Y)	Pending (Y)	
		0	0	0	
		0	0	0	
		0	0	0	
		0	0	0	

3.	Have you received assistance (grant in aid / waiving of fees, etc.), from the CRD ir
	previous years?

NO YES..... If yes, please complete the following chart.

Year	\$ Amount	Purpose for which assistance was used

<ol><li>Does your organization</li></ol>	ation:
--	--------

Offer direct financial assistance to individuals or families?	Yes      No
Provide services that fall within the mandate of either a senior government or a local service agency?	• Yes • No
Provide an opportunity for individuals to make direct Contributions to the project (e.g., fundraising for the project?	• Yes • No
Or, is your organization:	
part of a Provincial or National fund raising campaign?	O Yes O No
The information provided in Section 4 is for data collection purposes.	

### Followup:

Please refer to Page 6 of the *Grant-In-Aid - Application Completion Guide* regarding the following:

### 1. Acknowledgement

### 2. Reporting

# Please remember to attach:

- 1. Project budget
- 2. Financial statement for your organization

# 105 Kilner Road Connection to Ganges Sewer System Project Budget

Cost:	
Charlie's Excavating Quote	\$12,382.65
Tank pump / Septic decomission	\$5,000.00
Project Management	\$2,000.00
Landscaping	\$1,000.00
CRD Application Fee	\$1,000.00
Herald Engineering	\$1,200.00
Capacity purchase surcharge	\$8,938.60
Total	\$31,521.25
Funding Sources:	
CRD Grant-in-Aid	\$12,000
Island Community Services	\$19,521.25
Total	\$31,521.25

# Salt Spring and Southern Gulf Islands Community Services Society Financial Statements Year Ended March 31, 2023





#### **Independent Auditor's Report**

#### To the Members of Salt Spring and Southern Gulf Islands Community Services Society

#### Report on the Financial Statements

#### Opinion

We have audited the financial statements of Salt Spring and Southern Gulf Islands Community Services Society (the Society), which comprise the statement of financial position as at March 31, 2023, and the statements of changes in net assets, revenues and expenditures and cash flows for the year then ended, and notes to the financial statements, including a summary of significant accounting policies.

In our opinion, the accompanying financial statements present fairly, in all material respects, the financial position of the Society as at March 31, 2023, and the results of its operations and cash flows for the year then ended in accordance with Canadian accounting standards for not-for-profit organizations (ASNPO).

#### **Basis for Opinion**

We conducted our audit in accordance with Canadian generally accepted auditing standards. Our responsibilities under those standards are further described in the *Auditor's Responsibilities for the Audit of the Financial Statements* section of our report. We are independent of the Society in accordance with ethical requirements that are relevant to our audit of the financial statements in Canada, and we have fulfilled our other ethical responsibilities in accordance with these requirements. We believe that the audit evidence we have obtained is sufficient and appropriate to provide a basis for our opinion.

# Responsibilities of Management and Those Charged with Governance for the Financial Statements

Management is responsible for the preparation and fair presentation of the financial statements in accordance with ASNPO, and for such internal control as management determines is necessary to enable the preparation of financial statements that are free from material misstatement, whether due to fraud or error.

In preparing the financial statements, management is responsible for assessing the Society's ability to continue as a going concern, disclosing, as applicable, matters related to going concern and using the going concern basis of accounting unless management either intends to liquidate the Society or to cease operations, or has no realistic alternative but to do so.

Those charged with governance are responsible for overseeing the Society's financial reporting process.

#### Auditor's Responsibilities for the Audit of the Financial Statements

Our objectives are to obtain reasonable assurance about whether the financial statements as a whole are free from material misstatement, whether due to fraud or error, and to issue an auditor's report that includes our opinion. Reasonable assurance is a high level of assurance, but is not a guarantee that an audit conducted in accordance with Canadian generally accepted auditing standards will always detect a material misstatement when it exists. Misstatements can arise from fraud or error and are considered material if, individually or in the aggregate, they could reasonably be expected to influence the economic decisions of users taken on the basis of these financial statements.

(continues)





As part of an audit in accordance with Canadian generally accepted auditing standards, we exercise professional judgment and maintain professional skepticism throughout the audit. We also:

- Identify and assess the risks of material misstatement of the financial statements, whether due to
  fraud or error, design and perform audit procedures responsive to those risks, and obtain audit
  evidence that is sufficient and appropriate to provide a basis for our opinion. The risk of not detecting
  a material misstatement resulting from fraud is higher than for one resulting from error, as fraud may
  involve collusion, forgery, intentional omissions, misrepresentations, or the override of internal
  control.
- Obtain an understanding of internal control relevant to the audit in order to design audit procedures
  that are appropriate in the circumstances, but not for the purpose of expressing an opinion on the
  effectiveness of the Society's internal control.
- Evaluate the appropriateness of accounting policies used and the reasonableness of accounting estimates and related disclosures made by management.
- Conclude on the appropriateness of management's use of the going concern basis of accounting and, based on the audit evidence obtained, whether a material uncertainty exists related to events or conditions that may cast significant doubt on the Society's ability to continue as a going concern. If we conclude that a material uncertainty exists, we are required to draw attention in our auditor's report to the related disclosures in the financial statements or, if such disclosures are inadequate, to modify our opinion. Our conclusions are based on the audit evidence obtained up to the date of our auditor's report. However, future events or conditions may cause the Society to cease to continue as a going concern.
- Evaluate the overall presentation, structure and content of the financial statements, including the
  disclosures, and whether the financial statements represent the underlying transactions and events in
  a manner that achieves fair presentation.

We communicate with those charged with governance regarding, among other matters, the planned scope and timing of the audit and significant audit findings, including any significant deficiencies in internal control that we identify during our audit.

#### Report on Other Legal and Regulatory Requirements

As required by the Societies Act of British Columbia, we report that, in our opinion, the accounting policies applied in preparing and presenting the financial statements in accordance with Canadian Accounting Standards for Not-for-profit Organizations have been applied on a basis consistent with that of the preceding year.

Victoria, British Columbia December 21, 2023

**Chartered Professional Accountants** 

Dusanj & Wirk

# Salt Spring and Southern Gulf Islands Community Services Society Statement of Financial Position

March 31, 2023

	2023 \$	2022 \$
Assets		
Current		
Cash and term deposits	682,412	895,797
Accounts receivable	591,864	225,952
Government remittances receivable	- 04 400	58,938
Prepaid expenses	84,432	82,679
	1,358,708	1,263,366
Property and equipment (Note 3)	19,264,658	18,399,207
Total assets	20,623,366	19,662,573
Liabilities		
Current		
Accounts payable and accrued liabilities (Note 5)	602,362	442,552
Government remittances payable	3,866	-
Deferred contributions (Note 6)	499,505	541,327
Current portion of long term debt (Note 4)	1,605,956	6,947,683
	2,711,689	7,931,562
Long term debt (Note 4)	10,126,407	3,390,865
Deferred contributions related to property and equipment (Note 7)	6,653,574	6,762,292
Total liabilities	_19,491,670	18,084,719
Net Assets		
Unrestricted	(157,382)	72,621
Internally restricted (Note 8)	363,452	363,452
Invested in property and equipment (Note 9)	925,626	1,141,781
	1,131,696	1,577,854
Total liabilities and net assets	20,623,366	19,662,573
Contingent liabilities (Note 10)		
Approved on behalf of the Board		
Director		
s <del></del>		
Director		

## Salt Spring and Southern Gulf Islands Community Services Society Statement of Changes in Net Assets Year Ended March 31, 2023

	Unrestricted \$	Internally Restricted \$	Invested in Property and Equipment \$	2023 \$	2022 \$
Net assets - beginning of year	72,621	363,452	1,141,781	1,577,854	1,436,606
Deficiency of revenues over operating expenses	(230,003)		(216,155)	(446,158)	141,248
Net assets - end of year	(157,382)	363,452	925,626	1,131,696	1,577,854

# Salt Spring and Southern Gulf Islands Community Services Society Statement of Revenues and Expenditures

Year Ended March 31, 2023

	2023 \$	2022 \$
Revenues	4 447 005	4.044.004
BC Housing	1,447,235	1,341,001
Community Living BC	1,063,255	1,066,169
Rental and room and board	702,156	719,661
Ministry for Children and Families	629,600	629,600
Subsidies and fees	447,256	399,432
Public Health Agency of Canada  Donations	435,720 380,221	435,720
Grants	297,212	229,542 465,048
Capital Regional District	278,692	274,573
Amortization of deferred capital contributions	243,007	238,413
Vancouver Island Health Authority	182,474	206,017
Prince George Nechako AETA	179,803	254,177
Canadian Mental Health Association	166,141	162,454
Recycled products and depot fees	153,555	122,044
United Way of the Lower Mainland	139,534	118,234
Vancouver Foundation	120,000	125,000
Loan forgiveness	95,680	95,680
School District #64	92,605	93,037
Ministry of Justice	77,053	74,803
United Way of Greater Victoria	47,500	11,000
Salt Spring Island Foundation	16,000	20,223
Victoria Foundation	7,101	39,492
Other revenue	497	2,146
	7,202,297	7,123,466
Operating expenses		
Advertising and promotion	8,291	11,882
Amortization of property and equipment	459,163	407,616
Centre expenses	66,908	51,488
Community programs	667,471	708,402
Food	382,820	292,012
Insurance	69,468	96,621
Interest on long term debt	303,178	101,608
Office	40,674	32,992
Other expenses (recoveries)	33,235	(27,390)
Professional fees	119,198	25,455
Program materials and supplies	106,615	180,846
Public Health Agency of Canada expenses	435,720	435,720
Rent	39,950	93,595
Repairs and maintenance	409,263	409,883
Staff development	10,709	5,805
Telephone and fax Travel and vehicle	47,289 52,476	48,653
	52,476 4 127 302	38,471
Wages and employee benefits	4,127,302	3,872,971
Water, utilities, and property taxes	268,725	195,588
	7,648,455	6,982,218
Excess (deficiency) of revenues over operating expenses	(446,158)	141,248

# Salt Spring and Southern Gulf Islands Community Services Society Statement of Cash Flows

Year Ended March 31, 2023

	2023 \$	2022 \$
Operating activities		
Excess (deficiency) of revenues over operating expenses Items not affecting cash:	(446,158)	141,248
Amortization of deferred capital contributions	(243,007)	(238,413)
Amortization of property and equipment	459,163	407,616
Loan forgiveness	(95,680)	(95,680)
	(325,682)	214,771
Changes in non-cash working capital:		
Accounts receivable	(365,912)	(37,340)
Government remittances receivable	58,938	359,246
Prepaid expenses	(1,753)	(27,819)
Accounts payable and accrued liabilities	159,809	91,692
Government remittances payable	3,866	-
Deferred contributions	(41,822)	(31,467)
	(186,874)	354,312
Cash flow from (used by) operating activities	(512,556)	569,083
Investing activity		
Purchase of property and equipment	(1,324,612)	(1,530,830)
Financing activities		
Proceeds from long term debt	1,570,919	1,050,674
Repayment of long term debt	(81,426)	(146,538)
Increase in deferred contributions related to property and equipment	134,290	213,186
Cash flow from financing activities	1,623,783	1,117,322
Increase (decrease) in cash flow	(213,385)	155,575
Cash - beginning of year	895,797	740,222
Cash - end of year	682,412	895,797
Cash consists of:		
Cash	507,095	771,282
Term deposits	175,317	124,515
	682,412	895,797

## Salt Spring and Southern Gulf Islands Community Services Society

#### **Notes to Financial Statements**

Year Ended March 31, 2023

#### 1. Purpose of the Society

Salt Spring and Southern Gulf Islands Community Services Society (the "Society") is incorporated under the Societies Act of British Columbia as a not-for-profit organization. As a registered charity, the Society is exempt from the payment of income tax under Subsection 149(1) of the Income Tax Act.

The objectives of the Society are to promote, plan, and develop comprehensive quality community services; to foster community planning of social services in the community and to provide services to those in need; and to assist individuals, local groups, and organizations in gaining information and access to resources and personal and/or government funding for citizens' groups.

#### 2. Significant accounting policies

#### Basis of presentation

The financial statements were prepared in accordance with Canadian accounting standards for not-for-profit organizations (ASNPO), and include the following significant accounting policies:

#### Fund accounting

The Unrestricted Fund reports revenues and expenses related to program delivery and administrative activities.

The Internally Restricted Fund reports the assets, liabilities, revenues, and expenses that are internally restricted for the purposes detailed in Note 8.

The Invested in Property and Equipment Fund reports the assets, liabilities, revenues, and expenses related to the Society's property and equipment and building improvements campaign.

#### Property and equipment

Property and equipment is stated at cost or deemed cost less accumulated amortization and is amortized over its estimated useful life on a straight-line basis at the following rates:

Buildings	38 - 50 years
Furniture and equipment	4 - 10 years
Leasehold improvements	Term of lease
Paving and asphalt	10 years
Vehicles	5 - 10 years

Property and equipment donated to the Society are recorded at fair market value on the date of donation if readily determinable.

Property and equipment under construction are not amortized until the asset is placed into use.

#### Capitalized costs

Capitalized costs include development costs, mortgage interest, realty taxes, interest on general borrowing, and administrative and general expenses incurred in the connection with the acquisition, development and construction of properties.

#### **Donated Services**

The Society and its members benefit greatly from donated services in the form of volunteer time for various committees. However, due to the difficulty in determining their fair value, donated services are not recognized in the financial statements.

(continues)

Year Ended March 31, 2023

#### 2. Significant accounting policies (continued)

#### Revenue recognition

The Society follows the deferral method of accounting for contributions. Externally restricted contributions, if any, are recognized as revenue in the year in which the related expenses are incurred. Unrestricted contributions are recognized as revenue when received or receivable if the amount to be received can be reasonably estimated and collection is reasonably assured.

#### Financial instruments policy

The Society initially measures its financial assets and financial liabilities at fair value. The Society subsequently measures all its financial liabilities at amortized cost, except for cash and term deposits which are measured at fair value. Changes in fair value are recognized in the statement of operations.

Financial assets measured at amortized cost include accounts receivable and government remittances receivable.

Financial liabilities measured at amortized cost include accounts payable and accrued liabilities, government remittances payable, and long term debt.

#### Measurement uncertainty

The preparation of financial statements in conformity with Canadian accounting standards for not-for-profit organizations requires management to make estimates and assumptions that affect the reported amount of assets and liabilities, disclosure of contingent assets and liabilities at the date of the financial statements, and the reported amounts of revenues and expenses during the period. Such estimates are periodically reviewed and any adjustments necessary are reported in earnings in the period in which they become known. Actual results could differ from these estimates.

#### Employee future benefits

The Society and its employees contribute to the Municipal Pension Plan, a multi-employer plan for group benefits. Defined contribution plan accounting is applied to multi-employer defined benefit plans and accordingly, contributions to these plans are expensed.

#### 3. Property and equipment

	2023		2022	
		Accumulated		Accumulated
	Cost	amortization	Cost	amortization
	\$	\$\$	\$	\$
Land	5,842,362		5,054,862	-
Buildings	15,378,452	2,254,714	14,849,480	1,889,671
Furniture and equipment	289,372	178,256	281,232	128,568
Leasehold improvements	85,852	85,852	85,852	81,639
Paving and asphalt	36,900	7,380	36,900	3,690
Vehicles	341,182	183,260	343,697	149,248
	21,974,120	2,709,462	20,652,023	2,252,816
Net book value	19,264,658		18,3	99,207

Year Ended March 31, 2023

	Long term debt	2023 \$	2022 \$
E	British Columbia Housing Management, non-interest bearing forgivable loan, registered April 23, 2007, forgiven 1/25 each year, commencing in the 11th year, secured by a mortgage, restrictive covenant, and an option to purchase in favour of the Provincial Rental Corporation.	997,120	1,049,600
E	British Columbia Housing Management, funds provided to assist with construction costs related to the 176 Bishops Walk Road development, balance repaid during the year.	-	6,522,029
C	Canada Housing and Mortgage Corporation Residential Rehabilitation Assistance Program, interest is included in the fully advanced amount.	50,400	93,600
C	Coast Capital Savings Federal Credit Union, monthly payments of \$26,311 including interest at 2.70% per annum, due April 1, 2032, secured by property at 176 Bishops Walk Road.	7,044,871	-
F	First National Financial, monthly payments of \$7,556 including interest at 3.53% per annum, due August 1, 2023, secured by property at 167 Rainbow Road.	1,320,691	1,364,250
١	/ancity Credit Union, monthly payments of \$1,862 including interest at 5.75% per annum, due April 16, 2028, secured by property at 129 Hereford Avenue.	247,721	252,702
١	/ancity Credit Union, monthly payments of \$2,270 including interest at 4.03% per annum, due March 5, 2025, secured by property at 129 Hereford Avenue and 105 Kilner Road.	397,979	409,069
Vancity Credit Union, monthly payments of \$3,793 including interest at 3.75% per annum, due September 15, 2025, secured by property at 143 Scotton Place.		625,504	647,298
١	/ancity Credit Union, monthly payments of \$6,806 including interest at 6.14% per annum, due February 15, 2028, secured by property at 131 Brinkworthy Road.	1,048,077	<u> </u>
		11,732,363	10,338,548
L	ess: current portion of long term debt	(1,605,956)	(6,947,683
		10,126,407	3,390,86
F	Principal repayment terms are approximately:		
	2024 2025 2026 2027 2028 Thereafter	\$ 1,605,956 631,051 796,920 223,949 1,172,399 7,302,088	

Year Ended March 31, 2023

#### 5. Accounts payable and accrued liabilities

Included in accounts payable and accrued liabilities is an equipment replacement reserve of \$19,000 (2022: \$19,000) for Lautman Drive as permitted by BC Housing.

#### 6. Deferred contributions

Deferred contributions represent contributions received in the current year that are related to a subsequent year. Changes in the deferred contributions balance are as follows:

	2023 \$	2022 \$
Balance, beginning of year Less: amounts recognized as revenue during the year Add: amounts received related to subsequent years	541,327 (413,982) 372,160	572,794 (382,232) 350,765
Balance, end of year	499,505	541,327

#### 7. Deferred contributions related to property and equipment

Deferred contributions related to property and equipment represent contributions restricted to acquiring property and equipment. Deferred contributions related to property and equipment are amortized on the same basis as the related property and equipment. The changes in the deferred contributions related to property and equipment balance for the year are as follows:

	2023 \$	2022 \$
Balance, beginning of year	6,762,292	6,774,180
Add: contributions related to property and equipment	134,289	226,525
Less: amounts amortized to revenue	(243,007)	(238,413)
Balance, end of year	6,653,574	6,762,292

#### 8. Internally restricted net assets

Internally restricted amounts are not available for other purposes without the approval of the Board of Directors. Internally restricted net asset balances are as follows:

	2023 \$	2022 \$
Building and Equipment Replacement	190,053	190,053
Food Bank	113,205	113,205
Core Inn	38,267	38,267
Emergency Shelter Fund	20,178	20,178
Murakami Gardens Community Housing Funds	1,749	1,749
	363,452	363,452

Year Ended March 31, 2023

#### 9. Net assets invested in property and equipment

	2023 \$	2022 \$
Property and equipment (Note 3)	19,264,658	18,399,207
Cash (deficit) relating to spent deferred capital contributions	46,905	(156,586)
Less amounts financed by:  Long term debt (Note 4)	11,732,363)	10,338,548)
Deferred contributions related to property and equipment (Note 7)	(6,653,574)	(6,762,292)
	925,626	1,141,781

#### 10. Contingent liabilities

The Society has a potential liability for sick leave totaling \$431,727 (2022: \$412,991).

The Society has a line of credit facility available of \$100,000 at a rate of prime + 1%, repayable on demand. The Society also has a letter of credit of \$10,050 available at a rate of prime + 2%, with the Capital Regional District being the beneficiary. The total balance outstanding at March 31, 2023 is \$nil.

### 11. Community Action Program for Children (CAPC)

The Society is the Host Agency for a coalition of twelve members that are funded by the Public Health Agency of Canada.

	2023	2022 \$
Receipts:		
Public Health Agency of Canada	435,720	435,720
Disbursements (grants to Coalition Members):		
Burnside Gorge Community Association	19,259	19,259
Esquimait Neighbourhood House Society	19,260	19,260
Fairfield Gonzales Community Association	19,260	19,260
Fernwood Neighbourhood Resource Group Society	19,260	19,260
Island Metis Family & Community Services Society	46,270	46,270
James Bay Community Project	69,227	69,227
Quadra Village Community Centre	19,260	19,260
Saanich Neighbourhood Place	19,260	19,260
Salt Spring and Southern Gulf Islands Community Services	53,980	53,980
Sooke Family Resource Society	54,170	54,170
Victoria Native Friendship Centre	39,356	39,356
Young Parents Support Network	57,158	57,158
-	435,720	435,720
Excess of receipts over disbursements		

## Salt Spring and Southern Gulf Islands Community Services Society Notes to Financial Statements Year Ended March 31, 2023

#### 12. Remuneration paid to directors, employees, and contractors

Under the Societies Act, societies must disclose remuneration paid to directors, employees, and contractors whose remuneration was at least \$75,000 for the fiscal year. During the year, there were eight (2022: seven) employees who met this criterion and the total amount of remuneration paid to these people was \$692,312 (2022: \$592,066). The Board of Directors receive no remuneration for their services other than reimbursement of expenses.

#### 13. Municipal Pension Plan

The Society and its employees contribute to the Municipal Pension Plan (the Plan), a jointly trusteed pension plan. The board of trustees, representing plan members and employers, is responsible for administering the Plan, including investment of the assets and administration of benefits. The Plan is a multi-employer defined benefit pension plan. Basic pension benefits are based on a formula. As at December 31, 2021, the plan has about 217,000 active members and approximately 118,000 retired members.

Every three years an actuarial valuation is performed to assess the financial position of the plan and the adequacy of the plan funding. The most recent actuarial valuation as at December 31, 2021 indicated a \$3,761 million funding surplus for basic pension benefits. The actuary does not attribute portions of the unfunded liability/surplus to individual employers. The next valuation will be as at December 31, 2024 with results available in 2025.

The Society paid \$204,131 for employer contributions to the Plan in 2023 (2022: \$163,808).

#### 14. Economic dependence

The Society is economically dependent on the Province of British Columbia for operating funding.

#### 15. Financial risks and concentration of risks

The Society is exposed to various risks through its financial instruments and has a comprehensive risk management framework to monitor, evaluate and manage these risks. The following analysis provides information about the Society's risk exposure and concentration as of March 31, 2023. There have been no significant changes in the Society's risk exposure from the prior year.

#### Credit risk

Credit risk is the risk that one party to a financial instrument will cause a financial loss for the other party by failing to discharge an obligation. The Society is potentially exposed to credit risk from its accounts receivable. Accounts receivable are not concentrated with a single party, and therefore, the Society is not subject to any significant concentration of credit risk. An allowance for doubtful accounts is established when factors surrounding the credit risk of specific accounts, historical trends, and other information indicate that an amount may not be collectible. At year end, an allowance for doubtful accounts is not required.

#### Interest rate risk

Interest rate risk is the risk that the fair value or future cash flows of a financial instrument will fluctuate because of changes in market interest rates. Financial instruments that potentially subject the Society to interest rate risk consist primarily of long term debt. The Society manages this risk by having a substantial amount of its long term debt at fixed rates of interest.

(continues)

Year Ended March 31, 2023

#### 15. Financial risks and concentration of risks (continued)

#### Liquidity risk

Liquidity risk is the risk that an entity will encounter difficulty in meeting obligations associated with financial liabilities. The Society does not face significant liquidity risk exposure.

#### Currency risk

Currency risk is the risk that the fair value or future cash flows of a financial instrument will fluctuate because of changes in foreign exchange rates. The Society does not face significant currency risk exposure.



# 570 Blackburn rd., Salt Spring Island, BC V8K 2H2 Tel- 250-537-2692, Fax-250-537-9267 chxssi@gmail.com

Feb 14th

2024

Kilner Rd septic tie in to 8"sewer running thru Community Services property

Saltspring

Engineering by others

Install Tank (machine time, labour and Trucking)	7,185.00
Concrete Manhole c/w lid	2,808.00
Pipe and fittings	680.00
Bedding material	1,120.00

**Labour and Material** 11,793.00 GST 589.65

Total 12,382.65

Based on 4" line from Kilnear house tieing into Community services Property with the installation of a manhole.



Received 2024 30 MM

Capital Regional District

Grant-In-Aid Application Form

**FOR ELECTORAL AREAS ONLY:** 

Juan de Fuca

Salt Spring Island

**Southern Gulf Islands** 

[Revised November 16, 2012]

### **CRD GRANT-IN-AID APPLICATION FORM**

Grants-In-Aid are for the CRD Electoral Areas only: Juan de Fuca, Salt Spring Island, and Southern Gulf Islands

	A	pplication	Submitted By	
Name and	Address of Applicant:	Salt Spring Isl	and Chamber of Comme	rce
	; <del>-</del>			
Contact(e)	Matthew Quetton			
Contact(s)	(name)		(phone)	(fax)
	matthew@saltspringcl	hamber.com	,	, ,
	Email address			
Contact(s):				
Contact(6).	(name)		(phone)	(fax)
	,		,,	, ,
	Email address			
		Application	n Summary	
Project or p	ourpose for which you re	equire assista	nce:	
Build rep	lacement bus shelter at	the Ganges \	isitor Centre, with more b	penches and
protection	n and architectural appe	eal to anchor t	his important corner in Ga	anges centre
Amount of	grant requested \$ 5,00	00.00		
Amount of	grant requested $\psi_{-}$			
			mation that is provided	
	•	-	y that this application for	
			strial, commercial, or bu t of any individual, prop	
	<i>t</i> avallable for the per areholder	sonai benem	or any individual, prop	rietor, member or
Jiii	archolder			
11	1			
1/1/1.	7.		Executive Director	
110	of authorities distance (		1	
signature	of authorized signato	ory)	(title)	
Matthew C				
(print nam	e)			

## **Applicant Profile**

1. Please describe the services / benefits that your organization provides to the community. Are these services / benefits available to the community from another organization or agency?

Among the benefits the Chamber provides to the business community, we also develop and host a variety of civic projects in and around Ganges that provide benefit to all residents and visitors. These have recently included the permanent instillation of public garbage bins around the Visitors Centre and Bus Shelter, and extend to our representation in the Harbour Walk, an seasonal events around Ganges.

2. Describe the geographic area that receives services or benefits from your organization.

Our business member benefits extend across Salt Spring, and our civic improvement projects focus on publicly accessible areas around Ganges.

3. Is your organization voluntary and non-profit? NO YES

Please detail any remuneration paid, or funds otherwise made available to members, officers, etc. of your organization.

The Chamber currently has one part-time contracted staff member, the Executive Director. In the summer months, 2-5 summer students are recruited as paid staff to supplement the work generously provided by our more than 40 volunteers. Business members receive no funds from the Chamber.

Please indicate the number of members / volunteers in your organization and how long your organization has been in operation.

Members = 240 Volunteers = 40+ In operation for over 50 years

## **Project / Proposal Profile**

Assistance is being requested for:

special event
Capital project to build new bus shelter other purpose (

2. Please describe the proposal for which you are requesting assistance. Attach additional information if required.

Salt Spring will get a new, locally built and architecturally-designed bus shelter near the Visitors' Centre this year thanks to a collaboration of nonprofit organizations and individuals. Accommodating more riders with better protecting, this shelter will be an attractive symbol in the heart of Ganges and signal of community accomplishment. Windsor has offered \$2,500 for materials, the Men's Shed has offered to build it, a local architect has offered to design it, and citizens have stepped forward to offer \$2,500 for this project. With a total estimated cost of \$10,000, above the in-kind contributions, \$5,000 has already been identified. If the LCC elects to support this project, the Chamber will submit working drawings tolslands Trust, then on approval to the Building Department for a permit. Full approvals are expected by June-July with construction completed by September-October. Having secured funds and partners, the Chamber is excited to also have created a fulsome partnership with local government in this inspiring project.

3. Please describe how this proposal will benefit the community.

The current shelter, a generous donation from the Lions, has outlived its utility at this location, become unsightly due to wear and damage, and will be returned to the Lions as a shelter behind the Hall. Salt Spring deserves a marque, locally-built shelter that accommodates many bus riders with protection from weather. With the completion of this shelter, expected to be Sept-Oct 2024, riders will not be forced to wait for the bus on adjacent stone steps. Significantly more riders will be protected from inclement weather, including wind, rain, snow and even beating sun. While designed with bus riders in mind, this shelter will also be a pleasing structure in the heart of our village, replacing a scarred metal building by one with a soaring, angled roof; glass; and plentiful handcrafted bench seating (see attached rendering). Expected be an important source of community pride, it will please not only local bus riders and visitors, but it is also expected to put a smile on the faces of locals as well.

## **Funding and Financial Information**

- 1. Attach supporting financial information, i.e., budget / financial report. Ensure the following information is clearly itemized;
  - o project budget,
  - o grants / funding from other sources,
  - o funding contributed by applicant through fund raising activities or other sources of revenue and,
  - o financial statement that itemizes total expenses for the fiscal year, including any monies and/or benefits paid to members or officers.

2.	Have you applied for a grant / funding from another source(s)?	ONO	YES	
	If yes, complete the following chart. If no, please explain			_

Name of Count or Free dies	¢ A	Status of Grant Application				
Name of Grant or Funding Agency	\$ Amount Applied For	Approved (Y)	Denied (Y)	Pending (Y)		
Windsor (In-Kind)	\$ 2,500.00	•	0	0		
D. Maguire (In-Kind)	\$ 5,000.00	•	0	0		
Men's Shed	\$ 5,000.00	•	0	0		
		0	0	0		

- 3. Have you received assistance (grant in aid / waiving of fees, etc.), from the CRD in previous years?
  - NO YES..... If yes, please complete the following chart.

was used

4.	Does your organization:		
	Offer direct financial assistance to individuals or families?	O Yes	No
	Provide services that fall within the mandate of either a senior government or a local service agency?	O Yes	<b>○</b> No
	Provide an opportunity for individuals to make direct Contributions to the project (e.g., fundraising for the project?	Yes	O No
	Or, is your organization:		
	part of a Provincial or National fund raising campaign?	O Yes	No
	The information provided in Section 4 is for data collection purposes.		
Follov	wup:		
Please following	e refer to Page 6 of the <b>Grant-In-Aid - Application Completion Guide</b> ng:	regarding	g the
1. Ac	knowledgement		

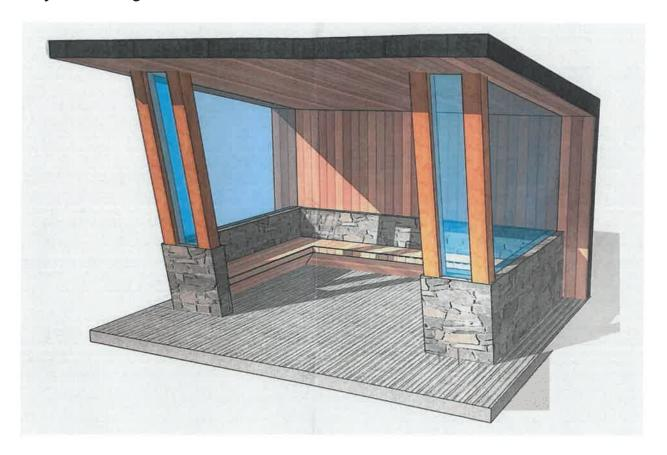
2. Reporting

## Please remember to attach:

- 1. Project budget
- 2. Financial statement for your organization

## SALT PSRING CHAMBER OF COMMERCE Grant-in-Aid Application Ganges Bus Shelter

## **Project Rendering**



## **Project Budget**

TOTAL	\$ 5,000
Materials and Fasteners	\$ 2,500
Safety Glass and Instillation	\$ 1,500
Concrete and Formwork	\$ 1,000

## SALT SPRING ISLAND CHAMBER OF COMMERCE

## **FINANCIAL INFORMATION**

## **MARCH 31, 2023**

## **TABLE OF CONTENTS**

	Page
Compilation Engagement Report	
Financial Information	
Statement of Financial Position	1
Statement of Operations and Changes in Net Asse	ets 2
Notes to the Financial Information	3



### **COMPILATION ENGAGEMENT REPORT**

To the Management of Salt Spring Island Chamber of Commerce:

On the basis of information provided by management, I have compiled the statement of financial position as of March 31, 2023, the statement of operations and changes in net assets for the year then ended, and note 1, which describes the basis of accounting applied in the preparation of the compiled financial information ("financial information").

Management is responsible for the accompanying financial information, including the accuracy and completeness of the underlying information used to compile it and the selection of the basis of accounting.

I performed this engagement in accordance with Canadian Standard on Related Services (CSRS) 4200, Compilation Engagements, which requires me to comply with relevant ethical requirements. My responsibility is to assist management in the preparation of the financial information.

I did not perform an audit engagement or a review engagement, nor was I required to perform procedures to verify the accuracy or completeness of the information provided by management. Accordingly, I do not express an audit opinion or a review conclusion or provide any form of assurance on the financial information.

Readers are cautioned that the financial information may not be appropriate for their purposes.

Victoria, BC June 26, 2023 Liquid Accounting and Tax Inc. Chartered Professional Accountant

Liquid Accounting and Tax

## SALT SPRING ISLAND CHAMBER OF COMMERCE STATEMENT OF FINANCIAL POSITION AS AT MARCH 31

134,859 \$ 54 1,455 136,368 2,895	150,141 11,969 1,455 163,565
1,455 136,368	11,969 1,455
1,455 136,368	11,969 1,455
1,455 136,368	11,969 1,455
136,368	1,455
·	163,565
2,895	
	3,619
139,263 \$	167,184
5,233 \$	15,403
134,402	132,105
10-1,-102	102,100
139,635	147,508
30,000	30,000
169,635	177,508
(20.272)	(10.224)
(30,372)	(10,324)
139,263 \$	167,184
139,263 \$	167,184
	169,635 (30,372)

## SALT SPRING ISLAND CHAMBER OF COMMERCE STATEMENT OF OPERATIONS AND CHANGES IN NET ASSETS FOR THE YEAR ENDED MARCH 31

		2023	2022
REVENUES			
Grants	\$	126,711 \$	205,688
Sponsorships and events	·	39,868	125
Memberships		37,264	31,959
Commissions and rebates		7,673	6,948
Visitor Centre		924	739
Interest income		460	407
Advertising	-		10,899
		212,900	256,765
EXPENDITURES			
Advertising and promotion		3,484	61,111
Amortization		724	904
Bad debts		-	1,757
Bank charges and interest		963	794
Board and committee travel and meetings		2,480	493
Bookkeeping and clerical		20,400	22,900
Dues and subscriptions		601	510
Fundraising and events		5,200	19
Grant expenses (note 2)		64,252	42,674
Insurance		5,160	2,438
Occupancy costs		20,695	29,444
Office		5,022	9,696
Professional fees		1,100	1,150
Salaries and related benefits		97,468	107,882
Telephone and internet		3,424	2,982
Website		1,975	6,082
		232,948	290,836
DEFICIENCY OF REVENUES OVER EXPENDITURES		(20,048)	(34,071)
NET ASSETS, BEGINNING OF YEAR	-	(10,324)	23,747
NET ASSETS, END OF YEAR	\$	(30,372)\$	(10,324)

## SALT SPRING ISLAND CHAMBER OF COMMERCE NOTES TO THE FINANCIAL INFORMATION AS AT MARCH 31, 2023

## 1. BASIS OF ACCOUNTING

The accompanying compiled financial information has been prepared on the historical cost basis, reflecting cash transactions with the addition of:

- accounts receivable less an allowance for doubtful accounts
- property, plant and equipment at cost with amortization on a systematic basis
- accounts payable and accrued liabilities

## 2. GRANT EXPENSES

		2023	2022
Subcontractor fees	\$	23,916 \$	31,349
Artist fees		37,700	_
Honorariums		2,500	_
Travel		136	-
Contest prizes	-	-	11,325
	\$	64,252 \$	42,674

## 3. PROPERTY, PLANT AND EQUIPMENT

	7	Cost	umulated ortization	2023	2022
Computer equipment Equipment	\$	9,063 11,176	\$ 7,149 \$ 10,195	1,914 \$ 981	2,392 1,227
	\$	20,239	\$ 17,344 \$	2,895 \$	3,619

## 4. **DEFERRED REVENUE**

Deferred revenue consists of memberships paid in advance and the unspent portion of grant funding received during the year.



## Appendix R: Figure 1 – proposed Ganges Exchange right of way acquisition





## Appendix S: Figure 2 – Infrastructure Priority Number 12 - 2021 Transit Future Service Review

## 12 Infrastructure Priorities 2022-2026 Priority Description Resources/Partners Ganges Exchange: 2 Additional Bays 2 additional bays needed for increase of peak service Ganges Village Plan integration opportunity (Islands Trust)



## REPORT TO THE SALT SPRING ISLAND LOCAL COMMUNITY COMMISSION MEETING OF Thursday, May 16, 2024

## **SUBJECT** SSI Local Community Commission Services External Grants 2024

## **ISSUE**

This report provides an update on new and in progress external grants activity for a period from January to May 2024.

## **BACKGROUND**

A summary of the external grant applications (Appendix A) details grants submission and the application status. Several projects in the Five-Year Financial Plans under the delegated authority of the Salt Spring Island Local Community Commission (LCC) are reliant on grant funding to proceed.

## <u>IMPLICATIONS</u>

Financial Implications

## **New Grants / Contributions Awarded**

- 1. \$14,616 Summer Student Grant to fund additional Summer Camp staff.
- 2. \$4,000 Salt Spring Island Foundation Community Grant To fund new bleachers for Portlock Park.
- 3. \$10,000 Salt Spring Island Foundation Community Grant To fund revitalization of the well at Portlock for irrigation.
- 4. \$5,000 Salt Spring Island Foundation Community Grant To fund new mirrors and barres for the dance classroom at SIMS.
- 5. \$100,000 Salt Spring Island Land Protection Fund to fund environmental assessments, trail development and signage for Mount Maxwell Community Park.

## **Upcoming Grants**

1. \$20, 000 BC Hydro Integrated Energy Audit - To fund an energy audit of Salt Spring Island Multi Space (SIMS).

## **CONCLUSION**

The Capital Regional District (CRD) recognizes grants are a supplementary funding source to address the needs of under the scope of the Local Community Commission services. A number of services under the LCC are reliant on grant funding to proceed.

## **RECOMMENDATION**

There is no recommendation. This report is for information only.

## Salt Sprig Island Community Commission – May 16, 2024 Salt Spring Island Local Community Commission Services External Grants

•		
Dan Ovington, BBA, Manager, Parks and Recreation		
Karla Campbell, MBA, BPA, Senior Manager, Salt Spring Electoral Area		

2

Appendix A: 2024 SSI LCC Services Grants Tracker

Submitted by:

Concurrence:



## 2024 SSI LCC Services Grants Tracker

(Updated as of 30-Apr-24)

	igstyle igytyle igstyle igytyle igytyle igytyle igytyle igstyle igytyle			
Approved	Pending	Unsuccessful		
8	0	1		
\$733,791	\$0	\$100,000		

## 2024 Approved Grants

Service Grant Program		Date Submitted	Project Status	Amount
	SSI Foundation- Special Events Coordinator (Extension approved for 2024 Easter Event)	30-Sep-19	100%	\$675
	SSI Foundation - Land Protection Fund (Mount Maxwell Assessents & Trail Development)	28-0ct-23	5%	\$100,000
Salt Spring Island Parks and	Summer Student Grant	3-Feb-24	100%	\$14,616
Recreation	SSI Foundation- Portlock Park Bleachers	28-Feb-24	5%	\$4,000
	SSI Foundation- Portlock Well Revitalization	28-Feb-24	5%	\$10,000
	SSI Foundation- SIMS Dance Studio Mirrors & Barres	20-Mar-24	5%	\$5,000
	Growing Communites Fund-Park Maintenance Yard Site Prep and utilies	6-Jun-23	5%	\$487,500
Salt Spring Island Tranportation BC Active Transportation- Merchant Mew Pathway		25-0ct-23	5%	\$112,000
			Total	\$733,791




## 2024 Pending Grants

Service	Grant Program	Date Submitted	Project Status	Amount
			Total	\$0

## 2024 Unsuccessful Grants

Service	Grant Program	Date Submitted	Project Status	Amount
Salt Spring Island Parks and	Rural Economic Diversification Fund (Harbourwalk	20-0ct-23	0%	¢100 000
Recreation	Designs)	20-0(1-23	040	\$100,000
			Total	\$100,000

Page 233



## THE HOUSING NOW HOMESHARE REGISTRY

Designed for the Rural Gulf Islands

A Southern Gulf Island Community Resource Centre Initiative







WITH GREAT RESPECT, HOUSING NOW ACKNOWLEDGES THAT OUR WORK TAKES PLACE ON THE TRADITIONAL, ANCESTRAL, AND UNCEDED HOMELANDS OF THE COAST SALISH PEOPLES. WE ARE SITUATED ON THE UNCEDED TERRITORIES OF THE WSANEC, HUL'QUMI'NUM, AND COAST SALISH PEOPLE OF GALIANO WHO HAVE LIVED HERE SINCE TIME IMMEMORIAL WE STRIVE TO FORGE RESPECTFUL AND RECIPROCAL WORKING RELATIONSHIPS WITH ALL INDIGENOUS PEOPLES FOR THE BENEFIT OF EVERY BEING WHO RESIDE ON THESE LANDS.



# THE HOUSING NOW HOMESHARE REGISTRY PROGRAM

Empowering home & property owners to take the next step in helping to create rental housing supply throughout the Gulf Islands

## Connecting Homeowners & Homeseekers

- **✓** Solution Focused
- **√**Expedient
- **√**Permitted
- **✓** Potential



## INTENTIONALLY DESIGNED

Gentle Density Housing Supply

Economically Inclusive

Community Engagement

Homesharer Supports



## HOMESHARE JUST MAKES SENSE

Stats. Can. 2021 reports

"Private Households occupied with one person" in the

Southern Gulf Islands 1,210

Salt Spring Island 1,590

If we convert even 10% of those households to homeshare, that's 280 rental units across 5 communities!





## 2023 IMPACTS ON COMMUNITY

- 22 homeowners participated
- 32 homeseekers participated
- 7 homesharer connections made
- 4 of the 7 were hospitality workforce



## Housing MOW



## HOMESHARE REGISTRY

## DISCOVER THE VALUE OF A RELIABLE HOUSEMATE

Whether you're in search of a rental or have a spare room to offer, let Housing NOW help take the guess work out of finding a likeminded housemate.

## **CONTACT US**

housingnow@sgicommunityresources.ca www.linktr.ee/sgihousing













## 2024

**GOALS & OBJECTIVES** 

- 15 20 Homesharer Matches
- HN Island AssociateInitiative
- 2024 Business Rental Housing Needs Poll
- Senior Homesharers
- Finding Resolutions
- o Podcast & App





## 2024 BUSINESS RENTAL HOUSING NEEDS POLL

- Anonymous Participation
- Business Profile
- Rental Housing Needs for Employees
- Current State Of Housing Availability Being Experienced
- Businesses' Self Driven Initiatives to Address **Rental Housing Shortages**
- Hiring Changes Due To Lack Of Affordable **Rental Housing**
- Service Capacity Changes Due To Lack Of **Employee Housing**
- And More!



## FONESHARE AS A CONCEPT

- Awareness & Education
- Building Trust
- Regulatory Compliance
- Strategic Partnerships. Page 242

# HOUSING NO





## REPORT TO SALT SPRING ISLAND LOCAL COMMUNITY COMMISSION MEETING OF THURSDAY, MARCH 21, 2024

## **SUBJECT** Housing Now HomeShare Registry Project

## **ISSUE SUMMARY**

To consider a contract to develop a multi-functional housing registry model in support of workforce housing on Salt Spring Island (SSI)

## **BACKGROUND**

In 2022 the Southern Gulf Islands Economic Sustainability Commission developed a Housing Now program with a HomeShare toolkit, home registry, and website. The Housing NOW project gathered data and responses through community engagement with businesses, community organizations, and private residents, to document the Southern Gulf Island housing experience. The program created opportunities for the registry's growth and sustainability by seeking collaboration with the Southern Gulf Island Tourism Partnership (SGITPS) to include Salt Spring Island as an additional service community of the Registry. The financial support supplied by the SGITPS allowed for the creation of a Salt Spring Island coordinator for this new branch of the Housing NOW Registry, as well as an additional advertising and print media budget.

On October 19, 2023, Local Community Commission staff were directed to work with Housing NOW to develop an SSI specific plan. The Housing NOW Project is a multi-functional housing registry model designed for the Southern Gulf Islands and Salt Spring. The next step is funding the SSI Housing Now HomeShare Registry project (Appendix A), which will produce an SSI housing Now Island associate onboarding and training program, conduct a business housing needs poll, home share community awareness campaign, business housing needs report, employer guarantor registry, SSI Housing Now landing pages, and a HomeSharer Finding Resolutions publication.

The employer guarantor is a component of the existing Housing NOW home share registry program, which supports workforce housing on Salt Spring Island. The employer guarantor component will be designed in consultation with the Salt Spring Chamber of Commerce and other for-profit organizations to determine the program parameters. This data collection will aid Housing Now in building a workforce housing toolkit of resources specific to Salt Spring Island and guide the creation of a fee-for-service payment structure that will apply to a diverse size range of employers in the region.

The Housing Now HomeShare registry project will create a functioning SSI housing registry model to facilitate numerous home-sharing opportunities. The contract work is \$22,830.00 to be funded from the economic development service.

## **ALTERNATIVES**

Alternative 1

The Salt Spring Island Local Community Commission approve a \$22,830 contract with the Southern Gulf Islands Community Resource Centre for a Housing Now HomeShare Registry for Salt Spring Island.

### Alternative 2

That this report be referred back to staff for additional information.

## **IMPLICATIONS**

## Financial Implications

The Housing Now HomeShare Registry project will be funded from 1.124 Economic Development service budget.

## Social Implications

The Housing Now Homeshare Registry will support building a workforce housing toolkit of resources specific to Salt Spring Island and guide the creation of a fee-for-service payment structure that will apply to a diverse size range of employers in the region.

## CONCLUSION

Seed funding from the SGI Community Economic Sustainability Commission and the SGITP, in 2023, allowed for the foundations of a Home Share Registry. With additional funding, the SSI Housing Now HomeShare Registry can continue to improve its function and be better equipped to address Salt Spring's more immediate workforce housing needs more broadly.

## RECOMMENDATION

The Salt Spring Island Local Community Commission approve a \$22,830 contract with the Southern Gulf Islands Community Resource Centre for a Housing Now HomeShare Registry for Salt Spring Island.

Submitted by:	Karla Campbell, MBA, BPA, Sr. Manager, SSI Electoral Area Administration
Concurrence:	Ted Robbins, B. Sc., C. Tech., Chief Administrative Officer

## ATTACHMENT(S)

Appendix A: Housing Now HomeShare Registry Project Work

## **Housing NOW Project**

## Statement of Work

Project Name: Housing NOW HomeShare Registry

Contractor Name: Southern Gulf Island Community Resource Centre

Dept./ Division: SSI Capital Regional District Prepared by SGICRC Staff: Janey Rowland, PPA

## **Project Overview**

The Housing NOW Project is proceeding in its next stage of development in creating a multi - functional Housing Registry model designed for the Southern Gulf Islands and Salt Spring. The aim of the Southern Gulf Islands Community Resource Centre (SGICRC) is to design and implement an *Employer Guarantor* (EG) component to the existing Housing NOW (HN) HomeShare Registry Program, in support of workforce housing on Salt Spring Island.

The EG component will be designed under consultation with Salt Spring Chamber of Commerce members as well as other for-profit organizations, to support us in determining program parameters. This collection of data will aid HN in building a *Workforce Housing Toolkit* of resources specific to Salt Spring Island and guide us in the creation of a fee for service payment structure that will apply to a diverse size range of employers in the region.

Seed funding from the SGI Community Economic Sustainability Commission and the SGI Tourism Partnership Society, in 2023, has allowed for the foundations of our HomeShare Registry to be built. With additional support afforded the program by the SSI CRD/Local Community Commission; and with dedicated administration by the SGICRC, the HN HomeShare Registry can continue to improve its function and be better equipped to broadly address Salt Spring's more immediate workforce housing needs.

## **SCOPE**

In Scope	Out of Scope
SSI HomeShare Community Awareness Campaign	Populating Database
SSI Housing NOW Landing Pages	
SSI Business Housing Poll/Survey	
SSI Business Housing Needs Report	
Employer Guarantor Registry Program Component	
HomeSharer Conflict Resolution Processes	
HomeSharer 'Finding Resolutions' Publication	

## PROJECT DELIVERABLES

	Deliverables
1.	SSI Housing NOW Island Associate Initiative
2.	SSI Business Housing Needs Poll
3.	SSI HomeShare Community Awareness Campaign
4.	SSI Business Housing Needs Report
5.	Employer Guarantor Registry Component
6.	SSI Housing NOW Landing Pages
7.	HomeSharer 'Finding Resolution' Publication

## TIMELINE

Milestones	Delivery Date
SSI Housing NOW Island Associate Initiative	April 30, 2024
SSI Business Housing Needs Poll	May 15, 2024
SSI HomeShare Community Awareness Campaign	May 30, 2024
Employer Guarantor Registry Component	June 30, 2024
SSI Business Housing Needs Report	July 15, 2024
SSI Housing NOW Website Landing Pages	July 30, 2024
HomeSharer 'Finding Resolution' Publication	September 1, 2024

## PROJECT TEAM

Role	Team Member	Implementation	Project Review
Project Sponsor	SSI CRD, LCC		
CRD Project Manager	Karla Campbell, CRD		
CRC Project Manager	Melody Pender, CRC	Management, Budget, Final Deliverables, and Program Oversight	

Program Manager	Janey Rowland, CRC	Creation, Coordination, and Execution of Project Plan	
Housing Registry Coordinator	Jacqueline Dupuis, CRC	Redesign and Execution of Registry Processes, Communications, HomeSharer Support	
SSI Housing NOW Coordinator	Max Baron- Veale	Execution of Program Directives, Community Engagement, Program Reporting	
SSI Housing NOW Island Associate	TBD	Coordinator Support, Community Engagement	
Project Support	Karla Campbell, CRD	Advisory	

## **KEY STAKEHOLDERS**

Stakeholder	Affected or interested	Role or Involvement
SSI, SGI EA - Capital Regional District	The project will help to address both short- and long-term housing shortages in the SGI and SSI Electoral Areas	1
SGI Community Economic Sustainability Commission	The project will create a functioning Housing Registry model that will facilitate numerous homesharing opportunities in the SGIs	C, A
SSI Local Community Commission (LCC)	The project will create a functioning Housing Registry model that will facilitate numerous homesharing opportunities in the SGIs	C, A
SGI Tourism Partnership Society	The project will create opportunities for workforce housing in support of the entire region's visitor economy	С,
SGI Community Resource Centre	The project will support community capacity building through the creation of workforce housing	PD, A
SSI, SGI Businesses and NPOs	The project will support functionality of community services and programs through the creation of workforce housing	I
SSI, SGI General Public	The project will help in the creation of immediate and affordable housing opportunities in the region	I

## **WORK PLAN**

Timeline	Description
April 1 - 30	Employee onboarding and training, SSI business consultation and community outreach
April 1 - 30	Business Housing Needs poll - design, engagement strategy, systems of procedure
May 1 - 30	Community awareness campaign - program design, media engagement and implementation
June 1 - 30	Employer Guarantor Component - Community engagement strategy, business outreach
June 1 - 30	Employer Guarantor Component - Registry document (redesign), data (research and collection), community engagement
July 1 - 30	Conflict Resolution Processes - Restorative Justice SSI, Community Justice Program (SGI)
July 15	SSI Business Housing Needs Report
July 1 - 30	Webmaster - website revisions and SSI landing page
Aug 1 - 30	HomeSharer Conflict Resolution - processes, document design, community engagement
Sept 1-30	Marketing/Community Engagement - In - person and online community events, outreach



## REPORT SALT SPRING ISLAND LOCAL COMMUNITY COMMISSION MEETING OF THURSDAY, MAY 16, 2024

## SUBJECT Salt Spring Island Parks and Recreation - 2024-2025 Fees and Charges

## <u>ISSUE</u>

To provide the Salt Spring Island Local Community Commission with recommendations for the 2024-2025 Recreation Services and Facilities Fees and charges Bylaw, effective September 1, 2024.

## **BACKGROUND**

Each year, all Capital Regional District (CRD) recreation centres are required to review and analyze their fees and charges and recommend any changes for approval by the CRD Board.

The annual process for reviewing Fees and Charges includes consideration of:

- Past and actual budget expenses and revenues
- Activity and usage levels
- Recognition of desired recovery rates and operational deficits
- Operational assumptions regarding access, facility enhancements and recovery
- Fees and charges at other municipal recreation departments
- Previous year's fee increases
- Social and economic conditions; and
- Salt Spring Island Parks and Recreation Fees and Charges Guidelines

The primary consideration in the review of recreation fees and changes is to find a balance between fiscal accountability, access to recreation services, and the marketplace. User fees and other income generate revenue and offset the tax requisition required to provide parks and recreation services and programs.

	2023	2024
Revenue Sources as a % of Total Revenue:	(Actual)	(Budget)
Requisition	71.26%	77.17%
Pool	11.13%	8.63%
Park Land	6.30%	4.91%
Community Recreation	8.17%	8.33%
Community Parks	3.14%	0.96%
Total	100%	100%

Wages, operating costs and inflation impact the cost to operate facilities and deliver programs and services. While revenues have increased over the past two years, escalating operating costs and annual wage increases have resulted in year-end deficits. Staff are recommending a 3-4% increase to most fees and charges. Fees and charges are updated annually in amendments to Bylaw No. 3623, "Capital Regional District Recreation Services and Facilities Fees and Charges Bylaw No. 1, 2009", which contains fees for all CRD recreation Centres.

## Salt Spring Island Local Community Commission – May 16, 2024 Salt Spring Island Parks and Recreation Services – 2024-2025 Fees and Charges

All fees are to be rounded to the nearest nickel and are listed before applicable tax. Program registration fees are not included in the fees and charges bylaw. Fees included in the fees and charges bylaw include:

- Recreation Centre Admission Fees (SIMS & Rainbow)
- Rainbow Recreation Pool Rental Rates
- Field and Court Rental Rates
- Gym Rental Rates
- Classroom and Storage Rental Rates
- Park Use Rental Rates
- Miscellaneous Fees

## Proposed Fees and Charges Adjustments and Changes (Appendix A)

## Recreation Centre Admission Fees:

- o 3% increase to adult single admission and timed passes
- Apply formulas to offer reduced admission fees for youth (75%), child (60%), family (200%) and tot (0%).
- o The addition of a \$5.00 roller skating rental fee
- \$25.00 annual staff pass for admission at SSI Recreation facilities.
  - A discounted annual staff pass for drop in programs is also recommended to improve employee recruitment and retention and overall health and wellness of our staff. While other recreation centres in the Greater Victoria area provide free drop-in admissions to staff including Panorama and SEAPARC, Salt Spring Island Recreation services are unique given reduced capacity and financial implications.

## Rainbow Recreation Pool Rental Rates:

- o 3-4% increase to commercial booking rates
- Apply formulas to offer reduced rental rates for non-profit adult (75%) and youth (60%).

## Field and Court Rental Rates:

- 4% increase to commercial booking rates
- Apply formulas to offer reduced rental rates for non-profit adult (75%) and youth (60%).
- \$5.00 daily playing field rental fee.
  - The addition of a playing field rental fee is also recommended for organized sport groups. A nominal daily fee is recommended initially with a plan to phase in a higher hourly fee in future years to minimize any cost barriers to participation.

## Gym Rental Rates:

- 4% increase to commercial booking rates
- Apply formulas to offer reduced rental rates for non-profit adult (75%) and youth (60%).

## • Classroom and Storage Rental Rates:

- 3-4% increase to commercial booking rates
- Apply formulas to offer reduced rental rates for non-profit adult (75%) and youth (60%).

## • Park Use Rental Rates:

- 3-4% increase to commercial park use rental rates
- Apply formulas to offer reduced rental rates for non-profit adult (75%) and youth (60%).
- o Removal of Saturday Market vendor daily and seasonal fees

## Miscellaneous Fees:

3-4% increase to miscellaneous fees excluding lockers

## **ALTERNATIVES**

That the Salt Spring Island Local Community Commission recommends to the Electoral Areas Committee and the Capital Regional District Board:

## Alternative 1

Approve the Salt Spring Island Parks and Recreation 2024/2025 Fees and Charges as presented in Appendix A.

## Alternative 2

Approve the Salt Spring Island Parks and Recreation 2024/2025 Fees and Charges as amended in Appendix A.

## **IMPLICATIONS**

## Social Implications

The proposed increase to admission and rental rates ensures fees remain comparable across greater Victoria and accounts for increased operating costs associated with inflation, while keeping recreation accessible to our community members encouraging active living.

## Financial Implications

User fees collected are used to reduce the tax requisition and for the delivery of recreation services. Recreation fees and charges continue to be reasonable and affordable for most residents and visitors and are in alignment with user fees across Greater Victoria. It is anticipated that the proposed increase will generate sufficient revenue to achieve targets for the 2024/2025 budget years.

## **CONCLUSION**

Each year, the fees and charges for recreation services are re-evaluated to determine if new charges are required and if existing fees need to be adjusted. Comparing fees to other recreation centres and looking at social and financial factors, the recommendation is that most fees should be increased by an average of 3.5%.

### **RECOMMENDATION**

That the Salt Spring Island Local Community Commission recommends that the Electoral Areas Committee and the Capital Regional District Board approve the Salt Spring Island Parks and Recreation 2024/2025 Fees and Charges as presented in Appendix A.

Submitted by:	Dan Ovington, BBA, Manager, Parks and Recreation
Concurrence:	Karla Campbell, MPA, BPA, Senior Manager, SSI Electoral Area
Concurrence:	Nelson Chan, MBA, FCPA, FCMA, Chief Financial Officer
Concurrence:	Ted Robbins, B.Sc., C Tech., Chief Administrative Officer

### **ATTACHMENT:**

Appendix A – Proposed Changes for 2024-2025 Fees and Charges

### SALT SPRING ISLAND PARKS AND RECREATION FEES AND CHARGES

2023 Bylaw 45	557 Fees and Charges		Proposed Changes for 2024-2025	% Change
RECREATION CENTR	RES (General Admission Fees; Subject	to applicable tax	)	
Adult (19 yrs and older)	Single Admission	\$6.30	\$6.50	3%
	*10x	\$56.70	\$58.50	3%
	*20x	\$107.10	\$110.50	3%
	1 month	\$62.90	\$65.10	3%
	*Annual Pass (12 months)	\$428.90	\$443.90	3%
Youth (13-18 yrs or valid student card)	Single Admission	\$4.70	\$4.90	4%
	*10x	\$42.30	\$44.10	4%
	*20x	\$80.00	\$83.30	4%
	1 month	\$47.20	\$48.85	3%
	*Annual Pass (12 months)	\$321.70	\$332.95	3%
Child (5-12 yrs)	Single Admission	\$3.80	\$3.90	3%
	*10x	\$34.20	\$35.10	3%
	*20x	\$64.60	\$66.30	3%
	1 month	\$37.75	\$39.05	3%
	*Annual Pass (12 months)	\$257.35	\$266.35	3%
Tot (4 yrs and under)		No charge	No charge	
Family (Maximum 5)	Single Admission	\$12.60	\$13.00	3%
	*10x	\$113.40	\$117.00	3%
	*20x	\$214.20	\$221.00	3%
	1 month	\$125.20	\$130.20	4%
	*Annual Pass (12 months)	\$853.70	\$887.80	4%
Aquatic Fitness	Single Admission	\$7.85	\$8.10	3%
	*10x	\$70.65	\$72.90	3%
	*20x	\$133.45	\$137.70	3%
	1 month	\$70.90	\$73.40	4%
	*Annual Pass (12 months)	\$601.50	\$622.55	3%

<sup>\*</sup> Punch and timed passes are currently not available for purchase or use at SIMS

<sup>- \$25.00</sup> Annual Staff Pass

RAINBOW RECREATION POOL REM	NTAL (Rates per hour unless otherw	ise noted; Subject to ap	oplicable tax)	
Commercial	Per Lane	\$24.75	\$25.60	3%
	*Entire Facility	\$148.50	\$153.70	4%
Adult Non-Profit	Per Lane	\$18.55	\$19.20	4%
	*Entire Facility	\$111.30	\$115.20	4%
Youth Non-Profit	Per Lane	\$14.85	\$15.35	3%
	*Entire Facility	\$89.10	\$92.20	3%
Lifeguard/Instructor (additional staff)	Per Lane	\$32.55	\$33.70	4%
* Lifeguard/Instructor is additional charge outside	of regular operating hours or where add	ditional staff is needed.		

<sup>-</sup> Single admission rates apply to each entry per day.

<sup>-</sup> Showers and half price swim times are half price of single admission.

<sup>- \$5.00</sup> roller skate rental fee

Tennis Courts (per court)	Youth Non-Profit	No charge	No charge	
Termine deante (per ceart)	Adult Non-Profit	No charge	No charge	
	Commercial	\$6.90	\$7.15	4%
Tennis Courts (Per Tournament)	Youth Non-Profit	\$26.90	\$27.85	49
	Adult Non-Profit	\$26.90	\$27.85	4%
	Commercial	<u>`</u>	e Park Use fees	
Multisport Court	Youth Non-Profit	\$7.05	\$7.30	4%
	Adult Non-Profit	\$8.90	\$9.10	2%
	Commercial	\$11.75	\$12.15	3%
Ball Diamonds	Youth Non-Profit	No charge	\$5.00/day	
	Adult Non-Profit	No charge	\$5.75/day	
	Commercial		e Park Use fees	
Ball Diamonds (Per Tournament)	Youth Non-Profit	\$26.90	\$27.85	4%
,	Adult Non-Profit	\$26.90	\$27.85	4%
	Commercial		e Park Use fees	
Main Field / Side Field– Portlock	Youth Non-Profit	No charge	\$5.00/day	
	Adult Non-Profit	No charge	\$5.75/day	
	Commercial		e Park Use fees	
Main or Side Field – Portlock (Per Tournament)	Youth Non-Profit	\$26.90	\$27.85	4%
	Adult Non-Profit	\$26.90	\$27.85	4%
	Commercial		e Park Use fees	
Main or Side Field – Portlock (Per Tournament)	Youth Non-Profit	\$26.90	\$27.85	4%
	Adult Non-Profit	\$26.90	\$27.85	4%
	Commercial		e Park Use fees	
Jogging Track		No charge	No charge	
Gym Rental (Day fee based on five hours of use):	RENTAL (Subject to applicable		ΦΕ4.4E	40/
Youth Non-Profit	Per Hour	\$49.70	\$51.45	4%
After School Creny	Per Day Per Hour	\$248.50	\$257.10	3% 4%
After School Gropu	Per Hour	\$25.00	\$25.90	
Adult Non-Profit	Per Day	\$62.10 \$310.50	\$64.30	4% 4%
Commercial	Per Hour		\$321.40	
Commercial		\$82.80	\$85.70	4%
	Per Day	\$414.00	\$428.50	4%
ROOM AND STORAGE R	ENTAL (Rates per month; Sub	ject to applicable tax	)	
Small Classroom	Youth Non-Profit	\$341.55	\$353.50	3%
	Adult Non-Profit	\$426.95	\$441.85	3%
	0	<b>#500.05</b>	Ø500.45	
	Commercial	\$569.25	\$589.15	3%
Large Classroom	Youth Non-Profit	\$569.25 \$372.60	\$385.65	3% 4%
Large Classroom			<u> </u>	
	Youth Non-Profit	\$372.60	\$385.65	4%
	Youth Non-Profit Adult Non-Profit	\$372.60 \$465.75	\$385.65 \$482.05	4% 3% 4% 4%
	Youth Non-Profit Adult Non-Profit Commercial Youth Non-Profit Adult Non-Profit	\$372.60 \$465.75 \$621.00	\$385.65 \$482.05 \$642.75	4% 3% 4% 4% 3%
Small Storage Room	Youth Non-Profit Adult Non-Profit Commercial Youth Non-Profit Adult Non-Profit Commercial	\$372.60 \$465.75 \$621.00 \$46.55 \$58.20 \$77.60	\$385.65 \$482.05 \$642.75 \$48.20 \$60.20 \$80.30	4% 3% 4% 4% 3% 3%
	Youth Non-Profit Adult Non-Profit Commercial Youth Non-Profit Adult Non-Profit Commercial Youth Non-Profit	\$372.60 \$465.75 \$621.00 \$46.55 \$58.20 \$77.60 \$93.15	\$385.65 \$482.05 \$642.75 \$48.20 \$60.20 \$80.30 \$96.40	4% 3% 4% 4% 3% 3% 3%
Small Storage Room	Youth Non-Profit Adult Non-Profit Commercial Youth Non-Profit Adult Non-Profit Commercial Youth Non-Profit Adult Non-Profit	\$372.60 \$465.75 \$621.00 \$46.55 \$58.20 \$77.60 \$93.15 \$116.45	\$385.65 \$482.05 \$642.75 \$48.20 \$60.20 \$80.30 \$96.40 \$120.50	4% 3% 4% 4% 3% 3% 3% 3%
Small Storage Room  Large Storage Room	Youth Non-Profit Adult Non-Profit Commercial Youth Non-Profit Adult Non-Profit Commercial Youth Non-Profit Adult Non-Profit Commercial	\$372.60 \$465.75 \$621.00 \$46.55 \$58.20 \$77.60 \$93.15 \$116.45 \$155.25	\$385.65 \$482.05 \$642.75 \$48.20 \$60.20 \$80.30 \$96.40 \$120.50 \$160.70	4% 3% 4% 4% 3% 3% 3% 4%
Small Storage Room  Large Storage Room	Youth Non-Profit Adult Non-Profit Commercial Youth Non-Profit Adult Non-Profit Commercial Youth Non-Profit Adult Non-Profit Commercial Youth Non-Profit Commercial Youth Non-Profit	\$372.60 \$465.75 \$621.00 \$46.55 \$58.20 \$77.60 \$93.15 \$116.45 \$155.25	\$385.65 \$482.05 \$642.75 \$48.20 \$60.20 \$80.30 \$96.40 \$120.50 \$160.70 \$16.70	4% 3% 4% 4% 3% 3% 3% 4% 3%
Small Storage Room  Large Storage Room	Youth Non-Profit Adult Non-Profit Commercial Youth Non-Profit Adult Non-Profit Commercial Youth Non-Profit Adult Non-Profit Commercial Youth Non-Profit Commercial Youth Non-Profit Adult Non-Profit Adult Non-Profit	\$372.60 \$465.75 \$621.00 \$46.55 \$58.20 \$77.60 \$93.15 \$116.45 \$155.25 \$16.15 \$20.20	\$385.65 \$482.05 \$642.75 \$48.20 \$60.20 \$80.30 \$96.40 \$120.50 \$160.70 \$16.70 \$20.90	4% 3% 4% 4% 3% 3% 3% 3% 4% 3%
Small Storage Room  Large Storage Room  Meeting Room / Classroom (per hour)	Youth Non-Profit Adult Non-Profit Commercial Youth Non-Profit Adult Non-Profit Commercial Youth Non-Profit Adult Non-Profit Commercial Youth Non-Profit Commercial Youth Non-Profit Adult Non-Profit Commercial	\$372.60 \$465.75 \$621.00 \$46.55 \$58.20 \$77.60 \$93.15 \$116.45 \$155.25 \$16.15 \$20.20 \$26.90	\$385.65 \$482.05 \$642.75 \$48.20 \$60.20 \$80.30 \$96.40 \$120.50 \$160.70 \$16.70 \$20.90 \$27.85	4% 3% 4% 3% 3% 3% 3% 3% 4% 3% 4%
Small Storage Room	Youth Non-Profit Adult Non-Profit Commercial Youth Non-Profit Adult Non-Profit Commercial Youth Non-Profit Adult Non-Profit Commercial Youth Non-Profit Commercial Youth Non-Profit Adult Non-Profit Adult Non-Profit	\$372.60 \$465.75 \$621.00 \$46.55 \$58.20 \$77.60 \$93.15 \$116.45 \$155.25 \$16.15 \$20.20	\$385.65 \$482.05 \$642.75 \$48.20 \$60.20 \$80.30 \$96.40 \$120.50 \$160.70 \$16.70 \$20.90	4% 3% 4% 4% 3% 3% 3% 3% 4% 3%

PARK USE (Rates per day unle	ss otherwise noted; Subjec	t to applicable tax)		
Commercial Filming		\$324.75	\$336.10	3%
Commercial Service or Activity		\$224.10	\$231.95	4%
	Rate per Week	\$560.15	\$579.75	3%
Commercial Temporary One-Time Use	Rate per Hour	\$112.00	\$115.90	3%
Research Activity – such as specimen collection, surveys, inventories, monitoring plots		\$33.65	\$34.85	4%
Wedding Ceremony		\$258.75	\$267.80	3%
Special Event or Activity:			·	
(Day fee based on five hours of use)				
Youth Non-Profit	Rate per Hour	\$9.70	\$10.00	3%
	Rate per Day	\$48.50	\$50.15	3%
Adult Non-Profit	Rate per Hour	\$12.10	\$12.55	4%
	Rate per Day	\$60.50	\$62.70	4%
Commercial	Rate per Hour	\$16.15	\$16.70	3%
	Rate per Day	\$80.75	\$83.60	4%
Gazebo and Picnic Shelters: (Day fee based on five hours of use)				
Youth Non-Profit	Rate per Hour	\$7.05	\$7.30	4%
	Rate per Day	\$35.75	\$36.95	3%
Adult Non-Profit	Rate per Hour	\$8.90	\$9.10	2%
	Rate per Day	\$44.50	\$46.20	4%
Commercial	Rate per Hour	\$11.75	\$12.15	3%
	Rate per Day	\$59.50	\$61.60	4%
MISCELLANEOUS	FEES (Subject to applicabl	e tax)		
Tent Rental (Plus staff time)		\$45.20	\$46.80	4%
Road Sign at Portlock (Commercial)	Rate per Week	\$28.00	\$29.00	4%
Clean Up Fee	Rate per Hour	\$42.25	\$43.75	4%
Maintenance Staff	Rate per Hour	\$42.25	\$43.75	4%
Table Rental (per table)	Rate per Day	\$11.55	\$11.95	3%
Chair Rental (per chair)	Rate per Day	\$2.25	\$2.35	4%
Refund Fee (No charge to leave credit on account)	(non-taxable)	\$5.00	\$5.20	4%
NSF Cheque Fee/Declined Credit Card	(non-taxable)	\$20.00	\$20.70	4%
Membership Card Replacement	(non-taxable)	\$5.00	\$5.20	4%
Locker (Small/Medium)	(non-taxable)	\$0.25	\$0.25	0%
Locker (Large)	(non-taxable)	\$0.50	\$0.50	0%
Water/Wash Station	Rate per Season	\$48.60	\$50.30	3%
Power	Rate per Season	\$34.65	\$36.40	5%
Damage Deposit (Major Event/Tournament)		20% of Con	ntract	

### A One-Of-A-Kind Virtual Event

### **Rural Islands Economic Partnership**

### **RIEP FORUM**

### November 15-16 2024

**CONNECT** - Reconnect and make new connections in small groups and 1-on-1. Get to know the faces and hear the experiences of other BC rural islanders like you, from North to South, Sointula to Salt Spring - islanders who support achieving sustainable local economies for keeping our islands resilient and vibrant.

**REFLECT** - Join with other rural islanders as we share our common stories via Roundtables and Spotlights. Explore the known and unknown. When we make time to reflect upon shared experiences, it's easier to chart a path forward.

**COLLABORATE** – Together to map out an enduring Socio-Cultural-Economic EcoSystem Unique To Island Life – facilitated by local and provincial champions representing the community economic development sector, funders, government, NPOs and academics.

**LEARN** – About and share innovative examples, solutions and key lessons learned for advancing inclusive regenerative local economies - from the arts and food security to housing, transportation and employment attraction-retention – join in on inspiring conversations for good change

**MOVE FORWARD** – Jump into our mini-action labs – identify and brainstorm opportunities specific to your business/organization/community. We'll apply a RIEP collaborative lens to opportunities that participants identify, share resources and perspectives, and brainstorm potential actions.

### WHAT ISLANDERS ARE SAYING

Excerpt from Salt Spring RIEP new member profile-Robin Jenkinson, Island Pathways

"...the RIEP Forum brought so many brilliant people together in one place! At the end, I realized that the participants and I were completely aligned in our values and goals for a more connected and sustainable world"

"During the Forum I got to know people from different islands who are working on the same kinds of projects."

"Many of the participants, and in particular members of the RIEP team, expanded my perspective about cycle paths—that they're not only for individuals or tourists to get around. They shared a vision for zero-carbon cargo bike movement of goods, and cutting down on ferry line-ups and road congestion."

"After the Forum, I followed up on an invitation from one of my new connections to visit the trails on Hornby Island. Not only did this lead to new friendships, but also the discovery of transportation innovations, like the electric wheelbarrow they'd invented to move and compact gravel as their community volunteers built their island trails!"

### More ....

"I found the RIEP forum incredibly helpful to learn about how the various islands are tackling the many issues we all face."

"A great group that was very engaged with helping their own islands within the scope and understanding of working together for the greater good."

"A grassroots conference that feels more like a community gathering than a professional meeting that tackles big topics with great minds and focuses on values-based outcomes for problem solving while supporting community economic development in our region"

"As a great way to connect with other people who understand the struggles as an island business/ person and share same values that you would have but also offer fresh eyes to the situation because from another island. Great way to connect!!!"

"An opportunity to meet other islanders who experienced many of the same things but may have had different ways of dealing with issues and different solutions to common problems/experiences."

"A deeply informative, fun and friendly opportunity to learn from rural islanders and to share solutions that benefit all our efforts"

"A great opportunity to connect and build collaborative relationships with folks living and working on island communities to build capacity overall."

"An incredible way to feel a part of a larger effort to engage rural islanders and better understand opportunities and challenges directly from people who live there."

CAPITAL REGIONAL DISTRICT
5 YEAR CAPITAL PLAN
2024 - 2028
Senfor R.
Senfor No.

				30		100	PRO	PROJECT BUDGET & SCHEDULE	SCHEDULE			
11	Captal Esperations Type	Optal Payed 18th	Cultiful Project Sourciful bo	Local Project Budget Asset	Asset Clear Funding Source	a Damfoomed	702	5002	2002	Inc	ij	5 - Year Total acobs-pospulation
22-04	New	Comitudion Param for Path	Construction of section of Members Memo in the south of calculations and the post construction									
22-04	New	Construction Program for Pathway Network Merchant Mayer (300 m)	CRD Prolect Management	2000000	- Constant		\$ 200,000				10	200 000
24-01	New	Strategic Asset Menagement Plan & Accessibility Assessment	identify condition of pethways, develop prioritized list of maintenance and long turn planning including	90000			Ŕ				1	1
24-01	New	Stritenin Aerad Management Dlon & Accessibility desermant	COD Desired Memory									1
22-08	New	I rower Cennes Riced - Berrier removal or relocation	CONT. Trigger, mailtain ingrettering.  Dennister alternative planter Contract Dennishes Date Based and the Activities (1997)	1	Res			16,000	1		1	
		House-out to the last to the control of the control	Notificed of unities minig cover cerrges more from parent notes out. Includes CHD project management. Reministrative referents notificate handless along 1 Augs October Dood from Doods October 1 Augs of the Control of	-	Kes				14,000			14,000
22-08	Now	Lower Ganges Road - Concrete Berrier removel or refocation.	THE RESIDENCE OF THE RESIDENCE CONTRACTOR FOR THE SECOND COURS HOSE THE SECOND COURS HOS	\$ 60,000 8	Res	40			000'69 \$			89,000
22-12	New	Design and Construction of Pathway - Rainbow Road (350 m)	Design an explait sidewalk along the south side of Rainbow Road from Lower Ganges Road to 100-167  Figure on the figure of the south side of Rainbow Road from Lower Ganges Road to 100-167	\$ 1,075,000 8	Ree			**	S 60,000			80,000
22-12	Now	Design and Construction of Pathway - Reinbow Road (350 m)	Construct an asphalf addwerk along the south are of Reinbow Road from Lower Ganges Road to 100-167 Reinbow Road Including left fam lane neer LGR. Includes construction edministration and CRD project		Grant		40		\$ 10,000	\$ 700,000		710,000
27-12	New	Design and Construction of Pultway - Raintsow Road (350 m)	Condition as explinit addensity along the south side of Reinbow Road from Lower Canges Road to 100-167 Reinbow Road including left furn tene near LGR. Includes construction administration and CRD project.	8	Debt					306,000		305.000
22-14	New	Design and Construction of Pathway - Swanson Road (800 m)	Design of pathway network sections that has been designed in the previous year - Swanson Road from Atking	\$ 485,000 \$	Res			30.000				30,000
22-14	Now	Design and Construction of Pathway - Swanson Road (900 m)	Construktion of pathway network sector is that has been designed in the previous year - Swarson Road from Akkins to and of Lakevlew Creecent, Includes construction administration and GRD project narragement.	0	Grant				\$ 310,000			320,000
22-14	New	Design and Construction of Pathway - Swanson Road (900 m)	Construction of petitivesy network sections that has been designed in the previous year - Swarson Road from Atkins to end of Lakewiew Crescent. Includes construction administration and CRD project nanegement.	0	Detx			61	\$ 135,000			135,000
29-01	New	Design and Construction of Pathway - Park Drive (200 m)	Annual program to develop detailed design and obtain permits and regulatory approvals - Park Drive from LGR	\$ 190,000 \$	Res	69		50		20,000		20.000
23-01	New	Design and Construction of Pathway - Park Drive (200 m)	Construction of pathway network sections that has been designed in the previous year - Park Drive from LGR	60	Grant						\$ 105.000 \$	106,000
23-01	New	Design and Construction of Pathway - Park Drive (200 m)	Constituction of pathway network sections that has been designed in the previous year - Perk Drive from LGR to Addous Road. (39%) Includes constitution administration and CRD project management.		Det			w		8 6,000	8 00000	85,050
23-03	New	Design and construction of Pathway along harbour side on Lower Ganges Roed.	Design and engineering for a pathway along Lower Canges Road on the herbour side from Upper Ganges	\$ 1,180,000 S	Res		\$ 50,000	00 \$ 20,000				100.000
50-52	New	Design and construction of Pathway along herbour side on Lower Canges Road. (400 m)	Construction of a pathway along Lower Gangae Road on the harbour elde from Upper Ganges Road to the Intersection at Rainbow Road, Includes construction administral on and CRD project management. (70%		Grant		\$ 10,000			18		
22-03	New	Design and construction of Pathway along harbour side on Lower Ganges Roed. (400 m)	Construction of a pathway along Lower Gangas Rizad on the herbour side from Lipper Canges Road to the inferrenction at Rainbow Road. Induces construction administration and CRD project measurement. (30%)	on	Debt			\$ 320,000				320,000
24-02	New	Design and Construction of Pathway - Whims Road (300 m)	Detailed design and obtain permits and regulatory approvals - Whims Road from Malfivlew to North End Road,	\$ 256,000/8	800				1	4		
24-02	New	Design and Construction of Pethway • Whims Road (300 m)	Construction of a pathway along Whilms Road from Mailwiew to North End Road, and CRD Project	Ь	Grant	ı	+			-		on swarp
24-02	New	Design and Construction of Pailway - Whims Road (300 m)	Construction of a pathway along Whims Road from Makriew to North End Road, and CRD Project		Debi					ROOM S	98,000	
25-01	New	Design and Construction of Pathway - Sunset Road (500 m)	Dutailed design and obtain permits and regulatory approvals - Sursey, Road from Vesurius Bay Road to Duck	485.00038		ļ.			T			00000
25-01	New	Design and Comstruction of Pathway - Sunset Road (600 m)	Construction of a pathway along Sumant Road from Vesuvius Bay Road to Duck Creek Park. Includes	П	Grand						0 000 000	(
25-01	New	Design and Construction of Pathway - Surset Road (500 m)	Construction of a pathway along Sunsel Road from Vestvirus Bay Road to Duck Creek Park. Includes	0	Debi				1	1	130 000	П
22-09	Nove	Pathway Standards and Maintenence Cevelopment	Develop a set of standards and specifications for pethwey design, construction and maintenance. Includes	\$ 22.0008	Rec		\$ 22,000				1	22,000
23-05	New	Pathway Maintenance Equipment	Purchase of equipment for anow removal and pathway repairs and mainfanance.	\$ 55,000 E	Cesp	\$ 45,000	10		1			45,000
Z3-02	Now	Pathway Maintenance Equipment	Putchase of equipment for snow removal and pathway repairs and mainfarrance.		Res		\$ 10,000					
24-03	New	McPhilips Averue Pedestrian Facilities	Design of pedestrian facilities along McPhillips Avenue. Includes 30% of construction and CRD project	\$ 270,000 \$	Res		99			\$ 40,000 \$	\$ 000,00	ľ
24-03	New	McPhilips Avenue Pedestrian Facilities	Construction of pedestrian facilities along McPhillipe Avenue. (70% BCAT)	w	Grant						\$ 140,000 \$	
28-01	New	Design and Comstruction of Pathway - Drake Road (650 m)	Detailed design and obtain permits and regulatory approvals - Lower Ganges Road to 221 Drake Road along	\$ 485,000 9	Res		50				30,000	30,000
28-01	New	Design and Construction of Pothway - Drake Road (650 m)	Construction of a pathway from Lower danges. Road to 221 Drake Road slong Drake Road. Includes	ø	Grant	60					320,000	320,000
28-01	New	Design and Construction of Pathway - Drake Road (650 m)	Construction of a pathway from Lower Garges Roed to 221 Drake Road slong Drake Road, Includes	90	Oebk						\$ 135,000 \$	135,000
24-04	New	Referendum or Alternative Approval Process - Funding for Future Projects	Seek service area electure reprove to fund projects. Public Engagement for Future Projects. Undertake a	\$ 35,000 8	Res	89	\$ 35,000					35.000
28-01	New	Design and Construction of Pathway - Jackson Road (319 m)	Detailed design and obtain permits and regulatory approvals - Reinbow Road to Searkow Avenue along	\$ 250,000 8	Res				\$ 25,000			25.000
28-01	New	Design and Construction of Pathway - Jackson Road (310 m)	Construction of a pathway from Rainbow Roed to Seaview Avanue stangulackson Roed. Includes	ø	Grant	60	40		140,000			140 000
28-01	New	Design and Construction of Fathway - Jackson Road (310 m)	Contituation of a pathway from Rainbow Road to Seaview Avenue storg Jackson Road, Includes	ø	Debt	80			\$ 86,000			86.000
26-02	New	Legal Survey of Drake Road proposed pathway	Legal survey of Drake Road proposed palltway to befor understand pedestrian and cycling options. Includes	\$ 15,000 \$	Res			\$ 15,000				15 000
26-02	New	c	Propare designs in support of application for the BC Active Transportation infrastructure Centrif for Lower agrees and Fullion's dampes Read infra Reinbox Refor to Seewise Activative, McPfillige Avenue (Optim 1, 2023 Active Transportion Network Plant), Juckson Avenue and South Reinbow Read.	\$ 120,000 \$	D 65				\$ 100,000			100,000
28-02	Ngw	Prepare designs in support of application for the BC Active Transportation	CRD administration and project management.	ø	Res	69			\$ 20,000			20.000
			GRAND TOTAL	1 4,310,000		\$ 45.0	45,000 \$ 407,000	407.000 S 4.270.000 e			9 000 000	11
							I		L		8 1000 079 T 1070 000 T	A,310,000

Community Transportation (SSI) Reserve Summary Schedule 2024 - 2028 Financial Plan

# Reserve/Fund Summary

	Actual			Budget		
	2023	2024	2025	2026	2027	2028
Operating Reserve Fund	19,987	29,757	34,487	36,487	38,487	40.487
Pathways Capital Reserve Fund	355,426	248,426	238,426	150,426	165,426	120,426
Total	375,413	278,183	272,913	186,913	203,913	160,913

## Reserve Schedule

Reserve Fund: 1.238B Transportation (SSI) - Operating Reserve Fund - Bylaw 4146

For non-recurring repairs and maintenance on paths and trails

## Reserve Cash Flow

Fund:	1500	Actual			Budget		
Fund Centre:	105539	2023	2024	2025	2026	2027	2028
Beginning Balance		19,068	19,987	29,757	34,487	36,487	38,487
Transfer from Ops Budget		1	9,770	4,730	2,000	2,000	2,000
Planned Purchase		,	•	ı	1	ı	1
Interest Income*		919					
Ending Balance \$		19,987	29,757	34,487	36,487	38,487	40,487

# Assumptions/Background:

\*Interest should be included in determining the estimated ending balance for the current year. Interest in planning years nets against inflation which is not included.

## Reserve Schedule

Reserve Fund: 1.238B Transportation (SSI) - Capital Reserve Fund - Bylaw 3943

For Pathway and Bike Lane infrastructure

## Reserve Cash Flow

Fund:	1086	Actual			Budget		
Fund Centre:	102142	2023	2024	2025	2026	2027	2028
Beginning Balance		391,522	355,426	248,426	238,426	150,426	165,426
Transfer from Ops Budget		61,454	40,000	100,000	100,000	100,000	100,000
Transfer from Capital Fund		ı					
Planned Purchase		(115,000)	(147,000)	(110,000)	(188,000)	(85,000)	(145,000)
Interest Income*		17,450					
Ending Balance \$		355,426	248,426	238,426	150,426	165,426	120,426

## Assumptions/Background:

renewal of existing capital works and related debt servcing payments. Should allow for CRD to participate in partnership with Island Pathways on Fund balance to provide for capital expenditures for or in respect of capital projects, land, machinery or equipment for them and extension or planned projects

\*Interest should be included in determining the estimated ending balance for the current year. Interest in planning years nets against inflation which is not included.

Salt Spring Island Admir	nistration Project Tracker	ı		Report No. 14, 2024   January - March	differencetoget
Project	Description	Status	%	Comments	Timin
Priority Area: Drinking W	-				
Fulford Water Main Distribution System Replacement	Investigation, analysis, design and strategy for replacement of asbestos/concrete (A/C) sections of Fulford water main distribution system.	In-Progress	80	Consultant contract awarded Q4 2022. Draft Technical Report complete. Commission reviewed and provided comments. CRD responding to Commission questions and to bring forward report to Commission to finalize A/C replacement strategy.	Q4 2024
Beddis Intake Construction	Construct and install intake screen and pipe improvements	In-Progress	10	Seeking regulatory approval prior to procurement. Procuring riparian report. Preparing tender package. Requesting additional Grant funding to support this project.	Q4 2024
Highland Fernwood Intake Construction	Construct and install intake screen and pipe improvements	In-Progress	10	Seeking regulatory approval prior to procurement. Procuring riparian report. Preparing tender package. Requesting additional Grant funding to support this project.	Q4 2024
Highland/Fernwood - DAF Float Waste Pump Design and Construct	Design and construct waste pump.	On-Hold	80	Design complete. Delayed to 2023 due to insufficient funds available for construction in 2022. Revised operations procedures may preclude requirement.	Q2 2024
Highland (Legacy Service Area)	Highland Upper Reservoir Repair.	In-Progress	50	Detailed design essentially complete. Coordinate and include back up power design. Class A cost estimate required. Funding process (debt) for construction.	Q2 2025
Highland / Fernwood Back Up Power	Design back up power system for Highland /Fernwood water system.	In-Progress	95	Engineering and design essentially complete. Need to integrate final design with Upper Reservoir project.	Q1 2024
Fulford Water System Connection	Request to include a proposed development connected to the Fulford System	In-Progress	90	Draft impact study reviewed and feedback provided. Consulting	Q1 2024
Cedars of Tuam	New well and water treatment plant designs and construction; and water conservation plan.	On-Hold	10	Federal/provincial Investing in Canada Infrastructure Program grant application submitted February 2022. Grant application unsuccessful. Staff to develop alternatives. Staff seeking grant funding alternatives.	Q1 2024
Cedar Lane	Manganese treatment system engineering designs - Phase 1.	On-Hold	95	Engineering and design complete. Staff preparing report on the next steps to advance the infrastructure improvement and ratepayer consultation. Investigating alternate well. Grant funding has been received to support this project	Q1 2024
Dam Safety	Review weir and water licenses; and CRD responsibilities	On-hold	5	Consultation with province on inspection and reporting requirements.	Q1 2024
Lake level monitoring	Install lake level monitors in Weston and Cusheon Lake	In-Progress	10	Purchase and install lake level monitors	Q2 2024
Dragonfly Commons Water System	Dragonfly water systems transfer to CRD ownership	On-Hold	20	Owner to provide housing agreement and required to build water system to CRD standards.	NA
Turbidity meter on influent line	Install turbidity meter on influent line on Fulford water system.	In-Progress	95	Turbidity meters purchased	Q1 2024
Install in-line strainers	Install in-line strainers at Stewart Creek and Sunnyside pressure control stations on Beddis system.	In-Progress	10	Specifying equipment. Grant funding has been received to support this project.	Q4 2024
Design and install lifting apparatus	Design and install lifting apparatus for saturator lid at Fulford, Beddis and Highland Fernwood	In-Progress	95	Grant funding has been received to support this project. Design contract is essentially complete. Construction will be awarded.	Q2 2024

Salt Spring Island Admir	nistration Project Tracker			Report No. 14, 2024   January - March	differencetogeth
Project	Description	Status	%	Comments	Timing
Replace Impellers at Sunnyside Pump Station	Replace impellers at Sunnyside Pump Station to match Fulford WTP capacity.	In-Progress	15	Specifying impellers. Grant funding has been received to support this project.	Q2 2024
Priority Area: Sewer/Liqu	id Waste				
Ganges WWTP Storage	Concept Design for Storage at Ganges WWTP.	In-Progress	75	Currently reviewing preliminary design, analysis and cost estimates, as well as evaluating various options to optimize the construction of the storage/work area building. Coordinating with Aeration project	Q2 2024
Ganges WWTP Aeration System Design	Design for upgrade to Ganges WWTP aeration system.	In-Progress	20	Consultant contract awarded Q4 2022. Providing flow data and testing results to consultant. Continuing to gather data to support design. Preliminary report received.	Q2 2024
Ganges WWTP VFD Installation	VFD installation for the EQ Tank at the Ganges WWTP.	In-Progress	5	Project initiated. Included in Aeration System.	Q2 2024
Maliview WWTP Upgrade Detailed Design	Detailed design and cost estimation for upgrading of Maliview WWTP	In-Progress	45	Major equipment proposals received and being evaluated. Issued purchase order for major equipment (MBBR). Grant funding has been received to support this project.All Shop drawings received for major equipment have been received. Detailed design	Q2 2024
Maliview Electoral Assent for Borrowing	Electoral assent for borrowing of funds for the upcoming Maliview WWTP Upgrading Project	On-Hold		Grant awarded in the amount of \$1.98M. Staff hosted public open house/consultation March 2021. On hold until detailed designs and cost estimates are completed to determine amount of borrowing. Preparing FAQ for status update to ratepayers.	Q3 2024
Composting Facility	Community based composting facility and service agreement	In-Progress	70	Executing service planning and procurement of capital works to operationalize composting facility. Shelter redesign required for shelter foundation. Requesting an extension on the grant deadline (March 2024) to allow for improved ground conditions to install foundation. Grant funding has been received to support this project. Grant extension granted until June 30, 2024 to allow for facility completion due to ground conditions. Operating agreement and land tenure completed.	Q2 2024
Liquid Waste Treatment Upgrades	Public consultation and engagement strategy	On-Hold	5	Prepare a public consultation and engagement strategy to gather comments and input from the community on Option 4. On-hold while staff report back on the possibility of including geotubes pilot test study in the options.	
Liquid Waste Treatment Upgrades	Geotube Pilot Study	In-Progress	5	Preparing project scope and budget.	Q3 2024
Maliview Inflow and Infiltration Program	Investigation of sewer collection system to determine inflow and infiltration points and strategy for repair.	In-Progress	5	Project initiated.	Q4 2024
Ganges WWTP Membrane Lifting Brackets	Replace MBR membrane lifting brackets.	Complete	100		
Liquid Waste Burgoyne Grit Chamber	Design and install Grit Chamber to reduce maintenance on pumps and improve process	In-Progress	10	Project initiated. Design under way with Operations.	Q2 2024

Salt Spring Island Admi	nistration Project Tracker			Report No. 14, 2024   January - March	differencetoget
Project	Description	Status	%	Comments	Timin
Ganges Sewer Service Area Modelling	Update expand and recalibrate sewer model	In-Progress	5	Project initiated. RFP Posted.	Q3 2024
<b>Priority Area: Transporta</b>	ition				
Merchants' Mews Pathway Design	Design a separate pathway along Upper Ganges Rd from Leisure Lane to Merchants Mews	In-Progress	90	Contract awarded to Island Pathways to develop detailed designs to meet Min. of Transportation specifications; BC Active Transportation (BCAT) grant submitted Oct/22. Grant declined due to the designs not meeting standards. Drawings have been revised and BCAT Grant application to be submitted in October 2023; approved April 2024. Awaiting MoTI approval of drawings for anticpation fo tendering and construction in Q4.	Q2 2024
Rainbow Road Pathway Design	Design an asphalt sidewalk along Rainbow Road from 167 to Lower Ganges Road	On-Hold	5	Preparing Project Charter to define project scope. On-hold until Merchant Mews designs complete.	Q4 2024
Swanson Road Pathway Design	Design a pathway along Swanson Road from Atkins to Leisure Lane.	On-Hold	5	Preparing Project Charter to define project scope. On-hold until Rainbow Road designs complete.	Q4 2024
Bus Shelter	Design and construction for West Horel bus shelter	On Hold	20	Survey complete. Dec/22 application submitted through BC Transit's Bus Shelter Program. Will apply to MoTI's Minor Betterments program for funding. Grant funding has been	Q4 2024
Bus Shelter	Design and construction of art-inspired bus shelter at Mobrae Avenue and Vesuvius Bay Road	On-Hold	5	received to support this project. On Hold Design/build contract being developed with local contractor. Contractor has declined to work on project. Will apply to MoTl's Minor Betterments program for funding. Grant funding has been received to support this project. On hold	Q4 2024
Speed Reader Boards	Costing and installing speed reader boards at speed transition zones	Complete	100	Three of five locations approved by MoTI. Speed Reader Boards purchased. Support structure designed. Grant funding has been received to support this project. Installation completed.	Q1 2024
Transit Bus Depot	Concept designs for a transit bus dept including EV chargers	See Parks Works Yard		Please see Parks Works Yard project under Park Land section for updates on a shared facility to accommodate park maintenance facility and bus depot including EV chargers for both buses and CRD vehicles	
Bus Tour Parking	Ganges Village Tour Bus Parking Study	In-Progress	75	Assessment of potential locations within Ganges Village for	Q1 2024
Parking Proposal	Review parking proposal for additional Saturday parking in Ganges	Issue has arisen	20	Proponent will not be submitting a proposal	NA
Priority Area: Economic		•			
Economic Sustainability Bylaw Review	Review economic development service authority limits	In-Progress	20	Review economic development service authority to expand authority scope to do promotion of economic development broadly and address housing needs.	Q4 2023

Salt Spring Island Administration Project Tracker				Report No. 14, 2024   January - March	differencetogethe
Project	Description	Status	%	Comments	Timing
Priority Area: Parks and	d Recreation				
Park Land:					
Ganges Harbour Walk	A steering committee has been established to secure right of ways, develop designs and consult with the community to build the Ganges Harbour walk.	In-Progress	25	Application submitted to the Province to secure foreshore right of way within existing alignment. Province requested detailed designs be submitted. Conceptual designs are being drafted for consultation with upland owners, First Nations and the community to inform detailed design and Class D estimates (+/- 40%).	Q3 2024
Parks Works Yard	Maintenance facility designs and costing	In-Progress	5	Initiated conceptual designs to move ahead with approvals.  Designs will be coordinated with SSI transit O&M facility planning project for EV bus charging infrastructure and storage. Grant funding has been received to support this project.	Q4 2024
Parkland Acquisition - Playing Fields	Purchase additional parkland for the purpose of playing fields	Issue has arisen	0	On hold until suitable land outside of ALR become available	
Portlock Park Master Plan	Develop a master plan to reconfigure the park with the replacement of failing infrastructure	In-Progress	20	Staff and stakeholder workshop, draft designs presented to LCC and two community surveys are now complete. Information received was presented to LCC and incorporated into one draft design for LCC consideration. LCC has referred back to staff for additional consultation with stakeholders.	Q2 2024
Hydrofield - Field Upgrades	Proposed enhancement project to upgrade fields with two minor baseball and a soccer practice	Issue has arisen	5	Conceptual designs and cost estimates have been obtained. CRD has formalized a joint use agreement with SD64 for construction and field bookings. A private donation has been received to support this project	Q4 2024
Community Parks:	•	-	-		·
Mt. Maxwell Community Park Management Plan	Management Plan to inform use and open to the public.	In-Progress	5	RFP has closed and contract has been awarded. Consultation with First Nations is underway. Community consultation scheduled to begin in the spring.	Q3 2024
131 Brinkworthy Road	Private owner offered CRD a statutory right of way to develop a pedestrian pathway to connect Lower Ganges Road to the Brinkworthy community, alongside the western portion of the property along Brinkworthy Road	On-Hold	50	Land survey identifying SRW and trail location has been completed and right of way registered on title. Project is reliant on Community Works Funding (CWF) or grant funding for the project to proceed	
Trail Development - Trincomali	Development of a connector trail from Dunbabin Park to Trincomali Heights	On-Hold	25	Survey and environmental assessment now complete. Initial brush clearing partially complete. Project is on hold until additional staff resources become available.	
Fernwood Dock	Continue with maintenance and repairs as identified in the Condition Assessment report.	In-Progress	10	Completed condition assessment in 2023 to plan for capital works in 2024. Preventative maintenance has been completed in 2023.	Q4 2024

Salt Spring Island Adm	inistration Project Tracker			Report No. 14, 2024   January - March	differencetogethe
Project	Description	Status	%	Comments	Timing
Centennial Park Plaza	Replace plaza and install lighting in Centennial Park	Complete	100	Grant funding has been secured, detailed designs complete. Construction began in November 2023 and is scheduled for completion in March 2024. Grant funding has been received to support this project.	Q1 2024
Saturday Market	CRD to hand over the operation and management of the Saturday Market.	Complete	100	LoC for Market operation and management has been awarded to a local not for profit group.	Q1 2024
Drummond Park Playground	Replace the Drummond Park playground structure	Issue has arisen	5	An archaeologist has been retained to submit permits for approval of ground altering works on this site.	
Centennial Boardwalk Repair	Repair or replace boardwalk and railing as identified in the 2021 condition assessment report.	Complete		Preventative maintenance completed in 2023. Railing and piling repairs and been completed s to damaged section following a sail boat tying up to the railing.	Q1 2024
Community Recreation:					
Program Development	Develop additional programming for seniors, adults, and youth.  Additional programming to better utilize PARC bus	In-Progress	25	Recreation Program Assistant has been approved for 2024 to support additional program offerings including drop in gym activities and bus.	Q1 2024
Pool:	<u> </u>	•			•
Pool Electrical	Replacement of the Rainbow Recreation Centre electrical system	In-Progress	75	Assessment has been completed and so has a more detailed report with recommendations. Electrical room has been isolated and electrical equipment design is now complete. Tender has been awarded with replacement scheduled April 2024. CWF has been received to support this project.	Q2 2024
Pool Structural	Structural assessment for pool exterior wall	In-Progress	25	Assessment has been completed. Recommendations and costing have been brought back to LCC with a recommendation for debt borrowing. Alternative Approval Process (AAP) 2024 - repairs 2025	Q3 2025
Pool Cold Water Piping Replacement	Replacement of leaking piping aboove family change room at the Rainbow Recreaiton Centre	In-Progress	5	Piping above family change room began leaking in December. Several sections of pipe needing to be replaced. CWF has been allocated to support this project.	Q2 2024
Pool DDC Replacement	Replacement of pool DDC controls at the Rainbow Recreation Centre	In-Progress	5	DDC Controls were identified for replacement during last pool shutdown. CWF has been allocated to support this project.	Q2 2024
Other					
Library	Archives climate control system replacement	In-Progress	5	Climate control system to be replaced. CWF funding approved. Work will proceed upon Board budget apprvoal in March 2024.	Q2 2024