

### FERNWOOD AND HIGHLAND WATER SERVICE COMMISSION ANNUAL GENERAL MEETING

Notice of Meeting on Thursday, January 13, 2022 at 10:00 AM Creekside Meeting Room (CRD Office) 108-121 McPhillips Avenue, Salt Spring Island, BC

Gary Holman Laura Travelbea Brian Travelbea Carollin Wentworth

#### **Purpose of the Annual General Meeting**

The agenda for the Annual General Meeting (AGM) is approved by the members of the Commission. The purposes (and hence the agenda items) of the meeting are:

- To have the last year's AGM minutes approved (by Commission members), and to present reports on the work of the Commission on the past year's operation, maintenance, capital upgrades and financial information of the service to the service residents and owners,
- To nominate members for appointment to the Commission, and
- To enable the public to share comments on subjects which relate to the work of the Commission. The Commission can identify (under "new business") issues on which it wants feedback at the meeting. Motions raised by the public at the AGM will be considered by the commission at a subsequent regular meeting.

The Annual General Meeting is for the 2020 fiscal year.

#### **AGENDA**

#### 1. Territorial Acknowledgement / Call Meeting to Order

#### 2. Limited Space Meeting Resolution

That this resolution applies to the Fernwood and Highland Water Service Commission for the meeting being held on January 13, 2022 and that the attendance of the public at the place of the meeting will be limited in accordance with the applicable requirements or recommendations under the Public Health Act, despite the best efforts of the Commission because:

- a. The available meeting facilities cannot accommodate more than (10) people in person, including members of the Commission and staff, and
- There are no other facilities presently available that will allow physical attendance of the Commission and the public in sufficient numbers; and

That the Commission is ensuring openness, transparency, accessibility and accountability in respect of the open meeting by the following means:

- a. By making the meeting agenda, as well as the other relevant documents, available on the CRD website, and directing interested persons to the website by means of the notices provided in respect of the meeting,
- b. By making the minutes of the meeting available on the CRD website following the meeting.

**Zoom Link:** https://us06web.zoom.us/j/87529298452

	wood and Highland Water Service mission January 13, 2022	2
3.	Approval of Agenda	1-2
4.	Adoption of Minutes of the 2019 Annual General Meeting held on October 29, 2020	3-4
5.	Chair's Report	
6.	Report	
	6.1 Annual Report for 2020 Fiscal Year	5-19
7.	Election of Officers	
8.	New Business	
9.	Next Meeting - TBD	
10.	Adjournment	



Minutes of the Fiscal Year 2019 Annual General Meeting of the Highland/Fernwood, Highland and Fernwood Local Water Service Commissions Held Thursday, October 29, 2020, Lions Hall, 103 Bonnet Ave, Salt Spring Island, BC

#### **DRAFT**

Present:

**Commission Members**: Laura Travelbea, Brian Travelbea, Director Holman **Staff**: Karla Campbell, Senior Manager; Allen Xu, Manager Engineering; Matt McCrank, Senior Manager, Wastewater Infrastructure Operations; Dan Robson, Manager, Saanich Peninsula and Gulf Islands Operations; Lia Xu, Manager, Finance Services; Tracey Shaver, Recording Secretary.

Absent: Kevin Wilson

#### 1. Territorial Acknowledgement / Call Meeting to Order

Chair L. Travelbea called the meeting to order at 11:00 am with a Territorial Acknowledgement.

#### 2. Limited Space Meeting Resolution

**MOVED** by Commissioner B. Travelbea, **SECONDED** by Director Holman,

That this resolution applies to the Highland/Fernwood Water Service Commission for the meeting being held on October 29, 2020, and that the attendance of the public at the place of the meeting will be limited in accordance with the applicable requirements or recommendations under the Public Health Act, despite the best efforts of the Commission because:

- a. The available meeting facilities cannot accommodate more than (30) people in person, including members of the Commission and staff, and
- b. There are no other facilities presently available that will allow physical attendance of the Commission and the public in sufficient numbers; and

That the Commission is ensuring openness, transparency, accessibility and accountability in respect of the open meeting by the following means:

- a. By making the meeting agenda, as well as the other relevant documents, available on the CRD website, and directing interested persons to the website by means of the notices provided in respect of the meeting,
- b. By making the minutes of the meeting available on the CRD website following the meeting.

CARRIED

#### 3. Approval of Agenda

**MOVED** by Commissioner L. Travelbea, **SECONDED** by Commissioner B. Travelbea, That the combined Highland/Fernwood Water Service Commission agenda for the Fiscal Year 2019 Annual General Meeting be approved.

**CARRIED** 

#### 4. Adoption of Minutes of the 2018 Annual General Meeting held April 17, 2019

**MOVED** by Commissioner B. Travelbea, **SECONDED** by Director Holman, That the combined Highland/Fernwood Water Service Commission meeting minutes from the FY 2018 held on April 17, 2019 be approved.

**CARRIED** 

#### 5. Chair's Report- no report

#### 6. Report

#### 6.1 Annual Report for 2019 Fiscal Year

- 29% loss of water if high for small system
- Three reservoirs with leaking pipes; upper reservoir is at end of life cycle (40 yrs)
- Repairs and emergency responses driving costs; little left for preventative maintenance

**MOVED** by Commissioner B. Travelbea, **SECONDED** by Director Holman, That the fiscal year 2019 staff report for the combined highland/Fernwood water service be accepted for information.

**CARRIED** 

#### 7. Election of Officers

- Requests for volunteers was advertised for 30 days in advance of AGM.
- No nominations have come forward.
- Both Laura and Brian Travelbea agreed to continue for a second term beginning in 2021.
- 8. New Business none
- 9. Adjournment

**MOVED** by Director Holman, **SECONDED** by Commissioner B. Travelbea, That the meeting be adjourned at 11:24 am.

**CARRIED** 

CHAIR	
SENIOR MANAGER	

## Highland Fernwood Water Service

2020 Annual Report



#### INTRODUCTION

This report provides a summary of the Highland Fernwood Water Service for 2020. It includes a description of the service, summary of the water supply, demand and production, drinking water quality, operations highlights, capital project updates and financial report.

#### SERVICE DESCRIPTION

The Highland Fernwood Water Service is a semi-rural residential community located on Salt Spring Island and includes servicing Fernwood Elementary School.

The Highland service was first developed in the 1970's under the name Vesuvius Holdings and was converted to the Highland Water System in 1978. It then became a CRD service in 2004.

The Fernwood service was created in the 1970's by a private developer and was converted to the Fernwood Improvement Water District in 1984. It then became a Capital Regional District (CRD) service in 1989.

Water service to Highland and Maliview was administered by the Highland Water and Sewer Local Services Commission and water service to Fernwood was administered by the Fernwood Water Local Service Commission. A single commission to administer the merged service was established in 2020.

Previously, the two water services operated on separate treatment and distribution systems both drawing water from St. Mary Lake. As of mid-September 2012, both service areas are supplied through a single water treatment plant and interconnected distribution systems. A new operating budget was established in 2013 to accommodate the single treatment plant and combined distribution systems.

The Highland Fernwood Water Service (Figure 1) is comprised of 333 parcels of land with 321 of those parcels connected to the service.

The service obtains its drinking water from St. Mary Lake, which lies within an uncontrolled multiuse watershed. The CRD holds five licenses to divert a total of up to 230,000 m³ per year and store up to 30,800 m³. St. Mary Lake is subject to seasonal water quality changes and is affected by periodic algae blooms.

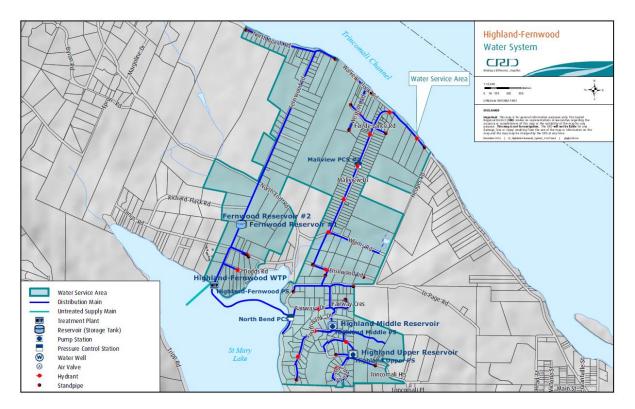


Figure 1: Highland Fernwood Water Service

The Highland Fernwood water system is primarily comprised of:

- a water treatment plant (WTP) that draws water from St. Mary Lake and treats it at a location on Maycock Road, adjacent to the lake. The water is treated using a rapid mix system, flocculation, dissolved air floatation (DAF) and filters, ultraviolet disinfection, then chlorination prior to being pumped, via the distribution system to two different reservoirs. The WTP design flow rate is 11.3 l/sec (150 lgpm);
- one raw water pump station on Maycock Road, adjacent to the lake. (flow rate of two pumps running is 4.6 l/sec (60 lgpm);
- approximately 12,000 m of water distribution pipe;
- 4 water reservoirs one 180 m³ (40,000 lg) on the Highland system, one 91 m³ (20,000 lg) on the Highland system, one 45 m³ (10,000 lg) on the Fernwood system and, one 91 m³ (20,000 lg) on the Fernwood system;
- 2 water system booster pumps:
  - One located at the Highlands Middle Reservoir
  - One located at the Highlands Upper Reservoir
- fire hydrants, standpipes, and gate valves;
- water service connections complete with water meters;
- 2 pressure reducing valve stations one on North End Road and one on Maliview Drive.

#### WATER PRODUCTION AND DEMAND

Referring to Figure 2, 78,025 cubic meters (m³) of water was extracted (water production) from St. Mary Lake in 2020; a 6% increase from the previous year and is a 5% decrease from the five year rolling average. Water demand (customer water billing) for the service totalled 49,854 m³ of water; a 2% increase from the previous year and a 2% decrease from the five year rolling average.

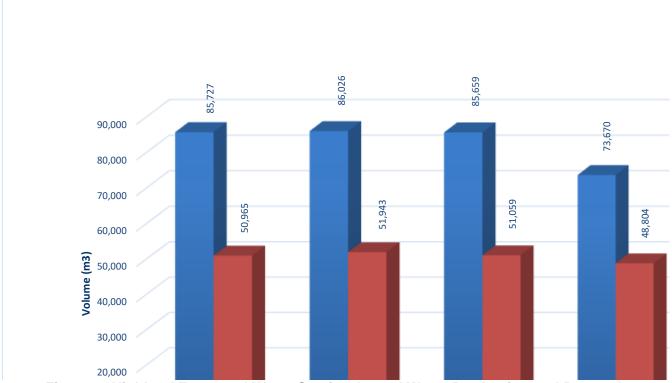


Figure 2: Highland Fernwood Water Service Annual Water Production and Demand

Water production by month for the past five years is shown in Figure 3. As with most water systems, water consumption follows a typical diurnal pattern where the monthly total flow peaks during the summer months. The 2019 monthly flow information is indicative of this diurnal pattern. However, for prior years it can be seen that the monthly flow trending does not follow this pattern and is indicative of water system leaks that influence and skew monthly production data.

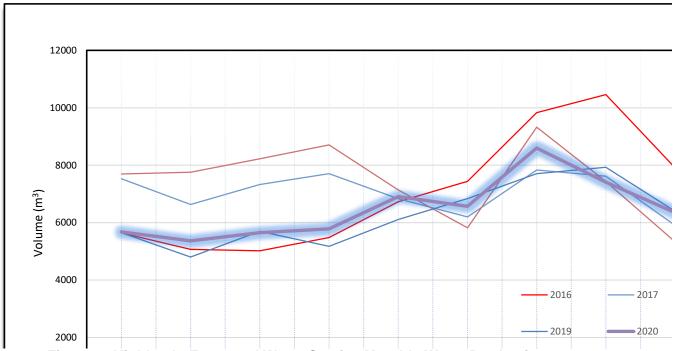


Figure 3: Highlands-Fernwood Water Service Monthly Water Production

The Highland Fernwood Water System is fully metered, and water meters are read quarterly. Water meters are manually read on a quarterly basis and the data enables water production and consumption to be compared in order to estimate leakage losses in the distribution system. The difference between water produced and water demand (total metered consumption) is called non-revenue water and includes distribution leaks, meter error, and unmetered uses such as fire hydrant usage, distribution system maintenance, and process water for the treatment plant. Non-revenue water is approximately 36%. Water loss is estimated to be approximately 32% which is considered high for a small water system such as Highland Fernwood.

#### WATER QUALITY

In 2020, the analytical results (biological, chemical and physical parameters) of water samples collected from the Highland Fernwood Water Systems indicated that the drinking water supplied to the customers was generally of good quality. Both, the Highland and the Fernwood distribution systems had challenges with water main breaks in 2020 that led to two Boil Water Advisories (BWA) in the Highland system (January 7 – 11 and July 17 – 31), and one BWA in the Fernwood system (June 13-15). Also, St. Mary Lake experienced a strong cyanobacteria bloom during the entire summer (May 12 – September 24) which had the potential to produce cyanotoxins. All samples taken from the intake of the Highland/Fernwood Water System tested negative for microcystin, a cyanotoxin frequently associated with such blooms. During this event, the Highland/Fernwood water treatment plant was able to produce safe and good quality drinking water. The Canadian Drinking Water Quality Guideline (GCDWQ) limit for turbidity (1 nephelometric turbidity unit (NTU)) in treated drinking water was exceeded on a number of occasions throughout the year at a few sampling stations in the Highland Distribution System, but also in the Fernwood Distribution System. These stations are typically characterized as low flow locations where particles and sediments are prone to settle in the pipes. A regular distribution pipe flushing program should address this issue.

The data below provides a summary of the water quality characteristics in 2020:

#### Raw Water:

- The raw water exhibited typically low concentrations of total coliform and *E. coli* bacteria throughout the cold weather periods, but much higher spikes during the summer.
- Cryptosporidium and Giardia parasites were detected in low concentrations in 2020.
- The analyses of raw water samples indicated low concentrations of iron and but elevated concentrations of manganese in the fall (November).
- The raw water was slightly hard (median hardness 38.9 mg/L CaCO<sub>3</sub>).
- The raw water turbidity (cloudiness) was near 1 NTU during most months, but well over 1 NTU between July and October. Highest raw water turbidity was registered in July with 2.3 NTU. This was as a result of algal activity.
- A median annual total organic carbon (TOC) concentration of 3.40 mg/L confirms the mesotrophic (semi-productive) to eutrophic (productive) status of St. Mary Lake.
- The summer-long cyanobacteria bloom in St Mary Lake finally subsided in late September.
   Despite the strong bloom, no cyanotoxins (microcystin) were detected in the raw water entering the treatment plant in 2020.

#### Treated Water:

- The treated water was safe to drink outside the periods with a BWA; no indicator bacteria were detected in any Fernwood Distribution System sample throughout the year. The Highland System had 3 consecutive total coliform positive results in one sampling location (November 17, 24, 26). An investigation revealed that a bird had built a nest inside the standpipe that was used for sampling. After the standpipe was cleaned and disinfected, the samples from this location tested negative for indicator bacteria.
- The treated water turbidity was typically well below the turbidity limit of 1.0 NTU throughout the
  year in most parts of the system. However, a few standpipes in the Highland and also in the
  Fernwood system occasionally registered elevated turbidity. These low flow locations need to
  be flushed regularly to remove accumulated pipe sediments.
- The levels of disinfection by-products (THM) across the Fernwood and the Highland Distribution System were well below the 100 μg/L limit in the GCDWQ. Haloacetic acids (HAA) were not tested in 2020 due to a history of concentrations consistently well below the GCDWQ limit of 80 μg/L. HAA concentrations will be tested again in 2021.
- The treated water TOC in both distribution systems was lower than in previous years, ranging from 1.4 to 2.0 mg/L in the Fernwood Distribution System, and 1.3 to 2.0 mg/L in the Highland Distribution System. There is currently no guideline in the GCDWQ for TOC levels, however the USEPA suggests a treated water TOC concentration of < 2 mg/L as confirmation of effective treatment and disinfection by-product control.</p>
- Elevated iron and/or manganese concentrations, which can lead to water discolouration, have been below the aesthetic guideline limits throughout both distribution systems.
- One sample from a standpipe in the Fernwood System exhibited elevated lead concentrations when insufficiently flushed prior to sampling.

Table 1, 2 and 3 attached below provide a summary of the 2020 raw and treated water test results.

Water Quality data collected from these two distribution systems can be reviewed on the following CRD website: https://www.crd.bc.ca/about/data/drinking-water-quality-reports

#### **OPERATIONAL HIGHLIGHTS**

The following is a summary of the major operational issues that were addressed by CRD Integrated Water Services staff:

- Emergency water distribution system multiple leak detection responses.
- Water system leak repair 120 LePage Road (resulted in a boil water advisory)
- Water system leak repair 324 Fernwood Road (resulted in a boil water advisory)
- Water system leak repair 201 Ensilwood Road
- Water system leak repair 272 Maliview Drive
- Water system leak repair 150 Southbank Drive
- Water Treatment Plant booster pump corrective maintenance
- Water Treatment Plant UV system corrective maintenance
- Emergency response to clogged raw water intake system

#### **CAPITAL IMPROVEMENTS**

#### **Fernwood and Highland Water Capital**

The following is a summary of the major capital improvements including year ending spending for 2020:

#### Water Intake Assessment (CE.677)

Fernwood water intake has not been performing as it should. Investigation and design of a new intake was commenced by a consultant engaged by the CRD.

Project	Spending
Budget	\$20,000
Project Management	(\$1,726)
Design (Engineering, Drafting, etc.)	(\$9,284)
Balance Remaining	\$8,990

#### Safe Work Procedures (CE.699.4501)

The work scope includes reviewing and developing safe work procedures for operational and maintenance tasks.

Project	Spending
Budget	\$17,000
Project Management	(\$444)
Contract	(\$3,177)
Supplies/Materials	(\$209)
Balance Remaining	\$13,170

#### Waste Pump Design and Construction (CE.707)

The control panel and pump for the DAF waste pump at the Highland Fernwood water treatment plant requires replacement. Investigation and design of a new waste pump will be completed by a consultant engaged by the CRD.

Project	Spending
Budget	\$80,000
Project Management	(\$1,589)
Balance Remaining	\$78,411

#### <u>Highland Upper Reservoir (CE.360.4655)</u>

<u>The Highland Upper Reservoir requires replacement.</u> Investigation and design of a new reservoir is in progress by a consultant engaged by the CRD.

Project	Spending
Budget	\$50,000
Project Management	(\$5,062)
Balance Remaining	\$44,938

#### 2020 FINANCIAL REPORT

Please refer to the attached 2020 Financial Reports. Revenue includes parcel taxes (Transfers from Government), fixed user fees (User Charges), water Sales (Sale-Water), interest on savings (Interest Earnings), a transfer from the Operating Reserve Fund, and miscellaneous revenue such as late payment charges (Other Revenue).

Expenses includes all costs of providing the service. General Government Services includes budget preparation, financial management, utility billing and risk management services. CRD Labour and Operating Costs includes CRD staff time as well as the costs of equipment, tools and vehicles. Debt servicing costs are interest and principal payments on long term debt. Other Expenses includes all other costs to administer and operate the water system, including insurance, supplies, water testing and electricity.

The difference between Revenue and Expenses is reported as Net Revenue (expenses). Any transfers to or from capital or reserve funds for the service (Transfers to Own Funds) are deducted from this amount and it is then added to any surplus or deficit carry forward from the prior year, yielding an Accumulated Surplus (or deficit) that is carried forward to the following year.

As of December 31, 2020, the accumulated deficit was (\$100,918) for Highland Fernwood Water Service. In alignment with Local Government Act Section 374 (11), if actual expenditures exceed actual revenues, any deficiency must be included in the next year's financial plan. The financial plan approved on March 24, 2021 incorporated this deficit.

#### **WATER SYSTEM PROBLEMS - WHO TO CALL:**

To report any event or to leave a message regarding the Highland/Fernwood Water System, call either:

CRD water system emergency call centre: 1-855-822-4426 (toll free)

CRD water system emergency call centre: 1-250-474-9630 (toll)

CRD water system general enquiries 1-800-663-4425 (toll free):

When phoning with respect to an emergency, please specify to the operator, the service area in which the emergency has occurred.

Submitted by:	Matthew McCrank, MSc., P.Eng. Senior Manager, Wastewater Infrastructure Operations
	Glenn Harris, Ph.D., R.P.Bio., Senior Manager, Environmental Protection
	Rianna Lachance, BCom, CPA, CA, Senior Manager Financial Services
	Karla Campbell, BPA, Senior Manager, Salt Spring Island Electoral Area
Concurrence	Ted Robbins, BSc, C.Tech, General Manager, Integrated Water Services

#### Attachment:

Table 1: 2020 Summary of Raw Water Test Results, Highland / Fernwood Water System

Table 2: 2020 Summary of Treated Water Test Results, Fernwood Distribution System

Table 3: 2020 Summary of Treated Water Test Results, Highland Distribution System

Attachment 1 2020 Financial Report - Highland/Fernwood Water

Attachment 2 2020 Financial Report -Highland Water (Debt Service)

Attachment 3 2020 Financial Report - Fernwood Water (Debt Service)

For questions related to this Annual Report please email <a href="mailto:saltspring@crd.bc.ca">saltspring@crd.bc.ca</a>

PARAMETER		20	20 ANALYT	ICAL RESUL	TS	CANADIAN GUIDELINES		2010 - 201	9 RESULTS
Parameter	Units of	Annual	Samples	Ra	nge	1 1		Samples	Range
Name	Measure	Median	Analyzed	Minimum	Maximum	<u>&lt;</u> = Less than or equal to	Median	Analyzed	Minimum-Maximu
means Not Detected by analytical m	nethod used								
		Phy	sical/Bio	logical	aramete	ers			
Carbon, Total Organic	mg/L as C	3.40	4	2.90	4.30		4.10	16	2.80 - 5.67
Chlorophyll	ug/L	6.8	1	6.77	6.77		8.51	34	0.85 - 22.2
Colour, True	TCU	8.0	14	3.0	25		6.80	64	3.7 - 10.3
Hardness as CaCO <sub>3</sub>	mg/L	38.9	4	36.0	39.2	No Guideline Required	39.2	20	28.1 - 46.1
pН	pH units	8.6	1	8.6	8.6	7.0 - 10.5 AO	7.70	21	7.18 - 8.90
Turbidity	NTU	1.10	17	0.60	2.30		1.26	186	0.10 - 27.1
Water Temperature	°C	18.0	20	5.0	23.0	15°C AO	14.0	54	5.0 - 24.6
			Microbi	ial Paran	neters				
Indicator Bacter	ia								
Coliform, Total	CFU/100 mL	300	17	70	1400		63	137	0 - 6000
E. coli	CFU/100 mL	ND	17	ND	4		1	138	ND - 12
Hetero. Plate Count, 7 day	CFU/1 mL		Last analyz	zed in 2013	•				
Algal Toxins									
Microcystin (Abraxis)	ug/L	ND	1	ND	0	1.5	ND	90	ND - 1.00
O	. (100.1	4		0.40	4.00	7 1	ND		ND 0
Cryptosporidium, Total oocysts	oocysts/100 L	1 ND	2	0.49	1.92	Zero detection desirable	ND 0	14	ND - 0 ND - 1.20
Giardia, Total cysts	cysts/100 L	ND		ND	0.98	Zero detection desirable	0	14	ND - 1.20
				Matala					-
			_	Metals					
					_				
Aluminum	ug/L as Al	10.25	4	ND	22.0	2900 MAC / 100 OG	8	21	ND - 41.8
Antimony	ug/L as Sb	ND	4	ND	0.0	6 MAC	ND	21	ND - 0.54
Arsenic	ug/L as As	0.41	4	0.40	0.67	10 MAC	0.50	21	ND - 0.85
Barium	ug/L as Ba	11.6	4	10.2	13.3	100 MAC	12.10	21	ND - 15.1
Beryllium	ug/L as Be	ND	4	ND	0.0		ND	34	ND - 0.0
Bismuth	ug/L as Bi	ND ND	4	ND	0.0	5000 MA C	ND	17	ND - 0.0
Boron Cadmium	ug/L as B	ND ND	4	ND ND	54.0 0.0	5000 MAC 5 MAC	ND ND	21 21	ND - 56.0 ND - 0.10
Calcium	ug/L as Cd mg/L as Ca	9.98	4	9.25	10.1	No Guideline Required	10.3	21	7.85 - 12.3
Chromium	ug/L as Cr	ND	4	ND	0.0	50 MAC	ND	21	ND - 0.0
Cobalt	ug/L as Co	ND	4	ND	0.0	30 WAO	ND	21	ND - 0.03
Copper	ug/L as Cu	1.37	4	1.11	1.83	2000 MAC / ≤ 1000 AO	1.30	21	ND - 4.55
Iron	ug/L as Fe	19.8	4	6.0	73.7	≤ 300 AO	27.0	21	ND - 176
Lead	ug/L as Pb	ND	4	ND	0.0	5 MAC	ND	21	ND - 0.50
Lithium	ug/L as Li	8.40	1	8.40	8.40		8.35	8	7.50 - 11.5
Magnesium	mg/L as Mg	3.35	4	3.14	3.47	No Guideline Required	3.33	21	1.09 - 4.47
Manganese	ug/L as Mn	16.75	4	7.40	48.4	120 MAC / ≤ 20 AO	23.4	21	ND - 85.8
Molybdenum	ug/L as Mo	ND	4	ND	0.0		ND	21	ND - 4.40
Nickel	ug/L as Ni	ND	4	ND	0.0		ND	21	ND - 0.30
Potassium	mg/L as K	0.79	4	0.68	0.84		0.82	21	0.31 - 1.62
Selenium	ug/L as Se	ND	4	ND 700	0.0	50 MAC	ND 4000	21	ND - 0.50
Silicon	ug/L as Si	1062	4	736	2171	No Cuidoline Deguire d	1630	21	345 - 9530
Silver Sodium	ug/L as Ag mg/L as Na	ND 19.7	4	ND 18.1	0.0 20.5	No Guideline Required ≤ 200 AO	ND 20.0	34 21	ND - 0.06 ND - 87.3
Strontium	ng/L as Na ug/L as Sr	96.4	4	87.7	99.9	≤ 200 AO 7000 MAC	94.0	21	36.0 - 116.0
Sulphur	mg/L as S	4.80	4	4.30	5.60	7000 IVIAC	4.7	17	ND - 8.70
Tin	ug/L as Sn	ND	4	4.30 ND	0.0		ND	21	ND - 0.0
Titanium	ug/L as Ti	ND	4	ND	0.0		ND	21	ND - 0.82
Thallium	ug/L as TI	ND	4	ND	0.0		ND	17	ND - 0.02
Uranium	ug/L as U	ND	4	ND	0.0	20 MAC	ND	17	ND - 0.0
Vanadium	ug/L as V	ND	4	ND	0.0	20.0010	ND	21	ND - 0.0
Zinc	ug/L as Zn	ND	4	ND	0.0	≤ 5000 AO	ND	20	ND - 136
Zirconium	ug/L as Zr	ND	4	ND	0.0		ND	17	ND - 0.0

PARAMETER				od Distribu		CANADIAN GUIDELINES		2010 - 2019	RESULTS
Parameter	Units of	Annual	Samples	Ran				Samples	Range
Name	Measure	Median	Analyzed	Min.	Max.	≤ = Less than or equal to	Median	Analyzed	MinMax.
eans Not Detected by analytic									
			Phys	ical Para	meters				_
Hardness as CaCO <sub>3</sub>	mg/L	40.5	9	36.6	43.3		41.0	181	35.1 - 49.1
Carbon, Total Organic	mg/L as C	1.85	4	1.40	2.00		2.20	29	ND - 9.28
Colour, True	TCU		Not teste	d in 2020			1.51	1	1.51 - 1.51
pН	pH units	8.1	1	8.1	8.1		7.50	1	7.50 - 7.50
Turbidity	NTU	0.25	20	ND	8.60	1 MAC and ≤ 5 AO	0.59	196	ND - 10.5
Water Temperature	°C	13.0	47	7.0	19.0	15°C AO	14	157	0.0 - 20.5
·	•					•			
			Micro	bial Para	ameters	i .			
Indicator Bact	eria		1						
Coliform, Total	CFU/100 mL	ND	57	ND	0	0 MAC	ND	218	ND - 5
E. coli	CFU/100 mL	ND	57	ND	0	0 MAC	ND	218	ND - 0
Hetero. Plate Count, 7 day	CFU/1 mL	ND	16	ND	60	No Guideline Required	10	73	ND - 800
ictero. Hate Count, 7 day	OI O/ I IIIL	IND	Not teste		00	No Galdeline Required	10	73	ND - 000
Algal Toxin	s								
Microcystin (Abraxis)	ug/L	ND	1	ND	0	1.5	ND	41	ND - 0.0
Anatoxin A	ug/L		Last analyz				ND	90	ND - 0.16
Cylindrospermopsin	ug/L			zed in 2013			ND	90	
Microcystin-RR	ug/L		Last analyz				ND	93	
Microcystin-YR	ug/L		Last analyz				ND	90	ND - 0.56
Microcystin-LR	ug/L		Last analyz			1.5 MAC	ND	90	ND - 0.16
Microcystin-LA	ug/L		Last analyz	zed in 2013			ND	26	
Nodularin	ug/L			zed in 2013			ND	90	
			D	isinfecta	nts				
Disinfectant	s								
Chlorine, Free Residual	mg/L as Cl2	1.14	63	0.21	2.2	No Guideline Required	1.06	1071	0.20 - 3.30
Chlorine, Total Residual	mg/L as Cl <sub>2</sub>	1.38	54	0.21	2.17	No Guideline Required	1.27	1067	0.20 - 3.30
	32	<del>-</del>					-		
			Disinfe	ction By-	Produc	ets			
Trihalomethanes	(THMs)								
Bromodichloromethane	ug/L	13	4	13.0	15		13.2	31	6.94 - 28.4
Bromoform	ug/L	ND	4	ND	0		ND	31	ND - 0.0
Chloroform	ug/L	24.0	4	20.0	27.0		23	31	12.7 - 115.
			-						
Chlorodibromomethane	ug/L	4.95	4	4.7	5.4	400 144 0	4.9	31	2.19 - 32.1
Total Trihalomethanes	ug/L	45	4	37.0	47	100 MAC	42	30	23.0 - 145.
Haloacetic Acids HAA5			Not analyz	. 11. 0000		80 MAC	10.75		
							10.75		
TIAAS	ug/L		INOL allaly 2	eu III 2020		80 IVAC	10.10	6	ND - 22.2
IIAO	ug/L		Not arrany 2			SO IVIAC	10.70	6	ND - 22.2
IIIAU	ugrL		Not allaly2	Metals		OU WAC		6	ND - 22.2
		77	·	Metals					
Aluminum	ug/L as Al	7.7	9	Metals	389.0	2900 MAC / 100 OG	13.2	18	5.70 - 219.
Aluminum Antimony	ug/L as AI ug/L as Sb	ND	9 9	Metals  4.1  ND	389.0 0.0	2900 MAC / 100 OG 6 MAC	13.2 ND	18 18	5.70 - 219. ND - 0.0
Aluminum Antimony Arsenic	ug/L as AI ug/L as Sb ug/L as As	ND 0.28	9 9 9	Metals  4.1  ND  0.2	389.0 0.0 0.8	2900 MAC / 100 OG 6 MAC 10 MAC	13.2 ND 0.32	18 18 18	5.70 - 219. ND - 0.0 0.20 - 0.55
Aluminum Antimony Arsenic Barium	ug/L as AI ug/L as Sb ug/L as As ug/L as Ba	ND 0.28 11.5	9 9 9	4.1 ND 0.2 9.9	389.0 0.0 0.8 13.1	2900 MAC / 100 OG 6 MAC	13.2 ND 0.32 12.3	18 18 18 18	5.70 - 219. ND - 0.0 0.20 - 0.55 10.7 - 16.4
Aluminum Antimony Arsenic Barium Beryllium	ug/L as AI ug/L as Sb ug/L as As ug/L as Ba ug/L as Be	ND 0.28 11.5 ND	9 9 9 9 9	Metals  4.1  ND  0.2  9.9  ND	389.0 0.0 0.8 13.1 0.0	2900 MAC / 100 OG 6 MAC 10 MAC	13.2 ND 0.32 12.3 ND	18 18 18 18 18	5.70 - 219. ND - 0.0 0.20 - 0.55 10.7 - 16.4 ND - 0.0
Aluminum Antimony Arsenic Barium Beryllium Bismuth	ug/L as AI ug/L as Sb ug/L as As ug/L as Ba ug/L as Be ug/L as Bi	ND 0.28 11.5 ND	9 9 9 9 9	### Metals  4.1  ND  0.2  9.9  ND  ND	389.0 0.0 0.8 13.1 0.0	2900 MAC / 100 OG 6 MAC 10 MAC 100 MAC	13.2 ND 0.32 12.3 ND	18 18 18 18 18	5.70 - 219. ND - 0.0 0.20 - 0.55 10.7 - 16.4 ND - 0.0 ND - 0.0
Aluminum Antimony Arsenic Barium Beryllium Bismuth Boron	ug/L as AI ug/L as Sb ug/L as As ug/L as Ba ug/L as Be ug/L as Bi ug/L as Bi	ND 0.28 11.5 ND ND	9 9 9 9 9 9	### Metals  4.1  ND  0.2  9.9  ND  ND  ND	389.0 0.0 0.8 13.1 0.0 0.0 51.0	2900 MAC / 100 OG 6 MAC 10 MAC 100 MAC	13.2 ND 0.32 12.3 ND ND	18 18 18 18 18 18	5.70 - 219. ND - 0.0 0.20 - 0.55 10.7 - 16.4 ND - 0.0 ND - 0.0 ND - 53.0
Aluminum Antimony Arsenic Barium Beryllium Bismuth Boron Cadmium	ug/L as AI ug/L as Sb ug/L as As ug/L as Ba ug/L as Be ug/L as Bi ug/L as B	ND 0.28 11.5 ND ND ND	9 9 9 9 9 9 9	4.1 ND 0.2 9.9 ND ND ND	389.0 0.0 0.8 13.1 0.0 0.0 51.0	2900 MAC / 100 OG 6 MAC 10 MAC 100 MAC 5000 MAC 5 MAC	13.2 ND 0.32 12.3 ND ND ND	18 18 18 18 18 18 18	5.70 - 219. ND - 0.0 0.20 - 0.55 10.7 - 16.4 ND - 0.0 ND - 53.0 ND - 0.02
Aluminum Antimony Arsenic Barium Beryllium Bismuth Boron	ug/L as AI ug/L as Sb ug/L as As ug/L as Ba ug/L as Be ug/L as Bi ug/L as Cd mg/L as Cd	ND 0.28 11.5 ND ND	9 9 9 9 9 9	### Metals  4.1  ND  0.2  9.9  ND  ND  ND	389.0 0.0 0.8 13.1 0.0 0.0 51.0	2900 MAC / 100 OG 6 MAC 10 MAC 100 MAC	13.2 ND 0.32 12.3 ND ND	18 18 18 18 18 18	5.70 - 219. ND - 0.0 0.20 - 0.5 10.7 - 16.4 ND - 0.0 ND - 53.0 ND - 0.02
Aluminum Antimony Arsenic Barium Beryllium Bismuth Boron Cadmium	ug/L as AI ug/L as Sb ug/L as As ug/L as Ba ug/L as Be ug/L as Bi ug/L as B	ND 0.28 11.5 ND ND ND	9 9 9 9 9 9 9	4.1 ND 0.2 9.9 ND ND ND	389.0 0.0 0.8 13.1 0.0 0.0 51.0	2900 MAC / 100 OG 6 MAC 10 MAC 100 MAC 5000 MAC 5 MAC	13.2 ND 0.32 12.3 ND ND ND	18 18 18 18 18 18 18	5.70 - 219. ND - 0.0 0.20 - 0.5 10.7 - 16.4 ND - 0.0 ND - 53.0 ND - 0.02
Aluminum Antimony Arsenic Barium Beryllium Bismuth Boron Cadmium Calcium	ug/L as AI ug/L as Sb ug/L as As ug/L as Ba ug/L as Be ug/L as Bi ug/L as Cd mg/L as Cd	ND 0.28 11.5 ND ND ND ND ND	9 9 9 9 9 9 9	4.1 ND 0.2 9.9 ND ND ND ND ND	389.0 0.0 0.8 13.1 0.0 0.0 51.0 0.0	2900 MAC / 100 OG 6 MAC 10 MAC 100 MAC 5000 MAC 5 MAC No Guideline Required	13.2 ND 0.32 12.3 ND ND ND ND	18 18 18 18 18 18 18 18	5.70 - 219. ND - 0.0 0.20 - 0.55 10.7 - 16.4 ND - 0.0 ND - 53.0 ND - 0.0 8.90 - 15.3 ND - 0.0
Aluminum Antimony Arsenic Barium Beryllium Bismuth Boron Cadmium Calcium Chromium Cobalt	ug/L as AI ug/L as Sb ug/L as As ug/L as Ba ug/L as Be ug/L as Bi ug/L as B ug/L as Cd mg/L as Cd ug/L as Co	ND 0.28 11.5 ND	9 9 9 9 9 9 9 9	### Metals  4.1  ND  0.2  9.9  ND  ND  ND  ND  ND  ND  ND  ND  ND  N	389.0 0.0 0.8 13.1 0.0 0.0 51.0 0.0 12.1 0.0	2900 MAC / 100 OG 6 MAC 10 MAC 100 MAC 5000 MAC 5 MAC No Guideline Required 50 MAC	13.2 ND 0.32 12.3 ND ND ND ND 11.05 ND	18 18 18 18 18 18 18 18 18 18	5.70 - 219. ND - 0.0 0.20 - 0.55 10.7 - 16.4 ND - 0.0 ND - 53.0 ND - 0.02 8.90 - 15.5 ND - 0.02
Aluminum Antimony Arsenic Barium Beryllium Bismuth Boron Cadmium Calcium Chromium Cobalt Copper	ug/L as AI ug/L as Sb ug/L as As ug/L as Ba ug/L as Be ug/L as Bi ug/L as Cd mg/L as Ca ug/L as Co ug/L as Co	ND 0.28 11.5 ND ND ND ND ND ND ND ND ND 10.6 ND ND	9 9 9 9 9 9 9 9	### Metals  4.1  ND  0.2  9.9  ND  ND  ND  ND  ND  9.5  ND  ND  ND  ND  3.0	389.0 0.0 0.8 13.1 0.0 0.0 51.0 0.0 12.1 0.0 0.0 75.9	2900 MAC / 100 OG 6 MAC 10 MAC 100 MAC 5000 MAC 5 MAC No Guideline Required 50 MAC	13.2 ND 0.32 12.3 ND ND ND ND ND 11.05 ND	18 18 18 18 18 18 18 18 18 18 18	5.70 - 219. ND - 0.0 0.20 - 0.55 10.7 - 16.4 ND - 0.0 ND - 53.0 ND - 0.02 8.90 - 15.3 ND - 0.02 1.50 - 0.23 1.50 - 25.2
Aluminum Antimony Arsenic Barium Beryllium Bismuth Boron Cadmium Calcium Chromium Cobalt Copper	ug/L as AI ug/L as Sb ug/L as Ba ug/L as Ba ug/L as Be ug/L as Bi ug/L as Cd mg/L as Ca ug/L as Co ug/L as Co ug/L as Co ug/L as Co	ND 0.28 11.5 ND ND ND ND 10.6 ND ND ND 34.2	9 9 9 9 9 9 9 9 9	## Metals  4.1  ND  0.2  9.9  ND  ND  ND  ND  ND  19.5  ND  ND  19.6	389.0 0.0 0.8 13.1 0.0 0.0 51.0 0.0 12.1 0.0 0.0 75.9 224.0	2900 MAC / 100 OG 6 MAC 10 MAC 100 MAC 5000 MAC 5 MAC No Guideline Required 50 MAC 2000 MAC / ≤ 1000 AO ≤ 300 AO	13.2 ND 0.32 12.3 ND ND ND ND 11.05 ND ND ND ND	18 18 18 18 18 18 18 18 18 18 18 18	5.70 - 219. ND - 0.0 0.20 - 0.55 10.7 - 16.4 ND - 0.0 ND - 53.0 ND - 0.02 8.90 - 15.5 ND - 0.02 1.50 - 25.2 23.7 - 770.
Aluminum Antimony Arsenic Barium Beryllium Bismuth Boron Cadmium Calcium Chromium Cobalt Copper Iron Lead	ug/L as AI ug/L as Sb ug/L as As ug/L as Ba ug/L as Be ug/L as Bi ug/L as Cd mg/L as Cd ug/L as Cr ug/L as Co ug/L as Co ug/L as Co ug/L as Co	ND 0.28 11.5 ND ND ND ND 10.6 ND ND ND ND ND ND ND	9 9 9 9 9 9 9 9 9	Metals  4.1  ND  0.2  9.9  ND  ND  ND  ND  ND  ND  19.5  ND  19.6  0.3	389.0 0.0 0.8 13.1 0.0 0.0 51.0 0.0 12.1 0.0 0.0 75.9 224.0 6.71	2900 MAC / 100 OG 6 MAC 10 MAC 100 MAC 5000 MAC 5 MAC No Guideline Required 50 MAC	13.2 ND 0.32 12.3 ND ND ND ND ND 11.05 ND	18 18 18 18 18 18 18 18 18 18 18	5.70 - 219. ND - 0.0 0.20 - 0.55 10.7 - 16.4 ND - 0.0 ND - 53.0 ND - 0.02 8.90 - 15.3 ND - 0.02 1.50 - 0.23 1.50 - 25.2
Aluminum Antimony Arsenic Barium Beryllium Bismuth Boron Cadmium Calcium Chromium Cobalt Copper Iron Lead Lithium	ug/L as AI ug/L as Sb ug/L as As ug/L as Ba ug/L as Be ug/L as Bi ug/L as Ca ug/L as Ca ug/L as Co ug/L as Co ug/L as Cu ug/L as Cu ug/L as Pb ug/L as Li	ND 0.28 11.5 ND ND ND ND ND 10.6 ND ND 34.2 0.57 8.1	9 9 9 9 9 9 9 9 9 9	Metals  4.1  ND  0.2  9.9  ND  ND  ND  ND  ND  ND  19.6  0.3  7.7	389.0 0.0 0.8 13.1 0.0 0.0 51.0 0.0 12.1 0.0 0.0 75.9 224.0 6.71 11.7	2900 MAC / 100 OG 6 MAC 10 MAC 100 MAC 5000 MAC 5 MAC No Guideline Required 50 MAC 2000 MAC / ≤ 1000 AO ≤ 300 AO 5 MAC	13.2 ND 0.32 12.3 ND ND ND ND ND ND ND ND 0.32 11.05 ND 0.41 0.57.85 0.49	18 18 18 18 18 18 18 18 18 18 18 18 18 1	5.70 - 219. ND - 0.0 0.20 - 0.55 10.7 - 16.4 ND - 0.0 ND - 53.0 ND - 53.0 ND - 0.02 8.90 - 15.3 ND - 0.02 3.1.50 - 25.2 23.7 - 770. ND - 78.1
Aluminum Antimony Arsenic Barium Beryllium Bismuth Boron Cadmium Calcium Chromium Cobalt Copper Iron Lead Lithium Magnesium	ug/L as AI ug/L as Sb ug/L as Ba ug/L as Ba ug/L as Be ug/L as B ug/L as Cd mg/L as Cd mg/L as Ca ug/L as Co ug/L as Co ug/L as Co ug/L as Cu ug/L as Pb ug/L as Li mg/L as Mg	ND 0.28 11.5 ND ND ND ND 10.6 ND ND SH ND ND 10.7 ND ND ND ND 10.6 ND	9 9 9 9 9 9 9 9 9 9	Metals  4.1  ND  0.2  9.9  ND  ND  ND  ND  9.5  ND  ND  3.0  19.6  0.3  7.7  2.9	389.0 0.0 0.8 13.1 0.0 0.0 51.0 0.0 12.1 0.0 0.0 75.9 224.0 6.71 11.7	2900 MAC / 100 OG 6 MAC 10 MAC 100 MAC 5000 MAC 5 MAC No Guideline Required 50 MAC 2000 MAC / ≤ 1000 AO ≤ 300 AO 5 MAC	13.2 ND 0.32 12.3 ND ND ND 11.05 ND ND 4.10 57.85 0.49	18 18 18 18 18 18 18 18 18 18 18 18 18 1	5.70 - 219. ND - 0.0 0.20 - 0.55 10.7 - 16.4 ND - 0.0 ND - 53.0 ND - 0.02 8.90 - 15.3 ND - 0.02 1.50 - 25.2 23.7 - 770. ND - 78.1
Aluminum Antimony Arsenic Barium Beryllium Bismuth Boron Cadmium Calcium Chromium Cobalt Copper Iron Lead Lithium Magnesium Manganese	ug/L as AI ug/L as Sb ug/L as Ba ug/L as Ba ug/L as Bi ug/L as Bi ug/L as Cd mg/L as Ca ug/L as Co ug/L as Mg ug/L as Mg	ND 0.28 11.5 ND ND ND ND 10.6 ND ND S 10.6 ND 8.49 34.2 0.57 8.1 3.16	9 9 9 9 9 9 9 9 9 9 9	Metals  4.1  ND  0.2  9.9  ND  ND  ND  ND  9.5  ND  ND  0.3  19.6  0.3  7.7  2.9  ND	389.0 0.0 0.8 13.1 0.0 51.0 0.0 12.1 0.0 75.9 224.0 6.71 11.7 3.4 150.0	2900 MAC / 100 OG 6 MAC 10 MAC 100 MAC 5000 MAC 5 MAC No Guideline Required 50 MAC 2000 MAC / ≤ 1000 AO ≤ 300 AO 5 MAC	13.2 ND 0.32 12.3 ND ND ND ND 11.05 ND ND ND 4.10 57.85 0.49	18 18 18 18 18 18 18 18 18 18 18 18 18 1	5.70 - 219. ND - 0.0 0.20 - 0.55 10.7 - 16.4 ND - 0.0 ND - 53.0 ND - 0.02 8.90 - 15.3 ND - 0.23 1.50 - 25.2 23.7 - 770. ND - 78.1 2.52 - 3.57 ND - 145.0
Aluminum Antimony Arsenic Barium Beryllium Bismuth Boron Cadmium Calcium Chromium Cobalt Copper Iron Lead Lithium Magnesium Manganese Molybdenum	ug/L as AI ug/L as Sb ug/L as Sb ug/L as Ba ug/L as Be ug/L as Bi ug/L as Cd mg/L as Cd mg/L as Cc ug/L as Co ug/L as Co ug/L as Fe ug/L as Fe ug/L as Mg ug/L as Mg	ND 0.28 11.5 ND ND ND ND 10.6 ND ND 34.2 0.57 8.1 3.16 ND ND	9 9 9 9 9 9 9 9 9 9 9 9	Metals  4.1  ND  0.2  9.9  ND  ND  ND  ND  ND  19.6  0.3  7.7  2.9  ND  ND  ND	389.0 0.0 0.8 13.1 0.0 0.0 51.0 0.0 12.1 0.0 0.0 75.9 224.0 6.71 11.7 3.4 150.0 0.0	2900 MAC / 100 OG 6 MAC 10 MAC 100 MAC 5000 MAC 5 MAC No Guideline Required 50 MAC 2000 MAC / ≤ 1000 AO ≤ 300 AO 5 MAC	13.2 ND 0.32 12.3 ND ND ND 11.05 ND ND 4.10 57.85 0.49	18 18 18 18 18 18 18 18 18 18 18 18 18 1	5.70 - 219. ND - 0.0 0.20 - 0.55 10.7 - 16.4 ND - 0.0 ND - 50.0 ND - 0.02 8.90 - 15.3 ND - 0.0 ND - 0.23 1.50 - 25.2 2.3.7 - 770. ND - 78.1
Aluminum Antimony Arsenic Barium Beryllium Bismuth Boron Cadmium Calcium Chromium Cobalt Copper Iron Lead Lithium Magnesium Manganese Molybdenum Nickel	ug/L as AI ug/L as Sb ug/L as As ug/L as Ba ug/L as Be ug/L as Bi ug/L as Cd ug/L as Ca ug/L as Co ug/L as Co ug/L as Co ug/L as Fe ug/L as Pb ug/L as Mg ug/L as Mn ug/L as Mo	ND 0.28 11.5 ND ND ND ND 10.6 ND ND 8.49 34.2 0.57 8.1 3.16 1.6 ND ND	9 9 9 9 9 9 9 9 9 9 9 9 9	Metals  4.1  ND  0.2  9.9  ND  ND  ND  ND  ND  19.6  0.3  7.7  2.9  ND  ND  ND  ND  ND  ND  ND  ND  ND  N	389.0 0.0 0.8 13.1 0.0 0.0 51.0 0.0 12.1 0.0 0.0 75.9 224.0 6.71 11.7 3.4 150.0 0.0	2900 MAC / 100 OG 6 MAC 10 MAC 100 MAC 5000 MAC 5 MAC No Guideline Required 50 MAC 2000 MAC / ≤ 1000 AO ≤ 300 AO 5 MAC	13.2 ND 0.32 12.3 ND ND ND 11.05 ND 4.10 57.85 0.49 2.95 7.05 ND	18 18 18 18 18 18 18 18 18 18 18 18 18 1	5.70 - 219. ND - 0.0 0.20 - 0.55 10.7 - 16.4 ND - 0.0 ND - 5.30 ND - 0.02 8.90 - 15.3 ND - 0.2 1.50 - 25.2 23.7 - 770. ND - 78.1 2.52 - 3.57 ND - 145.0 ND - 0.0 ND - 0.0
Aluminum Antimony Arsenic Barium Beryllium Bismuth Boron Cadmium Calcium Chromium Cobalt Copper Iron Lead Lithium Magnesium Manganese Molybdenum Nickel Potassium	ug/L as AI ug/L as Sb ug/L as Ba ug/L as Ba ug/L as Be ug/L as B ug/L as Cd mg/L as Cd mg/L as Cca ug/L as Co ug/L as Co ug/L as Co ug/L as Cu ug/L as Fe ug/L as Pb ug/L as Mg ug/L as Mh ug/L as Mo ug/L as Mo	ND 0.28 11.5 ND ND ND ND 10.6 ND ND 34.2 0.57 8.1 3.16 1.6 ND ND ND ND 0.77	9 9 9 9 9 9 9 9 9 9 9 9	Metals  4.1  ND  0.2  9.9  ND  ND  ND  ND  19.6  0.3  7.7  2.9  ND  ND  ND  ND  ND  ND  19.6  0.7	389.0 0.0 0.8 13.1 0.0 0.0 51.0 0.0 12.1 0.0 0.0 75.9 224.0 6.71 11.7 3.4 150.0 0.0 0.0	2900 MAC / 100 OG 6 MAC 10 MAC 100 MAC 5000 MAC 5 MAC No Guideline Required 50 MAC 2000 MAC / ≤ 1000 AO ≤ 300 AO 5 MAC No Guideline Required 120 MAC / ≤ 20 AO	13.2 ND 0.32 12.3 ND ND ND 11.05 ND ND 4.10 57.85 0.49 2.95 7.05 ND ND 0.78	18 18 18 18 18 18 18 18 18 18 18 18 18 1	5.70 - 219. ND - 0.0 0.20 - 0.55 10.7 - 16.4 ND - 0.0 ND - 53.0 ND - 0.02 8.90 - 15.3 ND - 0.02 1.50 - 25.2 23.7 - 770. ND - 78.1 2.52 - 3.57 ND - 145.0 ND - 0.0 0.76 - 0.87
Aluminum Antimony Arsenic Barium Beryllium Bismuth Boron Cadmium Calcium Chromium Cobalt Copper Iron Lead Lithium Magnesium Manganese Molybdenum Nickel Potassium Selenium	ug/L as AI ug/L as Sb ug/L as Ba ug/L as Ba ug/L as Be ug/L as Bi ug/L as Cd mg/L as Cd mg/L as Ca ug/L as Co ug/L as Mo ug/L as Mo ug/L as Mo ug/L as K ug/L as Ke	ND 0.28 11.5 ND ND ND 10.6 ND ND 34.2 0.57 8.1 3.16 1.6 ND	9 9 9 9 9 9 9 9 9 9 9 9 9 9	Metals  4.1  ND  0.2  9.9  ND  ND  ND  ND  19.6  0.3  7.7  2.9  ND  ND  ND  ND  ND  ND  ND  ND  ND  N	389.0 0.0 0.8 13.1 0.0 0.0 51.0 0.0 12.1 0.0 0.0 75.9 224.0 6.71 11.7 3.4 150.0 0.0 0.0 0.0 0.0 0.0 0.0 0.0	2900 MAC / 100 OG 6 MAC 10 MAC 100 MAC 5000 MAC 5 MAC No Guideline Required 50 MAC 2000 MAC / ≤ 1000 AO ≤ 300 AO 5 MAC	13.2 ND 0.32 12.3 ND ND ND 11.05 ND ND 4.10 57.85 0.49 2.95 7.05 ND ND N	18 18 18 18 18 18 18 18 18 18	5.70 - 219.  ND - 0.0 0.20 - 0.55 10.7 - 16.4 ND - 0.0 ND - 0.0 ND - 53.0 ND - 0.02 8.90 - 15.3 ND - 0.23 1.50 - 25.2 23.7 - 770. ND - 78.1 2.52 - 3.57 ND - 145.0 ND - 0.0 ND - 0.0
Aluminum Antimony Arsenic Barium Beryllium Bismuth Boron Cadmium Calcium Chromium Cobalt Copper Iron Lead Lithium Magnesium Manganese Molybdenum Nickel Potassium Selenium	ug/L as AI ug/L as Sb ug/L as Ba ug/L as Ba ug/L as Ba ug/L as Bi ug/L as Cd mg/L as Cd mg/L as Co ug/L as Co ug/L as Co ug/L as Co ug/L as Fe ug/L as Fe ug/L as Mo ug/L as Mo ug/L as Mo ug/L as K ug/L as K ug/L as K	ND 0.28 11.5 ND ND ND ND 10.6 ND ND ND 10.6 ND ND ND ND ND 10.77 ND	9 9 9 9 9 9 9 9 9 9 9 9 9 9	Metals  4.1  ND  0.2  9.9  ND  ND  ND  9.5  ND  ND  3.0  19.6  0.3  7.7  2.9  ND  ND  ND  ND  ND  ND  ND  ND  ND  N	389.0 0.0 0.8 13.1 0.0 0.0 51.0 0.0 12.1 0.0 0.0 75.9 224.0 6.71 11.7 3.4 150.0 0.0 0.0 0.0 0.0 0.0 0.0 0.0	2900 MAC / 100 OG 6 MAC 10 MAC 100 MAC 5000 MAC 5 MAC No Guideline Required 50 MAC 2000 MAC / ≤ 1000 AO ≤ 300 AO 5 MAC No Guideline Required 120 MAC / ≤ 20 AO	13.2 ND 0.32 12.3 ND ND ND 11.05 ND 12.05 ND ND ND 12.05 ND ND N	18 18 18 18 18 18 18 18 18 18	5.70 - 219. ND - 0.0 0.20 - 0.55 10.7 - 16.4 ND - 0.0 ND - 53.0 ND - 0.02 8.90 - 15.5 ND - 0.0 ND - 0.25 23.7 - 770. ND - 78.1 2.52 - 3.57 ND - 145.0 ND - 0.0 0.76 - 0.87 ND - 0.0
Aluminum Antimony Arsenic Barium Beryllium Bismuth Boron Cadmium Calcium Chromium Cobalt Copper Iron Lead Lithium Magnesium Manganese Molybdenum Nickel Potassium Selenium	ug/L as AI ug/L as Sb ug/L as Ba ug/L as Ba ug/L as Be ug/L as Bi ug/L as Cd mg/L as Cd mg/L as Ca ug/L as Co ug/L as Mo ug/L as Mo ug/L as Mo ug/L as K ug/L as Ke	ND 0.28 11.5 ND ND ND 10.6 ND ND 34.2 0.57 8.1 3.16 1.6 ND	9 9 9 9 9 9 9 9 9 9 9 9 9 9 9	Metals  4.1  ND  0.2  9.9  ND  ND  ND  ND  19.6  0.3  7.7  2.9  ND  ND  ND  ND  ND  ND  ND  ND  ND  N	389.0 0.0 0.8 13.1 0.0 0.0 51.0 0.0 12.1 0.0 0.0 75.9 224.0 6.71 11.7 3.4 150.0 0.0 0.0 0.0 0.0 0.0 0.0 0.0	2900 MAC / 100 OG 6 MAC 10 MAC 100 MAC 5000 MAC 5 MAC No Guideline Required 50 MAC 2000 MAC / ≤ 1000 AO ≤ 300 AO 5 MAC No Guideline Required 120 MAC / ≤ 20 AO	13.2 ND 0.32 12.3 ND ND ND 11.05 ND ND 4.10 57.85 0.49 2.95 7.05 ND ND N	18 18 18 18 18 18 18 18 18 18	5.70 - 219.  ND - 0.0 0.20 - 0.55 10.7 - 16.4 ND - 0.0 ND - 0.0 ND - 53.0 ND - 0.02 8.90 - 15.3 ND - 0.23 1.50 - 25.2 23.7 - 770. ND - 78.1 2.52 - 3.57 ND - 145.0 ND - 0.0 ND - 0.0
Aluminum Antimony Arsenic Barium Beryllium Bismuth Boron Cadmium Calcium Chromium Cobalt Copper Iron Lead Lithium Magnesium Manganese Molybdenum Nickel Potassium Selenium	ug/L as AI ug/L as Sb ug/L as Ba ug/L as Ba ug/L as Ba ug/L as Bi ug/L as Cd mg/L as Cd mg/L as Co ug/L as Co ug/L as Co ug/L as Co ug/L as Fe ug/L as Fe ug/L as Mo ug/L as Mo ug/L as Mo ug/L as K ug/L as K ug/L as K	ND 0.28 11.5 ND ND ND ND 10.6 ND ND ND 10.6 ND ND ND ND ND 10.77 ND	9 9 9 9 9 9 9 9 9 9 9 9 9 9	Metals  4.1  ND  0.2  9.9  ND  ND  ND  9.5  ND  ND  3.0  19.6  0.3  7.7  2.9  ND  ND  ND  ND  ND  ND  ND  ND  ND  N	389.0 0.0 0.8 13.1 0.0 0.0 51.0 0.0 12.1 0.0 0.0 75.9 224.0 6.71 11.7 3.4 150.0 0.0 0.0 0.0 0.0 0.0 0.0 0.0	2900 MAC / 100 OG 6 MAC 10 MAC 100 MAC 5000 MAC 5 MAC No Guideline Required 50 MAC 2000 MAC / ≤ 1000 AO ≤ 300 AO 5 MAC No Guideline Required 120 MAC / ≤ 20 AO	13.2 ND 0.32 12.3 ND ND ND 11.05 ND 12.05 ND ND ND 12.05 ND ND N	18 18 18 18 18 18 18 18 18 18	5.70 - 219. ND - 0.0 0.20 - 0.55 10.7 - 16.4 ND - 0.0 ND - 53.0 ND - 0.02 8.90 - 15.5 ND - 0.0 ND - 0.25 23.7 - 770. ND - 78.1 2.52 - 3.57 ND - 145.0 ND - 0.0 0.76 - 0.87 ND - 0.0
Aluminum Antimony Arsenic Barium Beryllium Bismuth Boron Cadmium Calcium Chromium Cobalt Copper Iron Lead Lithium Magnesium Manganese Molybdenum Nickel Potassium Selenium Silicon Silver	ug/L as AI ug/L as Sb ug/L as Ba ug/L as Ba ug/L as Be ug/L as Bi ug/L as Cd mg/L as Cd mg/L as Cc ug/L as Co ug/L as Fe ug/L as Pb ug/L as Mp ug/L as Mo ug/L as Mo ug/L as Ni mg/L as K ug/L as Se ug/L as Se ug/L as Si ug/L as Si	ND 0.28 11.5 ND ND ND ND 10.6 ND ND 8.49 34.2 0.57 8.1 3.16 1.6 ND	9 9 9 9 9 9 9 9 9 9 9 9 9 9 9	Metals  4.1  ND  0.2  9.9  ND  ND  ND  ND  9.5  ND  ND  3.0  19.6  0.3  7.7  2.9  ND  ND  ND  ND  ND  ND  ND  ND  ND  N	389.0 0.0 0.8 13.1 0.0 0.0 51.0 0.0 12.1 0.0 0.0 75.9 224.0 6.71 11.7 3.4 150.0 0.0 0.0 0.0 19.0 19.0 10.0 11	2900 MAC / 100 OG 6 MAC 10 MAC 100 MAC 100 MAC 5000 MAC 5 MAC No Guideline Required 50 MAC 2000 MAC / ≤ 1000 AO ≤ 300 AO 5 MAC No Guideline Required 120 MAC / ≤ 20 AO	13.2 ND 0.32 12.3 ND ND ND 11.05 ND ND 4.10 57.85 0.49 2.95 7.05 ND ND N	18 18 18 18 18 18 18 18 18 18	5.70 - 219. ND - 0.0 0.20 - 0.55 10.7 - 16.4 ND - 0.0 ND - 53.0 ND - 0.23 1.50 - 25.2 2.37 - 770. ND - 78.1 2.52 - 3.57 ND - 0.0 ND - 0.0 0.76 - 0.87 ND - 0.0 0.76 - 0.87 ND - 0.0
Aluminum Antimony Arsenic Barium Beryllium Bismuth Boron Cadmium Calcium Chromium Cobalt Copper Iron Lead Lithium Magnesium Manganese Molybdenum Nickel Potassium Selenium Silicon Silver Sodium	ug/L as AI ug/L as Sb ug/L as Ba ug/L as Ba ug/L as Bi ug/L as Bi ug/L as Cd mg/L as Cd mg/L as Co ug/L as Ko ug/L as Mo ug/L as Mo ug/L as Ki ug/L as Se ug/L as Si ug/L as Si ug/L as Si ug/L as Ag mg/L as Ag	ND 0.28 11.5 ND ND ND ND 10.6 ND ND 8.49 34.2 0.57 8.1 3.16 1.6 ND ND 0.77 ND 1310 ND 22.4	9 9 9 9 9 9 9 9 9 9 9 9 9 9 9 9	Metals  4.1  ND  0.2  9.9  ND  ND  ND  ND  3.0  19.6  0.3  7.7  2.9  ND  ND  ND  ND  ND  ND  ND  ND  ND  N	389.0 0.0 0.8 13.1 0.0 0.0 51.0 0.0 12.1 0.0 0.0 75.9 224.0 6.71 11.7 3.4 150.0 0.0 0.0 0.0 0.0 23.3 10.0 10.	2900 MAC / 100 OG 6 MAC 10 MAC 100 MAC 5000 MAC 5 MAC No Guideline Required 50 MAC 2000 MAC / ≤ 1000 AO ≤ 300 AO 5 MAC No Guideline Required 120 MAC / ≤ 20 AO	13.2 ND 0.32 12.3 ND ND 11.05 ND ND 4.10 57.85 0.49 2.95 7.05 ND ND N	18 18 18 18 18 18 18 18 18 18	5.70 - 219.  ND - 0.0 0.20 - 0.55 10.7 - 16.4 ND - 0.0 ND - 0.0 ND - 0.0 S.90 - 15.3 ND - 0.0 S.90 - 15.3 ND - 0.23 1.50 - 25.2 23.7 - 770. ND - 78.1 2.52 - 3.57 ND - 145.0 ND - 0.0 0.76 - 0.87 ND - 0.0 405 - 3700 ND - 0.0 19.8 - 25.2 88.2 - 106.
Aluminum Antimony Arsenic Barium Beryllium Bismuth Boron Cadmium Calcium Chromium Cobalt Copper Iron Lead Lithium Magnesium Manganese Molybdenum Nickel Potassium Selenium Silicon Silver Sodium Strontium	ug/L as AI ug/L as Sb ug/L as Ba ug/L as Ba ug/L as Be ug/L as Bi ug/L as Cd mg/L as Cd mg/L as Ca ug/L as Co ug/L as No ug/L as Mo ug/L as Mo ug/L as Mo ug/L as Ni mg/L as Ni mg/L as Se ug/L as Se ug/L as Se ug/L as Si ug/L as Na ug/L as Na	ND 0.28 11.5 ND ND ND ND 10.6 ND ND 8.49 34.2 0.57 8.1 3.16 1.6 ND ND ND ND ND ND ND ND 4.2 0.57 8.1 4.2 0.77 ND 1310 ND 1320 ND 134.2	9 9 9 9 9 9 9 9 9 9 9 9 9 9 9 9	Metals  4.1  ND  0.2  9.9  ND  ND  ND  ND  19.6  0.3  7.7  2.9  ND  ND  ND  ND  ND  ND  ND  ND  19.6  0.3  7.7  2.9  ND  ND  ND  ND  ND  ND  ND  ND  ND  N	389.0 0.0 0.8 13.1 0.0 0.0 51.0 0.0 12.1 0.0 0.0 75.9 224.0 6.71 11.7 3.4 150.0 0.0 0.0 0.0 0.0 19.0 11.7 11.	2900 MAC / 100 OG 6 MAC 10 MAC 100 MAC 5000 MAC 5 MAC No Guideline Required 50 MAC 2000 MAC / ≤ 1000 AO ≤ 300 AO 5 MAC No Guideline Required 120 MAC / ≤ 20 AO	13.2 ND 0.32 12.3 ND ND ND ND 11.05 ND ND 4.10 57.85 0.49 2.95 7.05 ND ND ND ND ND 0.78 ND ND 0.78 ND ND 0.78	18 18 18 18 18 18 18 18 18 18	5.70 - 219.  ND - 0.0 0.20 - 0.55 10.7 - 16.4 ND - 0.0 ND - 53.0 ND - 53.0 ND - 0.02 8.90 - 15.5 ND - 0.23 1.50 - 25.2 23.7 - 770. ND - 78.1 2.52 - 3.57 ND - 145.0 ND - 0.0 0.76 - 0.87 ND - 0.0 405 - 3700 ND - 0.0 19.8 - 25.2 88.2 - 106.
Aluminum Antimony Arsenic Barium Beryllium Bismuth Boron Cadmium Calcium Chromium Cobalt Copper Iron Lead Lithium Magnesium Manganese Molybdenum Nickel Potassium Selenium Silicon Silver Sodium Strontium Sulphur Tin	ug/L as AI ug/L as Sb ug/L as Ba ug/L as Ba ug/L as Be ug/L as Bi ug/L as Cd mg/L as Cd mg/L as Co ug/L as Ko ug/L as Mo ug/L as Mo ug/L as Mo ug/L as Si	ND 0.28 11.5 ND ND ND ND 10.6 ND ND 8.49 34.2 0.57 8.1 3.16 1.6 ND	9 9 9 9 9 9 9 9 9 9 9 9 9 9 9 9 9	Metals  4.1  ND  0.2  9.9  ND  ND  ND  ND  9.5  ND  ND  3.0  19.6  0.3  7.7  2.9  ND  ND  ND  ND  ND  ND  ND  ND  ND  N	389.0 0.0 0.8 13.1 0.0 0.0 51.0 0.0 12.1 0.0 0.0 75.9 224.0 6.71 11.7 3.4 150.0 0.0 0.0 0.0 0.0 19.0 10.	2900 MAC / 100 OG 6 MAC 10 MAC 100 MAC 5000 MAC 5 MAC No Guideline Required 50 MAC 2000 MAC / ≤ 1000 AO ≤ 300 AO 5 MAC No Guideline Required 120 MAC / ≤ 20 AO	13.2 ND 0.32 12.3 ND ND ND 11.05 ND ND 157.85 0.49 2.95 ND ND N	18 18 18 18 18 18 18 18 18 18 18 18 18 1	5.70 - 219.  ND - 0.0 0.20 - 0.55 10.7 - 16.4 ND - 0.0 ND - 50.0 ND - 50.0 ND - 0.0 ND - 0.2 8.90 - 15.3 ND - 0.0 ND - 0.2 2.37 - 770 ND - 78.1  2.52 - 3.57 ND - 145.0 ND - 0.0 0.76 - 0.87 ND - 0.0 405 - 3700 ND - 0.0 19.8 - 25.2 88.2 - 106. 3.80 - 5.44 ND - 0.0
Aluminum Antimony Arsenic Barium Beryllium Bismuth Boron Cadmium Calcium Chromium Cobalt Copper Iron Lead Lithium Magnesium Manganese Molybdenum Nickel Potassium Selenium Silicon Silver Sodium Strontium Sulphur Tin	ug/L as AI ug/L as Sb ug/L as Ba ug/L as Ba ug/L as Be ug/L as Be ug/L as BB ug/L as Cd mg/L as Cd mg/L as Co ug/L as Fe ug/L as Pb ug/L as Mg ug/L as Mi mg/L as Mi mg/L as Ni mg/L as Se ug/L as Se ug/L as Sc ug/L as Sc ug/L as Sr mg/L as Na	ND 0.28 11.5 ND ND ND ND ND 10.6 ND ND 8.49 34.2 0.57 8.1 3.16 1.6 ND ND ND 1310 ND 1310 ND 1310 ND 22.4 99.4 4.2 ND ND	9 9 9 9 9 9 9 9 9 9 9 9 9 9 9 9	Metals  4.1  ND  0.2  9.9  ND  ND  ND  ND  3.0  19.6  0.3  7.7  2.9  ND  ND  ND  ND  ND  ND  ND  ND  ND  N	389.0 0.0 0.8 13.1 0.0 0.0 51.0 0.0 12.1 0.0 0.0 75.9 224.0 6.71 11.7 3.4 150.0 0.0 0.0 0.0 19.0 0.0 10.0 11.7 11.	2900 MAC / 100 OG 6 MAC 10 MAC 100 MAC 5000 MAC 5 MAC No Guideline Required 50 MAC 2000 MAC / ≤ 1000 AO ≤ 300 AO 5 MAC No Guideline Required 120 MAC / ≤ 20 AO	13.2 ND 0.32 12.3 ND ND ND 11.05 ND ND 4.10 57.85 0.49 2.95 7.05 ND ND 0.78 ND 0.78 ND 0.78 ND ND 0.78 ND ND 0.78	18 18 18 18 18 18 18 18 18 18	5.70 - 219.  ND - 0.0 0.20 - 0.55 10.7 - 16.4 ND - 0.0 ND - 53.0 ND - 0.02 8.90 - 15.3 ND - 0.02 3.1.50 - 25.2 23.7 - 770. ND - 78.1 2.52 - 3.57 ND - 145.0 ND - 0.0 0.76 - 0.87 ND - 0.0 19.8 - 25.2 88.2 - 106. 3.80 - 5.46 ND - 0.0
Aluminum Antimony Arsenic Barium Beryllium Bismuth Boron Cadmium Chromium Cobalt Copper Iron Lead Lithium Magnesium Manganese Molybdenum Nickel Potassium Selenium Silicon Silver Sodium Strontium Sulphur Tin Titanium	ug/L as AI ug/L as Sb ug/L as Ba ug/L as Ba ug/L as Ba ug/L as Bi ug/L as Cd mg/L as Cd mg/L as Co ug/L as Ko ug/L as Mo ug/L as Mo ug/L as Ni mg/L as Ni mg/L as Si ug/L as Si	ND 0.28 11.5 ND ND ND ND 10.6 ND ND 8.49 34.2 0.57 8.1 3.16 1.6 ND ND ND 1310 1310 ND 22.4 99.4 4.2 ND ND ND	9 9 9 9 9 9 9 9 9 9 9 9 9 9 9 9 9 9	Metals  4.1  ND  0.2  9.9  ND  ND  ND  9.5  ND  3.0  19.6  0.3  7.7  2.9  ND  ND  ND  ND  ND  ND  ND  ND  ND  N	389.0 0.0 0.8 13.1 0.0 0.0 51.0 0.0 12.1 0.0 0.0 75.9 224.0 6.71 11.7 3.4 150.0 0.0 0.0 0.0 23.3 104.0 5.4 0.0 0.0 0.0 0.0 0.0 0.0 0.0 0	2900 MAC / 100 OG 6 MAC 10 MAC 100 MAC 5000 MAC 5 MAC No Guideline Required 50 MAC 2000 MAC / ≤ 1000 AO ≤ 300 AO 5 MAC No Guideline Required 120 MAC / ≤ 20 AO  50 MAC	13.2 ND 0.32 12.3 ND ND 11.05 ND ND 4.10 57.85 0.49 2.95 7.05 ND ND N	18 18 18 18 18 18 18 18 18 18	5.70 - 219.  ND - 0.0 0.20 - 0.55 10.7 - 16.4 ND - 0.0 ND - 0.0 ND - 53.0 ND - 0.02 8.90 - 15.3 ND - 0.23 1.50 - 25.2 23.7 - 770. ND - 78.1 2.52 - 3.57 ND - 145.0 ND - 0.0 0.76 - 0.87 ND - 0.0 405 - 3700 ND - 0.0 19.8 - 25.2 88.2 - 106. 3.80 - 5.44 ND - 0.0 ND - 0.0 ND - 0.0
Aluminum Antimony Arsenic Barium Beryllium Bismuth Boron Cadmium Calcium Chromium Cobalt Copper Iron Lead Lithium Magnesium Manganese Molybdenum Nickel Potassium Selenium Silicon Silver Sodium Strontium Sulphur Tin Titanium Thallium Uranium	ug/L as AI ug/L as Sb ug/L as Ba ug/L as Ba ug/L as Ba ug/L as Bi ug/L as Cd mg/L as Cd mg/L as Cd ug/L as Co ug/L as Na ug/L as Mo ug/L as Mo ug/L as Ni mg/L as Ni mg/L as Si ug/L as Sa	ND 0.28 11.5 ND ND ND ND 10.6 ND ND 8.49 34.2 0.57 8.1 3.16 1.6 ND ND ND 1310 ND 1310 ND 1322.4 99.4 4.2 ND ND ND ND	9 9 9 9 9 9 9 9 9 9 9 9 9 9 9 9 9	Metals  4.1  ND  0.2  9.9  ND  ND  ND  ND  19.6  0.3  7.7  2.9  ND  ND  ND  ND  ND  ND  ND  ND  ND  N	389.0 0.0 0.8 13.1 0.0 0.0 5.1 0.0 0.0 12.1 0.0 0.0 75.9 224.0 6.71 11.7 3.4 150.0 0.0 0.0 1940.0 0.0 1940.0 0.0 1940.	2900 MAC / 100 OG 6 MAC 10 MAC 100 MAC 5000 MAC 5 MAC No Guideline Required 50 MAC 2000 MAC / ≤ 1000 AO ≤ 300 AO 5 MAC No Guideline Required 120 MAC / ≤ 20 AO	13.2 ND 0.32 12.3 ND ND ND 11.05 ND ND 4.10 57.85 0.49 2.95 7.05 ND ND ND 1550 ND ND 1550 ND ND 4.85 ND ND ND 1550 ND ND 1550 ND ND 1550 ND ND 1550 ND ND 1550 ND ND ND 1550 ND 1550	18 18 18 18 18 18 18 18 18 18	5.70 - 219.  ND - 0.0 0.20 - 0.55 10.7 - 16.4 ND - 0.0 ND - 0.0 ND - 0.0 ND - 0.3 ND - 0.23 1.50 - 25.2 23.7 - 770. ND - 78.1 2.52 - 3.57 ND - 0.0 405 - 3700 ND - 0.0 19.8 - 25.2 88.2 - 106. 3.80 - 5.40 ND - 0.0 ND - 0.0
Aluminum Antimony Arsenic Barium Beryllium Bismuth Boron Cadmium Chromium Cobalt Copper Iron Lead Lithium Magnesium Manganese Molybdenum Nickel Potassium Selenium Silicon Silver Sodium Strontium Sulphur Tin Titanium	ug/L as AI ug/L as Sb ug/L as Ba ug/L as Ba ug/L as Ba ug/L as Bi ug/L as Cd mg/L as Cd mg/L as Co ug/L as Ko ug/L as Mo ug/L as Mo ug/L as Ni mg/L as Ni mg/L as Si ug/L as Si	ND 0.28 11.5 ND ND ND ND 10.6 ND ND 8.49 34.2 0.57 8.1 3.16 1.6 ND ND ND 1310 1310 ND 22.4 99.4 4.2 ND ND ND	9 9 9 9 9 9 9 9 9 9 9 9 9 9 9 9 9 9	Metals  4.1  ND  0.2  9.9  ND  ND  ND  9.5  ND  3.0  19.6  0.3  7.7  2.9  ND  ND  ND  ND  ND  ND  ND  ND  ND  N	389.0 0.0 0.8 13.1 0.0 0.0 51.0 0.0 12.1 0.0 0.0 75.9 224.0 6.71 11.7 3.4 150.0 0.0 0.0 0.0 23.3 104.0 5.4 0.0 0.0 0.0 0.0 0.0 0.0 0.0 0	2900 MAC / 100 OG 6 MAC 10 MAC 100 MAC 5000 MAC 5 MAC No Guideline Required 50 MAC 2000 MAC / ≤ 1000 AO ≤ 300 AO 5 MAC No Guideline Required 120 MAC / ≤ 20 AO  50 MAC	13.2 ND 0.32 12.3 ND ND 11.05 ND ND 4.10 57.85 0.49 2.95 7.05 ND ND N	18 18 18 18 18 18 18 18 18 18	5.70 - 219.  ND - 0.0 0.20 - 0.55 10.7 - 16.4 ND - 0.0 ND - 0.0 ND - 53.0 ND - 0.02 8.90 - 15.3 ND - 0.23 1.50 - 25.2 23.7 - 770. ND - 78.1 2.52 - 3.57 ND - 145.0 ND - 0.0 0.76 - 0.87 ND - 0.0 405 - 3700 ND - 0.0 19.8 - 25.2 88.2 - 106. 3.80 - 5.44 ND - 0.0 ND - 0.0 ND - 0.0

PARAMETER				nd Distribut		CANADIAN GUIDELINES		2010 - 2019	9 RESULTS
Parameter	Units of	Annual	Samples	Rar				Samples	Range
Name	Measure	Median	Analyzed	Min.	Max.	≤ = Less than or equal to	Median	Analyzed	MinMax.
eans Not Detected by analytic	al method used							,	
,		•	Phys	sical Para	meters				
Hardness as CaCO <sub>3</sub>	mg/L	42.5	8	36.9	48.6		43	26	34.1 - 54.9
Carbon, Total Organic	mg/L as C	1.80	12	1.30	2.00		1.95	64	ND - 19.7
Colour, True	TCU		Not teste	ed in 2020			1.95	2	1.80 - 2.10
рН	pH units	7.40	4	7.30	8.10		6.96	15	6.55 - 7.57
Turbidity	NTU	0.18	52	ND	2.10	1 MAC and ≤ 5 AO	0.40	476	ND - 37.8
Water Temperature	°C	13.0	144	5.0	22.6	15°C AO	12.7	411	0.0 - 24.5
Indicator Bact	eria		Micro	obial Para	ameters	<b>i</b>			
					_				
Coliform, Total	CFU/100 mL	ND	179	ND	209	0 MAC	ND	1065	ND - 106
E. coli	CFU/100 mL	ND	179	ND	0	0 MAC	ND	1065	ND - 1
Hetero. Plate Count 7 day	CFU/1 mL		Not teste	ed in 2020		No Guideline Required	30	58	ND - 310
Algal Toxin	S								
, ugai 10XIII	=								
Microcystin (Abraxis)	ug/L	ND	1	ND	0	1.5	ND	41	ND - 0.0
Anatoxin A	ug/L			zed in 2013			ND	85	ND - 0.0
Cylindrospermopsin	ug/L			zed in 2013			ND	85	ND - 0.0
Microcystin-RR	ug/L			zed in 2013			ND	84	ND - 0.0
Microcystin-YR	ug/L			zed in 2013		1	ND	85	ND - 0.58
Microcystin-LR	ug/L			zed in 2013		1.5 MAC	ND	85	ND - 0.51
Microcystin-LA	ug/L			zed in 2013			ND	28	ND - 0.0
Nodularin	ug/L			zed in 2013			ND	85	ND - 0.0
raddiann	l agr		Lust dilaly.	_ JG #1 ZU IJ			שויי		14D - 0.0
				Disinfecta	nts				
Disinfectant	S								
Chlorine, Free Residual	mg/L as Cl2	1.29	194	0.20	2.20	No Guideline Required	0.85	3928	ND - 5.30
Chlorine, Total Residual	mg/L as Cl <sub>2</sub>	1.43	174	0.34	2.20	No Guideline Required	1.08	3930	0.02 - 9.10
						•			
			Disinfe	ction By-	-Produc	ets			
Trihalomethanes	(THMs)								
Bromodichloromethane	/!	15.5		14.0	25.0		17.0	60	ND - 31.9
	ug/L		8		_			62	
Bromoform	ug/L	ND	8	ND	0.0		ND	62	ND - 4.20
Chloroform	ug/L	27.5	8	24.0	62.0		32.8	63	6.41 - 127.
	ug/L	5.65 51.0	8	4.90 44.0	9.40 92.0	100 MAC	5.99 56.1	63 60	ND - 31.7 14.6 - 161.
Chlorodibromomethane Total Tribalomothanes	ug/l			44.0	92.0	TOO IVIAC	30.1		
Total Trihalomethanes	ug/L	31.0						00	14.6 - 161.
		31.0						00	14.0 - 101.
Total Trihalomethanes		31.0		ed in 2020		80 MAC	18.2	12	
Total Trihalomethanes  Haloacetic Acids	(HAAs)	31.0		ed in 2020 <b>Metals</b>	•	80 MAC	18.2		
Total Trihalomethanes  Haloacetic Acids  HAA5	(HAAs) ug/L		Not teste	Metals				12	9.21 - 37.
Total Trihalomethanes  Haloacetic Acids  HAA5  Aluminum	(HAAs)  ug/L  ug/L as Al	14.85	Not teste	Metals	41.2	2900 MAC / 100 OG	15.75	12	9.21 - 37.7 4.50 - 58.8
Total Trihalomethanes  Haloacetic Acids HAA5  Aluminum Antimony	ug/L as Al ug/L as Sb	14.85 ND	Not teste	Metals 6.2 ND	41.2 0.0	2900 MAC / 100 OG 6 MAC	15.75 ND	12 26 26	9.21 - 37.1 4.50 - 58.8 ND - 0.0
Total Trihalomethanes  Haloacetic Acids  HAA5  Aluminum  Antimony  Arsenic	ug/L ug/L as AI ug/L as Sb ug/L as As	14.85 ND 0.28	Not teste	6.2 ND 0.2	41.2 0.0 0.5	2900 MAC / 100 OG 6 MAC 10 MAC	15.75 ND 0.29	26 26 26 26	9.21 - 37.7 4.50 - 58.8 ND - 0.0 0.20 - 0.5
Total Trihalomethanes  Haloacetic Acids  HAA5  Aluminum  Antimony  Arsenic  Barium	ug/L as AI ug/L as Sb ug/L as As ug/L as Ba	14.85 ND 0.28 11.1	Not teste	6.2 ND 0.2 6.7	41.2 0.0 0.5 12.1	2900 MAC / 100 OG 6 MAC	15.75 ND 0.29 11.8	26 26 26 26 26 26	9.21 - 37. 4.50 - 58. ND - 0.0 0.20 - 0.5 7.50 - 14.
Total Trihalomethanes  Haloacetic Acids  HAA5  Aluminum  Antimony  Arsenic  Barium  Beryllium	ug/L as AI ug/L as Sb ug/L as As ug/L as Ba ug/L as Ba	14.85 ND 0.28 11.1	Not teste      8     8     8     8	6.2 ND 0.2 6.7 ND	41.2 0.0 0.5 12.1 0.0	2900 MAC / 100 OG 6 MAC 10 MAC	15.75 ND 0.29 11.8 ND	26 26 26 26 26 26 26	9.21 - 37. 4.50 - 58. ND - 0.0 0.20 - 0.5 7.50 - 14. ND - 0.0
Total Trihalomethanes  Haloacetic Acids HAA5  Aluminum Antimony Arsenic Barium Beryllium Bismuth	ug/L as AI ug/L as Sb ug/L as As ug/L as Ba ug/L as Be ug/L as Bi	14.85 ND 0.28 11.1 ND	Not teste      8     8     8     8     8	6.2 ND 0.2 6.7 ND ND	41.2 0.0 0.5 12.1 0.0 0.0	2900 MAC / 100 OG 6 MAC 10 MAC 100 MAC	15.75 ND 0.29 11.8 ND	26 26 26 26 26 26 26 26 26	9.21 - 37. 4.50 - 58. ND - 0.0 0.20 - 0.5 7.50 - 14. ND - 0.0 ND - 0.0
Total Trihalomethanes  Haloacetic Acids HAA5  Aluminum Antimony Arsenic Barium Beryllium Bismuth Boron	ug/L as AI ug/L as Sb ug/L as Sb ug/L as As ug/L as Ba ug/L as Be ug/L as Bi ug/L as Bi	14.85 ND 0.28 11.1 ND ND	Not teste  8 8 8 8 8 8 8	6.2 ND 0.2 6.7 ND ND	41.2 0.0 0.5 12.1 0.0 0.0 53.0	2900 MAC / 100 OG 6 MAC 10 MAC 100 MAC	15.75 ND 0.29 11.8 ND ND	26 26 26 26 26 26 26 26 26 26	9.21 - 37.  4.50 - 58.  ND - 0.0  0.20 - 0.5  7.50 - 14.  ND - 0.0  ND - 51.0
Total Trihalomethanes  Haloacetic Acids  HAA5  Aluminum  Antimony  Arsenic  Barium  Beryllium  Bismuth  Boron  Cadmium	ug/L as AI ug/L as Sb ug/L as As ug/L as Ba ug/L as Ba ug/L as Bi ug/L as B ug/L as B	14.85 ND 0.28 11.1 ND ND	Not teste      8	6.2 ND 0.2 6.7 ND ND ND	41.2 0.0 0.5 12.1 0.0 0.0 53.0	2900 MAC / 100 OG 6 MAC 10 MAC 100 MAC 5000 MAC 5 MAC	15.75 ND 0.29 11.8 ND ND ND	26 26 26 26 26 26 26 26 26 26 26	9.21 - 37. 4.50 - 58.1 ND - 0.0 0.20 - 0.5 7.50 - 14.1 ND - 0.0 ND - 51.0 ND - 51.0
Total Trihalomethanes  Haloacetic Acids  HAA5  Aluminum  Antimony  Arsenic  Barium  Beryllium  Bismuth  Boron  Cadmium  Calcium	ug/L as AI ug/L as Sb ug/L as Ba ug/L as Ba ug/L as Be ug/L as Bi ug/L as B ug/L as Cd mg/L as Cd	14.85 ND 0.28 11.1 ND ND ND ND	Not teste      8	6.2 ND 0.2 6.7 ND ND ND ND ND ND	41.2 0.0 0.5 12.1 0.0 0.0 53.0 0.0 16.8	2900 MAC / 100 OG 6 MAC 10 MAC 100 MAC 5000 MAC 5 MAC No Guideline Required	15.75 ND 0.29 11.8 ND ND ND ND	26 26 26 26 26 26 26 26 26 26 26	9.21 - 37.  4.50 - 58.1  ND - 0.0  0.20 - 0.5  7.50 - 14.1  ND - 0.0  ND - 51.0  ND - 51.0  8.57 - 19.
Total Trihalomethanes  Haloacetic Acids HAA5  Aluminum Antimony Arsenic Barium Beryllium Bismuth Boron Cadmium Calcium Chromium	ug/L as AI ug/L as Sb ug/L as As ug/L as Ba ug/L as Be ug/L as Bi ug/L as Bi ug/L as Cd mg/L as Ca ug/L as Cr	14.85 ND 0.28 11.1 ND ND ND ND ND	Not teste      8	6.2 ND 0.2 6.7 ND	41.2 0.0 0.5 12.1 0.0 0.0 53.0 0.0 16.8	2900 MAC / 100 OG 6 MAC 10 MAC 100 MAC 5000 MAC 5 MAC	15.75 ND 0.29 11.8 ND ND ND ND ND	26 26 26 26 26 26 26 26 26 26 26 26 26	9.21 - 37. 4.50 - 58.1 ND - 0.0 0.20 - 0.5 7.50 - 14.1 ND - 0.0 ND - 0.0 ND - 51.0 ND - 0.0 8.57 - 19.
Total Trihalomethanes  Haloacetic Acids HAA5  Aluminum Antimony Arsenic Barium Beryllium Bismuth Boron Cadmium Calcium Chromium Cobalt	ug/L as AI ug/L as Sb ug/L as Sb ug/L as Ba ug/L as Be ug/L as Bi ug/L as B ug/L as Cd mg/L as Ca ug/L as Co	14.85 ND 0.28 11.1 ND ND ND ND ND ND ND	Not teste  8 8 8 8 8 8 8 8 8 8	Metals  6.2  ND  0.2  6.7  ND  ND  ND  ND  ND  ND  ND  ND  ND  N	41.2 0.0 0.5 12.1 0.0 0.0 53.0 0.0 16.8 0.0	2900 MAC / 100 OG 6 MAC 10 MAC 100 MAC 5000 MAC 5 MAC No Guideline Required 50 MAC	15.75 ND 0.29 11.8 ND ND ND ND ND ND ND ND	26 26 26 26 26 26 26 26 26 26 26 26 26 2	9.21 - 37.  4.50 - 58.  ND - 0.0  0.20 - 0.5  7.50 - 14.  ND - 0.0  ND - 51.0  ND - 51.0  ND - 0.0  8.57 - 19.  ND - 0.0  ND - 0.0
Total Trihalomethanes  Haloacetic Acids  HAA5  Aluminum  Antimony  Arsenic  Barium  Beryllium  Bismuth  Boron  Cadmium  Calcium  Chromium  Cobalt  Copper	ug/L as AI ug/L as Sb ug/L as Sb ug/L as Ba ug/L as Ba ug/L as Be ug/L as B ug/L as Cd mg/L as Cd ug/L as Co ug/L as Co ug/L as Co	14.85 ND 0.28 11.1 ND ND ND ND 12.4 ND ND	Not teste  8 8 8 8 8 8 8 8 8 8 8	Metals  6.2  ND  0.2  6.7  ND  ND  ND  ND  ND  ND  ND  9.5  ND  ND  ND  ND  ND  ND  ND  ND  ND  N	41.2 0.0 0.5 12.1 0.0 0.0 53.0 0.0 16.8 0.0 0.0 5.7	2900 MAC / 100 OG 6 MAC 10 MAC 100 MAC 5000 MAC 5 MAC No Guideline Required 50 MAC 2000 MAC / ≤ 1000 AO	15.75 ND 0.29 11.8 ND ND ND ND ND 13.1 ND ND ND	26 26 26 26 26 26 26 26 26 26 26 26 26 2	9.21 - 37. 4.50 - 58.1 ND - 0.0 0.20 - 0.5 7.50 - 14.1 ND - 0.0 ND - 51.0 ND - 51.0 ND - 0.0 8.57 - 19. ND - 0.0 2.49 - 19.5
Total Trihalomethanes  Haloacetic Acids  HAA5  Aluminum  Antimony  Arsenic  Barium  Beryllium  Bismuth  Boron  Cadmium  Calcium  Chromium  Cobalt  Copper  Iron	ug/L as AI ug/L as Sb ug/L as As ug/L as Ba ug/L as Be ug/L as Bi ug/L as Cd mg/L as Cd ug/L as Co	14.85 ND 0.28 11.1 ND ND ND ND 12.4 ND 3.89	Not teste  8 8 8 8 8 8 8 8 8 8 8 8 8	Metals  6.2  ND  0.2  6.7  ND  ND  ND  ND  ND  ND  ND  ND  ND  N	41.2 0.0 0.5 12.1 0.0 0.0 53.0 0.0 16.8 0.0 0.0 5.7 237.0	2900 MAC / 100 OG 6 MAC 10 MAC 100 MAC 5000 MAC 5 MAC No Guideline Required 50 MAC 2000 MAC / ≤ 1000 AO ≤ 300 AO	15.75 ND 0.29 11.8 ND ND ND ND 13.1 ND ND 5.69 58.85	26 26 26 26 26 26 26 26 26 26 26 26 26 2	9.21 - 37.  4.50 - 58.1  ND - 0.0  0.20 - 0.5  7.50 - 14.1  ND - 0.0  ND - 51.0  ND - 51.0  ND - 0.0  A.57 - 19.  ND - 0.0  2.49 - 19.1
Total Trihalomethanes  Haloacetic Acids  HAA5  Aluminum  Antimony  Arsenic  Barium  Beryllium  Bismuth  Boron  Cadmium  Calcium  Chromium  Cobalt  Copper  Iron  Lead	ug/L as AI ug/L as Sb ug/L as Ba ug/L as Ba ug/L as Be ug/L as Bi ug/L as Cd mg/L as Cd mg/L as Cr ug/L as Co ug/L as Co ug/L as Co	14.85 ND 0.28 11.1 ND ND ND ND 12.4 ND ND ND ND ND	Not teste      8	Metals  6.2  ND  0.2  6.7  ND  ND  ND  ND  ND  ND  ND  ND  ND  N	41.2 0.0 0.5 12.1 0.0 0.0 53.0 0.0 16.8 0.0 0.0 5.7 237.0	2900 MAC / 100 OG 6 MAC 10 MAC 100 MAC 5000 MAC 5 MAC No Guideline Required 50 MAC 2000 MAC / ≤ 1000 AO	15.75 ND 0.29 11.8 ND ND ND ND 13.1 ND ND 5.69 58.85 0.35	26 26 26 26 26 26 26 26 26 26 26 26 26 2	9.21 - 37.  4.50 - 58.1  ND - 0.0  0.20 - 0.5  7.50 - 14.1  ND - 0.0  ND - 51.0  ND - 51.0  ND - 0.0  8.57 - 19.  ND - 0.0  2.49 - 19.  ND - 591.0  ND - 591.0
Total Trihalomethanes  Haloacetic Acids HAA5  Aluminum Antimony Arsenic Barium Beryllium Bismuth Boron Cadmium Calcium Chromium Cobalt Copper Iron Lead Lithium	ug/L as AI ug/L as Sb ug/L as Ba ug/L as Ba ug/L as Bi ug/L as Bi ug/L as Ca ug/L as Ca ug/L as Co ug/L as Co ug/L as Cu ug/L as Fe ug/L as Pb ug/L as Li	14.85 ND 0.28 11.1 ND ND ND ND 12.4 ND ND ND ND ND ND ND ND ND ND ND ND ND	Not teste      8	Metals  6.2  ND  0.2  6.7  ND  ND  ND  ND  ND  ND  ND  ND  ND  N	41.2 0.0 0.5 12.1 0.0 0.0 53.0 0.0 16.8 0.0 0.0 5.7 237.0 0.4 8.1	2900 MAC / 100 OG 6 MAC 10 MAC 100 MAC 5000 MAC 5 MAC No Guideline Required 50 MAC 2000 MAC / ≤ 1000 AO ≤ 300 AO 5 MAC	15.75 ND 0.29 11.8 ND ND ND ND ND ND S6.69 58.85 0.35 7.35	26 26 26 26 26 26 26 26 26 26 26 26 26 2	9.21 - 37.  4.50 - 58.1  ND - 0.0  0.20 - 0.5  7.50 - 14.1  ND - 0.0  ND - 51.0  ND - 0.0  8.57 - 19.  ND - 0.0  ND - 0.0  ND - 5.0  ND - 5.0  ND - 5.0  ND - 5.0  7.30 - 7.40
Total Trihalomethanes  Haloacetic Acids  HAA5  Aluminum  Antimony  Arsenic  Barium  Beryllium  Bismuth  Boron  Cadmium  Calcium  Chromium  Cobalt  Copper  Iron  Lead	ug/L as AI ug/L as Sb ug/L as Ba ug/L as Ba ug/L as Be ug/L as Bi ug/L as Cd mg/L as Cd mg/L as Cr ug/L as Co ug/L as Co ug/L as Co	14.85 ND 0.28 11.1 ND ND ND ND 12.4 ND ND ND ND ND	Not teste      8	Metals  6.2  ND  0.2  6.7  ND  ND  ND  ND  ND  ND  ND  ND  ND  N	41.2 0.0 0.5 12.1 0.0 0.0 53.0 0.0 16.8 0.0 0.0 5.7 237.0	2900 MAC / 100 OG 6 MAC 10 MAC 100 MAC 5000 MAC 5 MAC No Guideline Required 50 MAC 2000 MAC / ≤ 1000 AO ≤ 300 AO	15.75 ND 0.29 11.8 ND ND ND ND 13.1 ND ND 5.69 58.85 0.35	26 26 26 26 26 26 26 26 26 26 26 26 26 2	9.21 - 37.  4.50 - 58.1  ND - 0.0  0.20 - 0.5  7.50 - 14.1  ND - 0.0  ND - 51.0  ND - 0.0  8.57 - 19.  ND - 0.0  ND - 0.0  ND - 5.0  ND - 5.0  ND - 5.0  ND - 5.0  7.30 - 7.40
Total Trihalomethanes  Haloacetic Acids HAA5  Aluminum Antimony Arsenic Barium Beryllium Bismuth Boron Cadmium Calcium Chromium Cobalt Copper Iron Lead Lithium	ug/L as AI ug/L as Sb ug/L as Ba ug/L as Ba ug/L as Bi ug/L as Bi ug/L as Ca ug/L as Ca ug/L as Co ug/L as Co ug/L as Cu ug/L as Fe ug/L as Pb ug/L as Li	14.85 ND 0.28 11.1 ND ND ND ND 12.4 ND ND ND ND ND ND ND ND ND ND ND ND ND	Not teste      8	Metals  6.2  ND  0.2  6.7  ND  ND  ND  ND  ND  ND  ND  ND  ND  N	41.2 0.0 0.5 12.1 0.0 0.0 53.0 0.0 16.8 0.0 0.0 5.7 237.0 0.4 8.1	2900 MAC / 100 OG 6 MAC 10 MAC 100 MAC 5000 MAC 5 MAC No Guideline Required 50 MAC 2000 MAC / ≤ 1000 AO ≤ 300 AO 5 MAC	15.75 ND 0.29 11.8 ND ND ND ND ND ND S6.69 58.85 0.35 7.35	26 26 26 26 26 26 26 26 26 26 26 26 26 2	9.21 - 37.  4.50 - 58.  ND - 0.0  0.20 - 0.5  7.50 - 14.  ND - 0.0  ND - 51.0  ND - 0.0  8.57 - 19.  ND - 0.0  2.49 - 19.  ND - 591.  ND - 3.62  7.30 - 7.41  1.12 - 3.70
Total Trihalomethanes  Haloacetic Acids HAA5  Aluminum Antimony Arsenic Barium Beryllium Bismuth Boron Cadmium Calcium Chromium Cobalt Copper Iron Lead Lithium Magnesium	ug/L as AI ug/L as Sb ug/L as Sb ug/L as Ba ug/L as Ba ug/L as Bi ug/L as Bi ug/L as Cd mg/L as Cd ug/L as Co ug/L as Co ug/L as Co ug/L as Co ug/L as Cu ug/L as Cu ug/L as Cu	14.85 ND 0.28 11.1 ND ND ND 12.4 ND ND 3.89 35.1 ND 8.1 2.73	Not teste  8 8 8 8 8 8 8 8 8 8 8 8 8 8 8 8 8 8	Metals  6.2  ND  0.2  6.7  ND  ND  ND  ND  ND  ND  ND  ND  ND  N	41.2 0.0 0.5 12.1 0.0 0.0 53.0 0.0 16.8 0.0 0.0 5.7 237.0 4.8.1 3.5	2900 MAC / 100 OG 6 MAC 10 MAC 100 MAC 5000 MAC 5 MAC No Guideline Required 50 MAC 2000 MAC / ≤ 1000 AO ≤ 300 AO 5 MAC No Guideline Required	15.75 ND 0.29 11.8 ND ND ND ND ND ND ND ND ND 13.1 ND ND S6.9 58.85 0.35	26 26 26 26 26 26 26 26 26 26 26 26 26 2	9.21 - 37.  4.50 - 58.  ND - 0.0  0.20 - 0.5  7.50 - 14.  ND - 0.0  ND - 51.0  ND - 0.0  8.57 - 19.  ND - 0.0  2.49 - 19.  ND - 591.  ND - 3.62  7.30 - 7.41  1.12 - 3.70
Total Trihalomethanes  Haloacetic Acids HAA5  Aluminum Antimony Arsenic Barium Beryllium Bismuth Boron Cadmium Calcium Chromium Cobalt Copper Iron Lead Lithium Magnesium Manganese	ug/L as AI ug/L as Sb ug/L as As ug/L as Ba ug/L as Ba ug/L as Be ug/L as B ug/L as Cd mg/L as Cd mg/L as Co ug/L as Mg ug/L as Mg	14.85 ND 0.28 11.1 ND ND ND 12.4 ND ND 3.89 35.1 ND 8.1 2.73 2.45	Not teste  8 8 8 8 8 8 8 8 8 8 8 8 8 8 8 8 8 8	Metals  6.2  ND  0.2  6.7  ND  ND  ND  ND  ND  ND  ND  ND  ND  N	41.2 0.0 0.5 12.1 0.0 0.0 53.0 0.0 16.8 0.0 0.0 5.7 237.0 0.4 8.1 3.5 14.2	2900 MAC / 100 OG 6 MAC 10 MAC 100 MAC 5000 MAC 5 MAC No Guideline Required 50 MAC 2000 MAC / ≤ 1000 AO ≤ 300 AO 5 MAC No Guideline Required	15.75 ND 0.29 11.8 ND ND ND ND 13.1 ND 5.69 58.85 0.35 7.35 7.270	26 26 26 26 26 26 26 26 26 26 26 26 26 2	9.21 - 37. 4.50 - 58.1 ND - 0.0 0.20 - 0.5 7.50 - 14.1 ND - 0.0 ND - 51.0 ND - 0.0 8.57 - 19. ND - 0.0 2.49 - 19.1 ND - 3.62 7.30 - 7.44 1.12 - 3.71 ND - 57.9
Total Trihalomethanes  Haloacetic Acids HAA5  Aluminum Antimony Arsenic Barium Beryllium Bismuth Boron Cadmium Calcium Chromium Cobalt Copper Iron Lead Lithium Magnesium Manganese Molybdenum	ug/L as AI ug/L as Sb ug/L as As ug/L as Ba ug/L as Ba ug/L as Bi ug/L as Bi ug/L as Cd mg/L as Cd mg/L as Co ug/L as Mo ug/L as Mo	14.85 ND 0.28 11.1 ND ND ND ND 12.4 ND ND 3.89 35.1 ND 8.1 2.73 2.45 ND	Not teste  8 8 8 8 8 8 8 8 8 8 8 8 8 8 8 8 8 8	Metals  6.2  ND  0.2  6.7  ND  ND  ND  ND  ND  ND  ND  ND  ND  N	41.2 0.0 0.5 12.1 0.0 0.0 53.0 0.0 16.8 0.0 0.0 53.0 0.0 16.8 16.8 16.8 17.2 18.8 18	2900 MAC / 100 OG 6 MAC 10 MAC 100 MAC 5000 MAC 5 MAC No Guideline Required 50 MAC 2000 MAC / ≤ 1000 AO ≤ 300 AO 5 MAC No Guideline Required	15.75 ND 0.29 11.8 ND ND ND 13.1 ND ND 56.9 58.85 0.35 7.35 2.70 3.15 ND	26 26 26 26 26 26 26 26 26 26 26 26 26 2	9.21 - 37.  4.50 - 58.1  ND - 0.0  0.20 - 0.5  7.50 - 14.1  ND - 0.0  ND - 51.0  ND - 51.0  ND - 0.0  2.49 - 19.2  ND - 3.62  7.30 - 7.41  1.12 - 3.71  ND - 57.0  ND - 57.0  ND - 57.0  ND - 57.0
Total Trihalomethanes  Haloacetic Acids HAA5  Aluminum Antimony Arsenic Barium Beryllium Bismuth Boron Cadmium Calcium Chromium Cobalt Copper Iron Lead Lithium Magnesium Manganese Molybdenum Nickel	ug/L as AI ug/L as Sb ug/L as Ba ug/L as Ba ug/L as Ba ug/L as Bi ug/L as Bi ug/L as Cd mg/L as Cd mg/L as Co ug/L as Co ug/L as Co ug/L as Fe ug/L as Fe ug/L as Mg ug/L as Mo ug/L as Mo	14.85 ND 0.28 11.1 ND ND ND 12.4 ND ND ND ND 12.4 ND ND ND ND ND ND ND ND ND ND	Not teste  8 8 8 8 8 8 8 8 8 8 8 8 8 8 8 8 8 8	Metals  6.2  ND  0.2  6.7  ND  ND  ND  ND  ND  ND  ND  ND  ND  N	41.2 0.0 0.5 12.1 0.0 0.0 53.0 0.0 16.8 0.0 0.0 5.7 237.0 0.4 8.1 3.5 14.2 0.0 0.0	2900 MAC / 100 OG 6 MAC 10 MAC 100 MAC 5000 MAC 5 MAC No Guideline Required 50 MAC 2000 MAC / ≤ 1000 AO ≤ 300 AO 5 MAC No Guideline Required	15.75 ND 0.29 11.8 ND ND ND ND ND S6.85 58.85 7.35 2.70 3.15 ND ND ND	26 26 26 26 26 26 26 26 26 26 26 26 26 2	9.21 - 37.  4.50 - 58.1  ND - 0.0  0.20 - 0.5  7.50 - 14.1  ND - 0.0  ND - 51.0  ND - 51.0  ND - 0.0  2.49 - 19.2  ND - 3.62  7.30 - 7.41  1.12 - 3.71  ND - 57.0  ND - 57.0  ND - 57.0  ND - 57.0
Total Trihalomethanes  Haloacetic Acids HAA5  Aluminum Antimony Arsenic Barium Beryllium Bismuth Boron Cadmium Calcium Chromium Cobalt Copper Iron Lead Lithium Magnesium Manganese Molybdenum Nickel Potassium	ug/L as AI ug/L as Sb ug/L as Sb ug/L as Ba ug/L as Ba ug/L as Be ug/L as Bb ug/L as Cd mg/L as Cd mg/L as Cc ug/L as Co ug/L as Mo ug/L as Mo ug/L as Mo ug/L as Ni mg/L as Ni mg/L as Ke ug/L as Se	14.85 ND 0.28 11.1 ND ND ND 12.4 ND ND 3.89 35.1 ND 8.1 2.73 2.45 ND ND	Not tested  8 8 8 8 8 8 8 8 8 8 8 8 8 8 8 8 8 8	Metals  6.2  ND  0.2  6.7  ND  ND  ND  ND  ND  ND  ND  ND  ND  N	41.2 0.0 0.5 12.1 0.0 0.0 53.0 0.0 16.8 0.0 0.0 5.7 237.0 0.4 8.1 3.5 14.2 0.0 0.0 0.0	2900 MAC / 100 OG 6 MAC 10 MAC 100 MAC 5000 MAC 5 MAC No Guideline Required 50 MAC 2000 MAC / ≤ 1000 AO ≤ 300 AO 5 MAC No Guideline Required 120 MAC / ≤ 20 AO	15.75 ND 0.29 11.8 ND ND ND ND ND 13.1 ND ND 5.69 58.85 7.35 2.70 3.15 ND ND N	26 26 26 26 26 26 26 26 26 26 26 26 26 2	9.21 - 37.  4.50 - 58.1  ND - 0.0  0.20 - 0.5  7.50 - 14.1  ND - 0.0  ND - 51.0  ND - 0.0  8.57 - 19.  ND - 0.0  2.49 - 19.1  ND - 3.6  2.7.30 - 7.41  1.12 - 3.71  ND - 57.9  ND - 0.0  0.72 - 0.91  ND - 0.0
Total Trihalomethanes  Haloacetic Acids HAA5  Aluminum Antimony Arsenic Barium Beryllium Bismuth Boron Cadmium Calcium Chromium Cobalt Copper Iron Lead Lithium Magnesium Manganese Molybdenum Nickel Potassium Selenium Silicon	ug/L as AI ug/L as Sb ug/L as Sb ug/L as Ba ug/L as Ba ug/L as Ba ug/L as Ba ug/L as Cd mg/L as Cd mg/L as Ca ug/L as Co ug/L as No ug/L as Mo ug/L as Mo ug/L as Ni mg/L as Ni mg/L as Se ug/L as Se	14.85 ND 0.28 11.1 ND ND ND 12.4 ND 3.89 35.1 ND 8.1 2.73 2.45 ND ND ND ND 8.1 12.45 ND ND ND ND ND ND ND ND ND ND	Not teste  8 8 8 8 8 8 8 8 8 8 8 8 8 8 8 8 8 8	Metals  6.2  ND  0.2  6.7  ND  ND  ND  ND  ND  ND  ND  ND  ND  N	41.2 0.0 0.5 12.1 0.0 0.0 53.0 0.0 16.8 0.0 0.0 5.7 237.0 0.4 8.1 3.5 14.2 0.0 0.0 0.0 0.0 0.0 0.0 0.0 0	2900 MAC / 100 OG 6 MAC 10 MAC 100 MAC 100 MAC 5000 MAC 5 MAC No Guideline Required 50 MAC 2000 MAC / ≤ 1000 AO ≤ 300 AO 5 MAC No Guideline Required 120 MAC / ≤ 20 AO	15.75 ND 0.29 11.8 ND ND N	26 26 26 26 26 26 26 26 26 26 26 26 26 2	9.21 - 37.  4.50 - 58.1  ND - 0.0  0.20 - 0.5  7.50 - 14.1  ND - 0.0  ND - 51.0  ND - 51.0  ND - 0.0  2.49 - 19.1  ND - 3.62  7.30 - 7.41  ND - 57.9  ND - 0.0  0.72 - 0.9  ND - 0.0  322 - 3491
Total Trihalomethanes  Haloacetic Acids HAA5  Aluminum Antimony Arsenic Barium Beryllium Bismuth Boron Cadmium Calcium Chromium Cobalt Copper Iron Lead Lithium Magnesium Manganese Molybdenum Nickel Potassium Selenium Silicon Silver	ug/L as AI ug/L as Sb ug/L as As ug/L as Ba ug/L as Ba ug/L as Bi ug/L as Bi ug/L as Cd mg/L as Cd mg/L as Co ug/L as No ug/L as Mo ug/L as Mo ug/L as Mo ug/L as Ki ug/L as Si ug/L as Si ug/L as Si	14.85 ND 0.28 11.1 ND ND ND 12.4 ND ND 3.89 35.1 ND 8.1 2.45 ND ND ND ND ND ND ND ND ND ND	Not teste  8 8 8 8 8 8 8 8 8 8 8 8 8 8 8 8 8 8	Metals  6.2  ND  0.2  6.7  ND  ND  ND  ND  ND  ND  ND  ND  ND  N	41.2 0.0 0.5 12.1 0.0 0.0 53.0 0.0 16.8 0.0 0.0 5.7 237.0 0.4 8.1 3.5 14.2 0.0 0.0 0.0 0.0 0.0 0.0 0.0 0	2900 MAC / 100 OG 6 MAC 10 MAC 100 MAC 100 MAC 5000 MAC 5 MAC No Guideline Required 50 MAC 2000 MAC / ≤ 1000 AO ≤ 300 AO 5 MAC No Guideline Required 120 MAC / ≤ 20 AO 50 MAC	15.75 ND 0.29 11.8 ND ND ND ND ND 13.1 ND ND 56.9 58.85 0.35 7.35 2.70 3.15 ND ND N	26 26 26 26 26 26 26 26 26 26 26 26 26 2	9.21 - 37.  4.50 - 58.1  ND - 0.0  0.20 - 0.5  7.50 - 14.1  ND - 0.0  ND - 51.0  ND - 51.0  ND - 0.0  8.57 - 19.  ND - 0.0  ND - 3.62  7.30 - 7.44  1.12 - 3.74  ND - 57.9  ND - 0.0
Total Trihalomethanes  Haloacetic Acids HAA5  Aluminum Antimony Arsenic Barium Beryllium Bismuth Boron Cadmium Calcium Chromium Cobalt Copper Iron Lead Lithium Magnesium Manganese Molybdenum Nickel Potassium Selenium Silicon Silver Sodium	ug/L as AI ug/L as Sb ug/L as Sb ug/L as Sb ug/L as Ba ug/L as Ba ug/L as Bi ug/L as Bi ug/L as Cd mg/L as Cd mg/L as Co ug/L as No ug/L as Mo ug/L as Mo ug/L as Ko ug/L as Se ug/L as Se ug/L as Se ug/L as Se	14.85 ND 0.28 11.1 ND ND ND 12.4 ND ND 3.89 35.1 ND 8.1 2.73 2.45 ND ND 0.76 ND	Not tested  8 8 8 8 8 8 8 8 8 8 8 8 8 8 8 8 8 8	Metals  6.2  ND  0.2  6.7  ND  ND  ND  ND  ND  ND  ND  ND  ND  N	41.2 0.0 0.5 12.1 0.0 0.0 53.0 0.0 16.8 0.0 0.0 5.7 237.0 0.4 8.1 3.5 14.2 0.0 0.0 0.0 0.0 0.0 0.0 0.0 0	2900 MAC / 100 OG 6 MAC 10 MAC 100 MAC 100 MAC 5000 MAC 5 MAC No Guideline Required 500 MAC 2000 MAC / ≤ 1000 AO ≤ 300 AO 5 MAC No Guideline Required 120 MAC / ≤ 20 AO  50 MAC	15.75 ND 0.29 11.8 ND ND ND ND 13.1 ND ND 5.69 58.85 7.35 2.70 3.15 ND ND 1735	26 26 26 26 26 26 26 26 26 26 26 26 26 2	9.21 - 37.  4.50 - 58.  ND - 0.0  0.20 - 0.5  7.50 - 14.  ND - 0.0  ND - 51.0  ND - 0.0  8.57 - 19.  ND - 0.0  2.49 - 19.  ND - 591.  ND - 591.  ND - 591.  ND - 597.  ND - 0.0  0.72 - 0.90  ND - 0.0  322 - 3490  ND - 0.0
Total Trihalomethanes  Haloacetic Acids  HAA5  Aluminum  Antimony  Arsenic  Barium  Beryllium  Bismuth  Boron  Cadmium  Calcium  Chromium  Cobalt  Copper  Iron  Lead  Lithium  Magnesium  Manganese  Molybdenum  Nickel  Potassium  Selenium  Silicon  Silver  Sodium  Strontium	ug/L as AI ug/L as Sb ug/L as Sb ug/L as Ba ug/L as Ba ug/L as Bi ug/L as Bi ug/L as Bi ug/L as Cd mg/L as Cd mg/L as Co ug/L as Fe ug/L as Pb ug/L as Mo ug/L as Mo ug/L as No ug/L as K ug/L as Se ug/L as Si ug/L as Si ug/L as Si	14.85 ND 0.28 11.1 ND ND ND 12.4 ND ND 3.89 35.1 ND 8.1 2.73 2.45 ND 0.76 ND 0.76 ND 0.75 0.75 ND 0.75 0.75 ND 0.75 0.75 ND 0.75 0.75 ND 0.75 0.75 ND 0.75 0.75 ND 0.75 0.75 ND	Not teste  8 8 8 8 8 8 8 8 8 8 8 8 8 8 8 8 8 8	Metals  6.2  ND  0.2  6.7  ND  ND  ND  ND  ND  ND  ND  ND  ND  N	41.2 0.0 0.5 12.1 0.0 0.0 53.0 0.0 53.0 0.0 5.7 237.0 0.4 8.1 3.5 14.2 0.0 0.0 0.85 0.0 0.0 0.0 0.0 0.0 0.0 0.0 0.	2900 MAC / 100 OG 6 MAC 10 MAC 100 MAC 5000 MAC 5 MAC No Guideline Required 50 MAC 2000 MAC / ≤ 1000 AO ≤ 300 AO 5 MAC No Guideline Required 120 MAC / ≤ 20 AO	15.75 ND 0.29 11.8 ND ND ND ND 13.1 ND ND 5.69 58.85 0.35 2.70 3.15 ND ND ND ND 17.35 ND ND 17.35	26 26 26 26 26 26 26 26 26 26 26 26 26 2	9.21 - 37.  4.50 - 58.  ND - 0.0  0.20 - 0.5  7.50 - 14.  ND - 0.0  ND - 51.0  ND - 0.0  8.57 - 19.  ND - 0.0  2.49 - 19.  ND - 59.1  ND - 3.62  7.30 - 7.41  1.12 - 3.77  ND - 57.9  ND - 0.0  0.72 - 0.91  ND - 0.0  322 - 3491  ND - 0.0  19.3 - 25.  87.0 - 115.
Total Trihalomethanes  Haloacetic Acids  HAA5  Aluminum Antimony Arsenic Barium Beryllium Bismuth Boron Cadmium Calcium Chromium Cobalt Copper Iron Lead Lithium Magnesium Manganese Molybdenum Nickel Potassium Selenium Selenium Silicon Silver Sodium Strontium Sulphur	ug/L as AI ug/L as Sb ug/L as As ug/L as Ba ug/L as Ba ug/L as Be ug/L as Be ug/L as Cd mg/L as Cd mg/L as Co ug/L as Mo ug/L as Mo ug/L as Mo ug/L as Ni mg/L as Se ug/L as Se ug/L as Si ug/L as Si ug/L as Si ug/L as Na	14.85 ND 0.28 11.1 ND ND ND 12.4 ND ND 3.89 35.1 ND 8.1 2.73 2.45 ND ND ND 1375 ND ND ND 1375 ND 1375 ND	Not teste  8 8 8 8 8 8 8 8 8 8 8 8 8 8 8 8 8 8	Metals  6.2  ND  0.2  6.7  ND  ND  ND  ND  ND  ND  ND  ND  ND  N	41.2 0.0 0.5 12.1 0.0 0.0 53.0 0.0 53.0 0.0 5.7 237.0 0.4 8.1 3.5 14.2 0.0 0.0 0.0 5.7 237.0 0.0 0.0 0.0 0.0 0.0 0.0 0.0	2900 MAC / 100 OG 6 MAC 10 MAC 100 MAC 100 MAC 5000 MAC 5 MAC No Guideline Required 500 MAC 2000 MAC / ≤ 1000 AO ≤ 300 AO 5 MAC No Guideline Required 120 MAC / ≤ 20 AO  50 MAC	15.75 ND 0.29 11.8 ND ND ND ND ND ND ND ND 13.1 ND ND S6.69 58.85 0.35 2.70 3.15 ND	26 26 26 26 26 26 26 26 26 26 26 26 26 2	9.21 - 37.  4.50 - 58.1  ND - 0.0  0.20 - 0.5  7.50 - 14.1  ND - 0.0  ND - 51.0  ND - 0.0  8.57 - 19.  ND - 0.0  2.49 - 19.1  ND - 3.62  7.30 - 7.41  1.12 - 3.71  ND - 57.9  ND - 0.0  322 - 349(  ND - 0.0  19.3 - 25.  87.0 - 115.  3.80 - 5.9(
Total Trihalomethanes  Haloacetic Acids HAA5  Aluminum Antimony Arsenic Barium Beryllium Bismuth Boron Cadmium Calcium Chromium Cobalt Copper Iron Lead Lithium Magnesium Manganese Molybdenum Nickel Potassium Selenium Silicon Silver Sodium Strontium Sulphur Tin	ug/L as AI ug/L as Sb ug/L as As ug/L as Ba ug/L as Ba ug/L as Ba ug/L as Bi ug/L as Cd mg/L as Cd mg/L as Ca ug/L as Co ug/L as Ni ug/L as Mo ug/L as Mo ug/L as Ni mg/L as Ni mg/L as Si ug/L as Si	14.85 ND 0.28 11.1 ND ND ND 12.4 ND 3.89 35.1 ND 8.1 2.73 2.45 ND ND ND 12.73 2.45 ND ND ND ND 8.1 2.73 2.45 ND ND ND ND ND ND ND ND ND ND	Not teste  8 8 8 8 8 8 8 8 8 8 8 8 8 8 8 8 8 8	Metals  6.2  ND  0.2  6.7  ND  ND  ND  ND  ND  ND  ND  ND  ND  N	41.2 0.0 0.5 12.1 0.0 0.0 53.0 0.0 16.8 0.0 0.0 5.7 237.0 0.4 8.1 3.5 14.2 0.0 0.0 0.0 0.0 5.7 0.0 0.0 5.0 0.0 0.0 5.0 0.0 0.0	2900 MAC / 100 OG 6 MAC 10 MAC 100 MAC 100 MAC 5000 MAC 5 MAC No Guideline Required 500 MAC 2000 MAC / ≤ 1000 AO ≤ 300 AO 5 MAC No Guideline Required 120 MAC / ≤ 20 AO  50 MAC	15.75 ND 0.29 11.8 ND ND ND ND 13.1 ND ND 13.1 ND ND 58.85 0.35 7.35 2.70 3.15 ND ND ND ND ND 1735 ND ND 0.80 1735 ND 1735 ND ND ND ND 1735 ND ND ND ND ND 1735 ND ND N	26 26 26 26 26 26 26 26 26 26 26 26 26 2	9.21 - 37.1  4.50 - 58.8  ND - 0.0  0.20 - 0.5  7.50 - 14.6  ND - 0.0  ND - 51.0  ND - 51.0  ND - 0.0  2.49 - 19.6  ND - 3.62  7.30 - 7.30 - 7.30  ND - 59.0  ND - 0.0  322 - 3490  ND - 0.0  19.3 - 25.6  87.0 - 115  3.80 - 5.99  ND - 0.0
Total Trihalomethanes  Haloacetic Acids HAA5  Aluminum Antimony Arsenic Barium Beryllium Bismuth Boron Cadmium Calcium Chromium Cobalt Copper Iron Lead Lithium Magnesium Manganese Molybdenum Nickel Potassium Selenium Silicon Silver Sodium Strontium Sulphur Tin Titanium	ug/L as AI ug/L as Sb ug/L as Sb ug/L as Sb ug/L as Ba ug/L as Ba ug/L as Bi ug/L as Bi ug/L as Cd mg/L as Cd mg/L as Co ug/L as No ug/L as Mo ug/L as Mo ug/L as Mo ug/L as Mo ug/L as Ni mg/L as Ni mg/L as Sc ug/L as Sc	14.85 ND 0.28 11.1 ND ND ND 12.4 ND ND 3.89 35.1 ND 8.1 2.73 2.45 ND ND 0.76 ND ND 2.45 ND ND ND ND ND ND ND ND ND ND ND ND ND	Not tested  8 8 8 8 8 8 8 8 8 8 8 8 8 8 8 8 8 8	Metals  6.2  ND  0.2  6.7  ND  ND  ND  ND  ND  ND  ND  ND  ND  N	41.2 0.0 0.5 12.1 0.0 0.0 53.0 0.0 16.8 0.0 0.0 5.7 237.0 0.4 8.1 3.5 14.2 0.0 0.0 0.0 0.0 5.3 0.0 0.0 5.3 0.0 0.0 5.3 0.0 0.0 5.3 0.0 0.0 5.3 0.0 0.0 5.3 0.0 0.0 0.0 5.3 0.0 0.0 0.0 0.0 0.0 0.0 0.0 0	2900 MAC / 100 OG 6 MAC 10 MAC 100 MAC 100 MAC 5000 MAC 5 MAC No Guideline Required 500 MAC 2000 MAC / ≤ 1000 AO ≤ 300 AO 5 MAC No Guideline Required 120 MAC / ≤ 20 AO  50 MAC	15.75 ND 0.29 11.8 ND ND ND ND 13.1 ND ND 56.95 58.85 7.35 2.70 3.15 ND ND ND ND ND 1735 ND ND 1735 ND ND 1735 ND ND ND 1735 ND ND N	26 26 26 26 26 26 26 26 26 26 26 26 26 2	9.21 - 37.  4.50 - 58.  ND - 0.0  0.20 - 0.5  7.50 - 14.  ND - 0.0  ND - 51.0  ND - 51.0  ND - 0.0  8.57 - 19.  ND - 3.62  7.30 - 7.4  1.12 - 3.7  ND - 59.0  ND - 0.0  322 - 349  ND - 0.0  322 - 349  ND - 0.0  325 - 349  ND - 0.0  ND - 0.0
Total Trihalomethanes  Haloacetic Acids HAA5  Aluminum Antimony Arsenic Barium Beryllium Bismuth Boron Cadmium Calcium Chromium Cobalt Copper Iron Lead Lithium Magnesium Manganese Molybdenum Nickel Potassium Selenium Silicon Silver Sodium Strontium Sulphur Tin Titanium Thallium	ug/L as AI ug/L as Sb ug/L as Sb ug/L as Ba ug/L as Ba ug/L as Ba ug/L as Bi ug/L as Cd mg/L as Cd mg/L as Co ug/L as Sc ug/L as Sc ug/L as Mo ug/L as Mo ug/L as Mi mg/L as Mi mg/L as Si ug/L as Se ug/L as Si ug/L as Sr mg/L as Sr mg/L as Si ug/L as Sr mg/L as Si ug/L as Si ug/L as Sr	14.85 ND 0.28 11.1 ND ND ND 12.4 ND ND 3.89 35.1 ND 8.1 2.73 2.45 ND ND 0.76 ND 2.5 98.55 4.55 ND ND	Not tested  8 8 8 8 8 8 8 8 8 8 8 8 8 8 8 8 8 8	Metals  6.2  ND  0.2  6.7  ND  ND  ND  ND  ND  ND  ND  ND  ND  N	41.2 0.0 0.5 12.1 0.0 0.0 53.0 0.0 16.8 0.0 0.0 5.7 237.0 0.0 0.4 8.1 3.5 14.2 0.0 0.0 0.0 0.0 5.7 237.0 0.0 0.0 0.0 0.0 0.0 0.0 0.0	2900 MAC / 100 OG 6 MAC 10 MAC 100 MAC 5000 MAC 5 MAC No Guideline Required 50 MAC 2000 MAC / ≤ 1000 AO ≤ 300 AO 5 MAC No Guideline Required 120 MAC / ≤ 20 AO  50 MAC	15.75 ND 0.29 11.8 ND ND ND 13.1 ND 13.1 ND 5.69 58.85 7.35 2.70 3.15 ND 0.80 ND 1735 ND 0.80 ND	26 26 26 26 26 26 26 26 26 26 26 26 26 2	9.21 - 37.  4.50 - 58.  ND - 0.0  0.20 - 0.5  7.50 - 14.  ND - 0.0  ND - 51.0  ND - 0.0  8.57 - 19.  ND - 0.0  2.49 - 19.  ND - 59.  ND - 59.  ND - 5.0  0.72 - 0.9  ND - 0.0  322 - 349  ND - 0.0  322 - 349  ND - 0.0  19.3 - 25.  87.0 - 115.  3.80 - 5.91  ND - 0.0  ND - 0.0
Total Trihalomethanes  Haloacetic Acids HAA5  Aluminum Antimony Arsenic Barium Beryllium Bismuth Boron Cadmium Calcium Chromium Cobalt Copper Iron Lead Lithium Magnesium Manganese Molybdenum Nickel Potassium Selenium Silicon Silver Sodium Strontium Sulphur Tin Titanium Thallium Uranium	ug/L as AI ug/L as Sb ug/L as Sb ug/L as Ba ug/L as Ba ug/L as Be ug/L as Be ug/L as Cd mg/L as Cd mg/L as Cd mg/L as Co ug/L as Fe ug/L as Pb ug/L as Mo ug/L as Mo ug/L as Mo ug/L as Na ug/L as Se ug/L as Si ug/L as Sa ug/L as Si ug/L as Sa ug/L as Si ug/L as Sn ug/L as Sn ug/L as Ti ug/L as Ti	14.85 ND 0.28 11.1 ND ND ND 12.4 ND ND 3.89 35.1 ND 3.89 35.1 ND 12.73 2.45 ND ND ND 1375 ND ND ND ND	Not teste  8 8 8 8 8 8 8 8 8 8 8 8 8 8 8 8 8 8	Metals  6.2  ND  0.2  6.7  ND  ND  ND  ND  ND  ND  ND  ND  ND  N	41.2 0.0 0.5 12.1 0.0 0.0 53.0 0.0 53.0 0.0 5.7 237.0 0.4 8.1 3.5 14.2 0.0 0.0 0.85 0.0 0.0 0.4 8.1 3.5 14.2 0.0 0.0 0.0 0.0 0.0 0.0 0.0 0	2900 MAC / 100 OG 6 MAC 10 MAC 100 MAC 100 MAC 5000 MAC 5 MAC No Guideline Required 500 MAC 2000 MAC / ≤ 1000 AO ≤ 300 AO 5 MAC No Guideline Required 120 MAC / ≤ 20 AO  50 MAC	15.75 ND 0.29 11.8 ND ND ND 13.1 ND 5.69 58.85 0.35 2.70 3.15 ND ND ND 1735 ND 0.80 ND 1735 ND 1735 ND 0.80 ND	26 26 26 26 26 26 26 26 26 26 26 26 26 2	9.21 - 37.  4.50 - 58.1  ND - 0.0  0.20 - 0.5  7.50 - 14.1  ND - 0.0  ND - 51.0  ND - 0.0  8.57 - 19.  ND - 0.0  2.49 - 19.  ND - 59.1  ND - 3.62  7.30 - 7.41  1.12 - 3.71  ND - 57.9  ND - 0.0  ND - 0.0  322 - 3491  ND - 0.0  322 - 3491  ND - 0.0
Total Trihalomethanes  Haloacetic Acids HAA5  Aluminum Antimony Arsenic Barium Beryllium Bismuth Boron Cadmium Calcium Chromium Cobalt Copper Iron Lead Lithium Magnesium Manganese Molybdenum Nickel Potassium Selenium Silicon Silver Sodium Strontium Sulphur Tin Titanium Thallium	ug/L as AI ug/L as Sb ug/L as Sb ug/L as Ba ug/L as Ba ug/L as Ba ug/L as Bi ug/L as Cd mg/L as Cd mg/L as Co ug/L as Sc ug/L as Sc ug/L as Mo ug/L as Mo ug/L as Mi mg/L as Mi mg/L as Si ug/L as Se ug/L as Si ug/L as Sr mg/L as Sr mg/L as Si ug/L as Sr mg/L as Si ug/L as Si ug/L as Sr	14.85 ND 0.28 11.1 ND ND ND 12.4 ND ND 3.89 35.1 ND 8.1 2.73 2.45 ND ND 0.76 ND 2.5 98.55 4.55 ND ND	Not tested  8 8 8 8 8 8 8 8 8 8 8 8 8 8 8 8 8 8	Metals  6.2  ND  0.2  6.7  ND  ND  ND  ND  ND  ND  ND  ND  ND  N	41.2 0.0 0.5 12.1 0.0 0.0 53.0 0.0 16.8 0.0 0.0 5.7 237.0 0.0 0.4 8.1 3.5 14.2 0.0 0.0 0.0 0.0 5.7 237.0 0.0 0.0 0.0 0.0 0.0 0.0 0.0	2900 MAC / 100 OG 6 MAC 10 MAC 100 MAC 5000 MAC 5 MAC No Guideline Required 50 MAC 2000 MAC / ≤ 1000 AO ≤ 300 AO 5 MAC No Guideline Required 120 MAC / ≤ 20 AO  50 MAC	15.75 ND 0.29 11.8 ND ND ND 13.1 ND 13.1 ND 5.69 58.85 7.35 2.70 3.15 ND 0.80 ND 1735 ND 0.80 ND	26 26 26 26 26 26 26 26 26 26 26 26 26 2	9.21 - 37.  4.50 - 58.  ND - 0.0  0.20 - 0.5  7.50 - 14.  ND - 0.0  ND - 51.0  ND - 0.0  8.57 - 19.  ND - 0.0  2.49 - 19.  ND - 59.  ND - 59.  ND - 5.0  0.72 - 0.9  ND - 0.0  322 - 349  ND - 0.0  322 - 349  ND - 0.0  19.3 - 25.  87.0 - 115.  3.80 - 5.91  ND - 0.0  ND - 0.0

#### HIGHLAND / FERNWOOD WATER Statement of Operations (Unaudited) For the Year Ended December 31, 2020

	2020	2019
Revenue		
Transfers from government	56,822	55,000
User Charges	283,083	275,469
Sale - Water	55,805	39,495
Other revenue from own sources:		
Insurance claim reimbursement	4,250	-
Interest earnings	-	62
Transfer from Operating Reserve Fund	34,262	31,612
Other revenue	1,492	1,154
Total Revenue	435,715	402,791
Expenses	40,000	45.050
General government services	16,822	15,659
Contract for Services CRD Labour and Operating costs	21,102 273,289	11,474 234,570
Debt Servicing Costs	41,351	41,364
Other expenses	117,480	80,724
Total Expenses	470,043	383,791
Net revenue (expenses)	(34,328)	19,000
Transfers to own funds:		
Capital Reserve Fund	47,210	-
Operating Reserve Fund	19,380	19,000
Annual surplus/(deficit)	(100,918)	-
Accumulated surplus/(deficit), beginning of year	-	-
Accumulated surplus/(deficit), end of year	\$ (100,918)	-

#### HIGHLAND / FERNWOOD WATER Statement of Reserve Balances (Unaudited) For the Year Ended December 31, 2020

	Capital Reserve		
	2020	2019	
Beginning Balance	55,892	103,201	
Transfer from Operating Budget	47,210	-	
Transfers from Completed Capital Projects Transfer to Capital Project	(80,000)	(53,024)	
Interest Income	2,643	5,715	
Ending Balance	25,744	55,892	

	Operating Reserve	
	2020	2019
Beginning Balance	17,345	28,840
Transfer from Operating Budget	19,380	19,000
Transfer to Operating Budget	(34,262)	(31,612)
Interest Income	356	1,116
Ending Balance	2,818	17,345

#### HIGHLAND WATER Statement of Operations (Unaudited) For the Year Ended December 31, 2020

	2020	2019
Revenue		
Transfers from government	30,514	36,840
Other revenue from own sources:		
Interest earnings	34	94
Other revenue	108	119
Total Revenue	30,656	37,053
Expenses		
General government services	876	1,456
Debt Servicing Costs	30,866	34,560
Total Expenses	31,742	36,016
Net revenue (expenses)	(1,086)	1,037
Annual surplus/(deficit)	(1,086)	1,037
Accumulated surplus/(deficit), beginning of year	1,120	83
Accumulated surplus/(deficit), end of year	\$ 33	1,120

# FERNWOOD WATER Statement of Operations (Unaudited) For the Year Ended December 31, 2020

	2020	2019
Revenue		
Transfers from government	16,138	18,980
Other revenue from own sources:		
Interest earnings	25	43
Other revenue	53	58
Total Revenue	16,216	19,081
Expenses	224	4.070
General government services	821	1,373
CRD Labour and Operating costs	-	
Debt Servicing Costs	14,646	17,300
Total Expenses	15,467	18,673
Net revenue (expenses)	749	408
Annual surplus/(deficit)	749	408
Accumulated surplus/(deficit), beginning of year	451	43
Accumulated surplus/(deficit), end of year	\$ 1,200	451